

2012

Model railroading has the power to transport us to unlimited worlds of imagination. Now you can run away to the circus with Bachmann's new licensed *Ringling Bros. and Barnum & Bailey™ Circus* train sets in both HO and Large Scale. These ready-to-run sets bring the spectacle of *The Greatest Show On Earth®* to your railroad. Or you can take a trip through American history with the HO *Liberty Bell Special, Cargo King*, and *Iron King* and N scale *Durango & Silverton* train sets. There's also family fun on board with our great selection of HO and Large Scale *Thomas & Friends™* locomotives, train sets, and accessories. BIG news for Thomas fans in 2012 are the Large Scale *Thomas' Christmas Delivery* train set, Emily locomotive with moving eyes, and additional rolling stock.

For prototypical sound right out of the box at a price that fits your budget, look for our new HO locomotives with DCC Sound Value on Board^{IM}. The DCC sound-equipped *Alco 2-6-0 Steam Locomotive* includes our Sound Value SoundTraxx^{IM} sound package with authentic prototypical chuff, short and long whistles, bell, air pump, steam release, and blower. There are also three DCC sound-equipped diesels—the *Alco S4*, *FA2*, and *FB2*—that include our Sound Value diesel sound package with prototypical engine exhaust, air horn, short horn, and bell. We also offer these new Alco steamers and diesels in DCC-ready versions.

The Alco RS-3 is now available in an N scale DCC-equipped model. Our N scale stock keeps rising with the new ACF 50'6" Outside Braced Sliding Door Box Car, Northeast Steel Caboose, AAR 40' Steel Box Car, and ACF 36'6" 10,000-Gallon Single-Dome Tank Car, all with magnetically operated E-Z Mate® Mark II couplers.

The biggest car on the rails, the 380-Ton Schnabel Transformer Car, has arrived in our HO scale Spectrum® line. Also new in Spectrum® are two sound-ready DCC-equipped locomotives: the HO B&O EM-1 2-8-8-4 and the On30 14-Ton Two-Truck Stearns-Heisler. You can easily add 16-bit Tsunami® SoundTraxx® sound to these engines with the purchase of the companion Plug-and-Plug EM-1 Sound Module and Plug-and-Plug Stearns-Heisler Sound Module. Some of the highlights in our Spectrum® N scale line are the DCC-equipped EMC Gas Electric Doodlebug with Trailer Coach and the USRA Light 2-10-2.

Williams by Bachmann is delighted to introduce its first brand-new steam locomotive in O Gauge, the *Baldwin 4-6-0*, offered for separate sale and also included in three new ready-to-run train sets: *The Greyhound, Lake Shore Limited*, and *Christmas Special*. See the attached Williams by Bachmann catalog for more exciting new O Gauge products.

We invite you to enter the pages of this catalog to begin your model railroading adventure. Now that's the way to run a railroad!®

Bachmann, Bachmann Industries, Bach Man, Bachmann E-Z Track System, Bachmann Quality Since 1833, DCC Sound On Board, E-Z, E-Z Command, E-Z Lube, E-Z Mate, E-Z Riders, E-Z Track, Golden Memories, Golden Spike, Luxury Lines, Now That's The Way To Run A Railroad, Plasticville, Plasticville U.S.A., SceneScapes, Silver Series, Spectrum, Spektrum, True Blast II, The Night Before Christmas, White Christmas, Williams, and Williams by Bachmann are all registered trademarks of Bachmann Industries, Inc.

Bachmann Industries, Inc. is an official licensee of CSX Corporation and is authorized to use trademarks owned and/or registered by CSX Corporation. Products bearing Union Pacific, Chicago & Northwestern, Denver & Rio Grande Western, Missouri Pacific, Pacific Fruit Express, Rio Grande, Southern Pacific, and Western Pacific are used under trademark license from Union Pacific Railroad Company.

Table of Contents

HO Scale

Thomas & Friends™	2
Train Sets	
Specialty Train Sets	
Locomotives	
Other Motive Power	74
Rolling Stock	77
E-Z Mate® Couplers	9/
Accessories	102
E-Z Track® and Accessories	104
N Scale	
Train Sets	11/
Motive Power	
Rolling Stock	128
Plasticville® U.S.A. Buildings and Accessories	138
E-Z Track® and Accessories	141
O Scale	
Plasticville® U.S.A. Built-Ups, Building Kits, and Accessories	146
Large Scale Big Haulers®	
Thomas & Friends™	154
Train Sets	
Motive Power	
Rolling Stock	175
Track, Accessories and Figures	162
SceneScapes™ SceneScapes SceneScape ScineScape ScineScap	
False-Front Resin Buildings	185
Miniature Figures and Grass Mats Trees	
Landscaping	
Power Packs and Lubricants	
	10/
Power Packs and E-Z Lube® Lubricants	194
Constructe Products	
Spectrum® Products	
HO Scale	
Train Sets	196
Amtrak <i>Acela</i> ® Models	198
Motive Power	
Cityscenes [™] Building Kits	
N Scale	
Motive Power and Tenders	220
	220
	222
Train Sets	236
Rolling Stock	
Accessories	261
Large Scale	
Motive Power	262
Rolling Stock	
Accessories	




Knapford Station

Item No. 45239 • Suggested price: \$130.00

© 2012 Gullane (Thomas) Limited.

Includes three platforms; two or more kits can be combined to create larger station configurations.

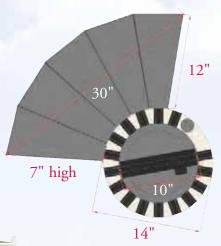


Tidmouth Sheds with Manually Operated Turntable

Item No. 45236 • Suggested price: \$200.00

Now you can give your *Thomas & Friends™* HO scale locomotives a place of their own after a full day's work on the Island of Sodor. Five bays and a manually operated turntable keep engines ready for new and exciting adventures! Tidmouth Sheds can be expanded to include up to twelve stalls by using the Tidmouth Sheds Expansion Pack (Item No. 45238).








TIDMOUTH SHEDS EXPANSION PACK

Item No. 45238 • Suggested price: \$43.00

Use this expansion pack to add an engine shed to Tidmouth Sheds (Item No. 45236).

















Thomas' Eyes Move Side to Side

Deluxe Thomas & Friends™ Special

an E-Z Track® set

Item No. 00644 • Suggested price: \$180.00

Thomas the Tank Engine™ and his coaches Annie and Clarabel have started on a magical journey across the Island of Sodor. Back at the station, Sir Topham Hatt sends Harold the Helicopter and Bertie the Bus to keep an eye on Thomas to make sure he arrives on time. With our *Deluxe Thomas & Friends™ Special* set, you can relive the stories seen in the *Thomas & Friends™* books, television shows, videos and feature films, or create your own railway adventures.

- Thomas the Tank EngineTM with moving eyes
- Annie coach with international-style hook and loop couplers
- Clarabel coach with international-style hook and loop couplers
- Bertie the Bus
- Harold the Helicopter
- Sir Topham Hatt figure
- 56" x 38" oval of snap-fit *E-Z Track*® with 12 pieces of curved track, 3 pieces of straight track, and 1 straight plug-in terminal rerailer
- power pack and speed controller
- illustrated instruction manual



Thomas with Annie & Clarabel

an E-Z Track® set

Item No. 00642 • Suggested price: \$135.00

Thomas and his loyal coaches Annie and Clarabel are carrying a number of very important passengers, and you're invited to join in their adventures! This HO scale electric train set is the perfect way to begin your *Thomas & Friends*TM collection.

This ready-to-run train set includes:

- Thomas the Tank Engine[™] with moving eyes
- Annie coach with international-style hook and loop couplers
- Clarabel coach with international-style hook and loop couplers
- 36" circle of snap-fit E-Z Track® with 11 pieces of curved track and 1 curved plug-in terminal rerailer
- power pack and speed controller
- · illustrated instruction manual







Emily's Passenger Set

an E-Z Track® set

Item No. 00684 • Suggested price: \$185.00

Emily is a beautiful engine with shiny paintwork and gleaming brass fittings. After bravely rescuing two of her railway friends, Sir Topham Hatt rewarded Emily with a brand new pair of coaches. Now you can ride along with Emily as she proudly displays her splendid passenger cars to all of Sodor.


- Emily locomotive with moving eyes
- Emily's Coach with international-style hook and loop couplers
- Emily's Brake Coach with international-style hook and loop couplers
- 47" x 38" oval of snap-fit E-Z Track® with 12 pieces of curved track, 1 piece of straight track, and 1 straight plug-in terminal rerailer
- power pack and speed controller
- illustrated instruction manual











Thomas' Fun with Freight Set

an E-Z Track® set

Item No. 00683 • Suggested price: \$205.00

Thomas always has an important job to do and his railway friends are there to help. You can join Thomas, S.C. Ruffey, and the Conductor as they pick up and deliver their cargo.



This ready-to-run train set includes:

- Thomas the Tank Engine[™] with moving eyes
- S.C. Ruffey with international-style hook and loop couplers
- Open Wagon with international-style hook and loop couplers
- Cream Tanker with international-style hook and loop couplers
- Cattle Wagon with international-style hook and loop couplers
- Conductor figure
- 56" x 38" oval of snap-fit *E-Z Track*® with 12 pieces of curved track, 3 pieces of straight track, and 1 straight plug-in terminal rerailer
- power pack and speed controller
- illustrated instruction manual



Thomas' Eyes Move Side to Side



CONDUCTOR





Thomas' Holiday Special

an E-Z Track® set

Item No. 00682 • Suggested price: \$175.00

Thomas is hauling the Sodor holiday tree and won't let a little snow stand in his way. Wearing a familiar hat and armed with his trusty plow, this Really Useful Engine and his festive freight cars deliver winter fun to one and all.

- Thomas the Tank Engine[™] with plow, holiday hat, and moving eyes
- Open Wagon with tree and internationalstyle hook and loop couplers
- candy cane Tank Car with international-style hook and loop couplers
- decorated Coach with international-style hook and loop couplers
- 56" x 38" oval of snap-fit *E-Z Track*® with 12 pieces of curved track, 3 pieces of straight track, and 1 straight plug-in terminal rerailer
- power pack and speed controller
- illustrated instruction manual





Thomas' Eyes Move Side to Side



Speed Controller with Plug-In Wiring





Salty's Dockside Delivery

an E-Z Track® set

Item No. 00696 • Suggested price: \$185.00

Salty, the Dockside Diesel, is busy moving goods at Brendam Docks. Join Salty as he transports cargo to and fro down by the seaside!

- Salty with moving eyes
- 6 Ton Wagon with international-style hook and loop couplers
- Raspberry Syrup Tanker with international-style hook and loop couplers
- Salt Wagon with international-style hook and loop couplers
- Custom Conductor figure
- 47" x 38" oval of snap-fit *E-Z Track*® with 12 pieces of curved track, 1 piece of straight track, and 1 straight plug-in terminal rerailer
- power pack and speed controller
- illustrated instruction manual



CUSTOM CONDUCTOR





Salty's Eyes Move Side to Side



Speed Controller with Plug-In Wiring







You can build your Thomas & Friends™ collection one friend at a time with these separate-sale accessories.

HO SCALE THOMAS & FRIENDS™ SEPARATE-SALE



THOMAS the TANK ENGINE

(with moving eyes)

Item No. 58741 • Suggested price: \$56.00 Performs best on 15" radius curves or greater.



PERCY the SMALL ENGINE

(with moving eyes)

Item No. 58742 • Suggested price: \$56.00 Performs best on 15" radius curves or greater.



JAMES the RED ENGINE

(with moving eyes)

Item No. 58743 • Suggested price: \$70.00 Performs best on 18" radius curves or greater.



GORDON the EXPRESS ENGINE

(with moving eyes)

Item No. 58744 • Suggested price: \$95.00 Performs best on 18" radius curves or greater.



HENRY the GREEN ENGINE

(with moving eyes)

Item No. 58745 • Suggested price: \$95.00 Performs best on 18" radius curves or greater.



EDWARD

(with moving eyes)

Item No. 58746 • Suggested price: \$95.00 Performs best on 18" radius curves or greater.



TOBY the TRAM ENGINE

(with moving eyes)

Item No. 58747 • Suggested price: \$60.00 Performs best on 15" radius curves or greater.



EMILY

(with moving eyes)

Item No. 58748 • Suggested price: \$86.00 Performs best on 18" radius curves or greater.



SPENCER

(with moving eyes)

Item No. 58749 • Suggested price: \$110.00 Performs best on 18" radius curves or greater.



MAVIS (with moving eyes)

Item No. 58801 • Suggested price: \$60.00

Performs best on 15" radius curves or greater.



SALTY (with moving eyes) Item No. 58804 • Suggested price: \$72.00 Performs best on 15" radius curves or greater.



(with moving eyes) Item No. 58806 • Suggested price: \$72.00 Performs best on 15" radius curves or greater.



DIESEL (with moving eyes) Item No. 58802 • Suggested price: \$85.00 Performs best on 15" radius curves or greater.



BILL (with moving eyes) Item No. 58805 • Suggested price: \$72.00 Performs best on 15" radius curves or greater.



(with moving eyes)
Item No. 58807 • Suggested price: \$85.00 Performs best on 18" radius curves or greater.



(with moving eyes) Item No. 58808 • Suggested price: \$85.00 Performs best on 18" radius curves or greater.



MAIL CAR Item No. 76040 • Suggested price: \$23.50



(with moving eyes; not shown) Item No. 58810 • price to be announced



SPENCER'S SPECIAL COACH Item No. 76041 • Suggested price: \$48.00



EMILY'S COACH Item No. 76042 • Suggested price: \$19.50



EMILY'S BRAKE COACH Item No. 76043 • Suggested price: \$19.50



ANNIE COACH Item No. 76044 • Suggested price: \$19.50



CLARABEL COACHItem No. 76045 • Suggested price: \$19.50



GORDON'S EXPRESS BRAKE COACH Item No. 76048 • Suggested price: \$48.00



GORDON'S COMPOSITE COACH Item No. 76049 • Suggested price: \$48.00



ICE CREAM WAGON
(not shown)
Item No. 77021 • Suggested price: \$25.00



TROUBLESOME TRUCK #3 Item No. 77025 • Suggested price: \$18.00



VENTILATED VANItem No. 77026 • Suggested price: \$23.50



FLAT CAR with PAINT DRUMS
Item No. 77027 • Suggested price: \$27.00



HENRIETTA
Item No. 77028 • Suggested price: \$23.50



COAL WAGON with LOADItem No. 77029 • Suggested price: \$26.00



CREAM TANKERItem No. 77032 • Suggested price: \$26.00



RASPBERRY SYRUP TANKER Item No. 77033 • Suggested price: \$26.00



SALT WAGON Item No. 77034 • Suggested price: \$26.00



OPEN WAGON - REDItem No. 77037 • Suggested price: \$23.50



OIL TANKItem No. 77038 • Suggested price: \$25.00



SODOR FUEL TANK Item No. 77039 • Suggested price: \$25.00



S. C. RUFFEY
Item No. 77041 • Suggested price: \$23.50



OPEN WAGON - BLUEItem No. 77042 • Suggested price: \$23.50



CARGO CARItem No. 77043 • Suggested price: \$23.50



BRAKE VAN
Item No. 77045 • Suggested price: \$23.50



TROUBLESOME TRUCK #1Item No. 77046 • Suggested price: \$18.00



TROUBLESOME TRUCK #2 Item No. 77047 • Suggested price: \$18.00



TIDMOUTH MILK TANKItem No. 77048 • Suggested price: \$25.00



HAROLD the HELICOPTER Item No. 42441 Suggested price: \$19.50



BERTIE the BUS Item No. 42442 Suggested price: \$19.50



SIR TOPHAM HATT Item No. 42443 Suggested price: \$10.50



CRANKY the CRANE (with working crane action) Item No. 42444 Suggested price: \$40.00



CONDUCTOR Item No. 42445 Suggested price: \$12.50



TERENCE the TRACTOR Item No. 42447 Suggested price: \$25.50



FARMER McCOLL Item No. 42448 Suggested price: \$12.50

THOMAS & FRIENDS™ SODOR SCENERY



SWITCH TOWERItem No. 45237 • Suggested price: \$36.00



LIGHTHOUSE with BLINKING LED LIGHT (connects to AC power pack terminals) Item No. 45240 • Suggested price: \$72.00



OPERATING WINDMILL (connects to AC power pack terminals)
Item No. 45241 • Suggested price: \$94.00

HOOK-AND-LOOP COUPLERS (3 pairs per pack)

Item No. 78979 • Suggested price: \$10.00

These couplers are compatible with many of our *Thomas & Friends*TM products and many European prototype models.







Ringmaster



an E-Z Track® set with E-Z Mate® couplers

Item No. 00714 • Suggested price: \$225.00

Audience and performers, musicians and animals, all listen to the command of his voice. It's the Ringmaster who directs the action in the circus ring. Our *Ringmaster* ready-to-run train set will command your attention and let you know the *Ringling Bros. and Barnum & Bailey® Circus* is coming to town!





This ready-to-run train set includes:

- Ringling Bros. and Barnum & Bailey™ 0-6-0 locomotive and tender with operating headlight
- performers' car
- water tank car
- horse stock car
- bobber caboose

- 47" x 38" oval of snap-fit *E-Z Track*® including 12 pieces of curved track, 1 piece of straight track, and 1 plug-in terminal rerailer
- power pack and speed controller
- illustrated instruction manual

Durango & Silverton

an E-Z Track® set with E-Z Mate® couplers

Item No. 00710 • Suggested price: \$245.00

Built originally as a mining line, the scenic value of the *Durango & Silverton* was quickly recognized in passenger service. After surviving natural disasters, wars, and financial instability, a determined staff (and starring roles in several Hollywood movies) promoted the tourism that ensures the line's survival to this day. Now recognized as a National Historic Landmark and a National Historic Civil Engineering Landmark, the *Durango & Silverton* continues to provide year-round tourist service. Our *Durango & Silverton* passenger set comes complete with:



- DCC-ready 2-8-0 locomotive and tender with operating headlight
- open excursion car
- old-time combine
- old-time coach
- 47" x 38" oval of snap-fit E-Z Track® including 12 pieces of curved track, 1 piece of straight track, and 1 plug-in terminal rerailer
- power pack and speed controller
- illustrated instruction manual









© Feld Entertainment. RINGLING BROS. AND BARNUM & BAILEY and THE GREATEST SHOW ON EARTH are trademarks of and are used under license from Ringling Bros.-Barnum & Bailey Combined Shows, Inc. All rights reserved. www.Ringling.com









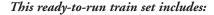
Liberty Bell Special

an E-Z Track® set with E-Z Mate® couplers

Item No. 00711 • Suggested price: \$225.00



This Liberty Bell Special train set celebrates our cherished Liberty Bell's historic train travels. The Bell's first rail trip in 1885 was to New Orleans for the World's Industrial Cotton Exposition while one of its last trips was to the 1915 Panama-Pacific Exposition in San Francisco. Specially modified Pennsylvania Railroad flatcars were used to carry the 2,080-pound Bell in its wide-ranging travels. The visits to nearly 400 cities and towns over a 32-year span drew huge cheering crowds and special celebrations that often included music, parades, and military salutes. We are proud to present the Liberty Bell Special, and through railroading, let you share in the Bell's rich history.



- 2-6-0 steam locomotive and tender with operating headlight
- 1860-1880 combine "Philadelphia"
- 1860-1880 coach "Boston"

- flat car with Liberty Bell and flags
- 47" x 38" oval of snap-fit E-Z Track® including
 12 pieces of curved track, 1 piece of straight track,
 and 1 plug-in terminal rerailer
- power pack and speed controller
- illustrated instruction manual



Chattanooga

an E-Z Track[®] set with E-Z Mate[®] couplers

Item No. 00626 • Suggested price: \$190.00

Capturing all the energy and excitement of train travel is the *Chattanooga*. Named for the famous Nashville, Chattanooga & St. Louis Railroad, this 155-piece set includes all the miniature people, buildings, and structures you'll need to recreate the romance of the steam era.

- 0-6-0 steam locomotive and tender with operating smoke and headlight
- plug-door box car
- open quad hopper
- single-dome tank car



- off-center caboose
- body-mounted *E-Z Mate*® couplers
- 47" x 38" oval of snap-fit *E-Z Track*®, including 12 pieces of curved track, 1 piece of straight track, and 1 plug-in terminal rerailer
- suburban station

- signal bridge
- 48 railroad and street signs
- 36 telephone poles
- 48 assorted figures
- power pack and speed controller
- illustrated instruction manual

























Iron King NEW

an E-Z Track® set with E-Z Mate® couplers

Item No. 00693 • Suggested price: \$175.00

Day and night, the tireless iron horse gallops along the rails of the Great Plains. Our 155-piece *Iron King* set with puffing 2-6-0 locomotive lets you recreate a steam-era freight railroad in all its glory!

This ready-to-run train set includes:

- 2-6-0 steam locomotive and tender with operating smoke and headlight
- box car
- quad hopper
- single-dome tank car
- off-center caboose
- body-mounted *E-Z Mate*® couplers
- 47" x 38" oval of snap-fit *E-Z Track*®, including 12 pieces of curved track, 1 piece of straight track, and 1 plug-in terminal rerailer
- suburban station
- signal bridge
- 48 railroad and street signs
- 36 telephone poles
- 48 assorted figures
- power pack and speed controller
- illustrated instruction manual



Cargo King

an E-Z Track® set with E-Z Mate® couplers

Item No. 00680 • Suggested price: \$150.00

The powerful *Cargo King* crisscrosses the American heartland, hauling the vital freight that keeps our industries humming. Led by a commanding EMD GP40 diesel locomotive, this 155-piece set includes a station, bridge, and figures to let you rule the rails!



- EMD GP40 diesel locomotive with operating headlight
- flat car with container load
- gondola
- plug-door box car
- wide-vision caboose
- body-mounted *E-Z Mate*® couplers

- 47" x 38" oval of snap-fit *E-Z Track*®, including 12 pieces of curved track, 1 piece of straight track, and 1 plug-in terminal rerailer
- suburban station
- signal bridge
- 48 railroad and street signs
- 36 telephone poles
- 48 assorted figures
- power pack and speed controller
- illustrated instruction manual





















SCALE

Civil War-Union

an E-Z Track® set with E-Z Mate® couplers

Item No. 00708 • Suggested price: \$275.00

With the shots fired at Fort Sumter on April 12, 1861, the War Between the States officially began over 150 years ago. From the start of the Civil War, the Union recognized the advantages offered by railroads and was quick to employ the "iron horses" for the first time in a military campaign. With the formation of the United States Military Railroads (USMRR), the Federals gained the authority to take possession of whatever equipment was necessary to operate strategic rail lines in support of the Union Army. Backed by the government and managed by the leading railroad men of the time, a well-equipped USMRR train was commonly powered by a 4-4-0 locomotive pulling a box car, flat car, water tank car, and gondola. A trailing combine often served as a guard car to ward off Confederate attacks. Our Commemorative 150th Anniversary Edition Civil War -Union set marks this turning point in our nation's history and comes complete with:



- 4-4-0 American locomotive with operating headlight and tender
- USMRR water car
- USMRR box car
- USMRR gondola
- USMRR flat car
- USMRR combine
- 100-piece set of Civil War military figures (blue)
- 56" x 38" oval of E-Z Track® including 12 pieces of curved track, 3 pieces of straight track, and 1 plug-in terminal rerailer
- 3 cannons
- 4 horses
- power pack and speed controller
- illustrated instruction manual



Civil War-Confederate

an E-Z Track® set with E-Z Mate® couplers

Item No. 00709 • Suggested price: \$275.00

With the shots fired at Fort Sumter on April 12, 1861,

- the War Between the States officially began over 150 years ago. Railroading would play a key role in the Civil War, providing logistical support and carrying munitions, supplies, and troops to each side's respective armies in the field. Lacking the financial power and the more standardized rail system of their Northern counterparts, Southern-held railroads relied heavily on the ingenuity of their railroad men to support the troops. A typical Confederate consist featured an assortment of commandeered rolling stock bearing the names of a variety of Southern railroads, which is reflected in this model. Our Commemorative 150th Anniversary Edition Civil War - Confederate set marks this turning point in our nation's history and comes complete with:
- 4-4-0 American locomotive with operating headlight and tender
- water car (Manassas Gap)
- box car (Savannah, Albany & Gulf)
- gondola (Fredericksburg & Potomac)
- flat car (Mississippi Central & Louisiana)
- bobber caboose (Atlanta & West Point)
- 100-piece set of Civil War military figures (gray)
- 3 cannons





- 4 horses
- 56" x 38" oval of E-Z Track® including 12 pieces of curved track, 3 pieces of straight track, and 1 plug-in terminal
- power pack and speed controller
- illustrated instruction manual







This 130 piece set includes 100 Civil War military figures, 3 cannons, and 4 horses!











This 130 piece set includes 100 Civil War military figures, 3 cannons, and 4 horses!



Santa Special

an E-Z Track® set with E-Z Mate® couplers

Item No. 00707 • Suggested price: \$190.00

The Santa Special speeds from the North Pole to make a special delivery of colorfully wrapped presents to all good boys and girls. With a tanker full of Kris Kringle's hot chocolate and a stock car to transport his famous reindeer, this ready-to-run train set has everything needed to make sure Santa is ready for a very merry Christmas. The Santa Special comes complete with Bachmann's exclusive E-Z Track® snap-fit track and roadbed system, plus:



- USRA 0-6-0 steam locomotive and tender with operating headlight
- gondola with presents
- reindeer transport stock car
- hot chocolate tank car
- North Pole & Southern bobber caboose
- body-mounted *E-Z Mate*® couplers
- 47" x 38" oval of snap-fit E-Z Track® with 12 pieces curved track, 1 piece straight track, and 1 plug-in terminal rerailer
- power pack and speed controller
- illustrated instruction manual

















Overland Limited

an E-Z Track® set with E-Z Mate® couplers

Item No. 00614 • Suggested price: \$325.00

The biggest and the best for serious railroad enthusiasts. From a powerful 4-8-4 steam locomotive, to an impressive consist of nine cars, this set has it all! The *Overland Limited* comes complete with Bachmann's exclusive *E-Z Track*® snap-fit track and roadbed system, plus:

- Union Pacific® 4-8-4 steam locomotive and tender with operating smoke and headlight
- grain car
- three-dome tank car
- flat car with logs







- center-flow hopper
- open quad offset hopper
- two plug-door box cars
- wood stock car
- wide-vision caboose
- body-mounted *E-Z Mate*® couplers
- 72" x 45" oval of snap-fit *E-Z Track*® with 16 pieces of 22" radius curved track, 5 pieces of straight track, and 1 plug-in terminal rerailer
- power pack and speed controller
- illustrated instruction manual

McKinley Explorer

an E-Z Track® set with E-Z Mate® couplers

Item No. 00694 • Suggested price: \$225.00

Treating passengers to breathtaking views of the Alaskan wilderness in special vista-dome cars is the *McKinley Explorer*. This updated version of the *McKinley Explorer* features models of bi-level dome dining-lounge cars that have recently come into service on the *Explorer*. At 18 feet 2 inches tall and 89 feet long, these cars manufactured by the Colorado Railcar Company are the largest dome cars ever built.

This ready-to-run train set includes:

- EMD GP40 diesel locomotive with operating headlight
- three 89' Colorado Railcar full-dome passenger cars (the *Knik*, *Kenai*, and *Kobuk*, all named after Alaskan rivers)
- body-mounted *E-Z Mate*® couplers
- 63" x 45" oval of snap-fit *E-Z Track*® including 16 pieces of 22" radius curved track, 3 pieces of straight track, and 1 plug-in terminal rerailer
- power pack and speed controller
- illustrated instruction manual



Royal Gorge

an E-Z Track® set with E-Z Mate® couplers

Item No. 00689 • Suggested price: \$215.00

Colorado's oldest scenic line combines rich history, spectacular views, and stylish accommodations into a train that takes you on a 24-mile journey through the 1,000 foot deep Royal Gorge. Passengers travel alongside the Arkansas River on a ribbon of rail for an up-close nature show deep in the canyon, observing bald eagles, blue heron, bighorn sheep, mule deer, and flora native to the gorge.

- powered F7-A locomotive with operating headlight
- powered F7-B locomotive
- smooth-side coach
- full-dome passenger car
- body-mounted *E-Z Mate*® couplers
- 63" x 45" oval of snap-fit *E-Z Track*® including 16 pieces of 22" radius curved track, 3 pieces of straight track, and 1 plug-in terminal rerailer
- power pack and speed controller
- illustrated instruction manual















meilige



TORREST TO LINE OF



Empire Builder

an E-Z Track® set with E-Z Mate® couplers

Item No. 00667 • Suggested price: \$215.00

The Great Northern Railroad's flagship passenger train was named the *Empire Builder* in honor of the railroad's founder, James J. Hill. Hill became known as the Empire Builder after reorganizing several failing railroads into the Great Northern Railway and extending the line to the Pacific Northwest in the late 19th Century. After World War II, the Empire Builder was equipped with a full length "Great Dome" passenger car to optimize the views of the passing Cascade Mountains and the Rocky Mountain landscapes of Montana's Glacier National Park.

This ready-to-run train set includes:

- powered F7-A locomotive with operating headlight
- powered F7-B locomotive
- smooth-side coach
- full-dome passenger car
- body-mounted *E-Z Mate*® couplers
- 63" x 45" oval of snap-fit *E-Z Track*® including 16 pieces of 22" radius curved track, 3 pieces of straight track, and 1 plug-in terminal rerailer
- power pack and speed controller
- illustrated instruction manual



Thoroughbred

an E-Z Track® set with E-Z Mate® couplers

Item No. 00691 • Suggested price: \$115.00

Wheels rumble like the pounding of hooves as this iron horse rounds the bend. Hauling freight with the ease and grace of a champion, the *Thoroughbred* delivers fun and adventure to your stable of trains.

- F7 diesel locomotive with operating headlight
- open quad hopper
- gondola
- wide-vision caboose
- body-mounted *E-Z Mate*® couplers
- 47" x 38" oval of snap-fit *E-Z Track*® including 12 pieces of curved track, 1 piece of straight track, and 1 plug-in terminal rerailer
- power pack and speed controller
- illustrated instruction manual


























SCALE







Rail Chief

an E-Z Track® set with E-Z Mate® couplers

Item No. 00706 • Suggested price: \$170.00

You will command the rails with our striking *Rail Chief* set. Complete with miniature people and a signal bridge, this 130-piece set will let you oversee your own detailed railroading empire.

- EMD GP40 diesel locomotive with operating headlight
- open quad hopper
- gondola
- steel reefer
- off-center caboose
- body-mounted *E-Z Mate*® couplers
- 47" x 38" oval of snap-fit E-Z Track®, including
 12 pieces curved track, 1 piece of straight track, and
 1 plug-in terminal rerailer
- signal bridge
- 36 miniature figures
- 24 telephone poles
- 48 railroad and street signs
- power pack and speed controller
- illustrated instruction manual





Pacific Flyer

an E-Z Track® set with E-Z Mate® couplers

Item No. 00692 • Suggested price: \$120.00

Assembly and breakdown of trains in the railway yard is tough work, but this 0-6-0 steam switcher is ready to get the job done. Assemble your consist, clear the yard and move your freight to its final destination with the *Pacific Flyer!*

This ready-to-run train set includes:

- 0-6-0 steam locomotive and tender with operating headlight
- gondola
- box car
- off-center caboose
- body-mounted *E-Z Mate*® couplers
- 36" circle of snap-fit *E-Z Track*® including 11 pieces of curved track and 1 curved plug-in terminal rerailer
- power pack and speed controller
- illustrated instruction manual





Golden Spike®

an E-Z Track® set with E-Z Mate® couplers

Item No. 00615 • Suggested price: \$205.00


East meets West! The world's first transcontinental railroad was completed with the driving of the final Golden Spike. Commemorating this historic event in HO scale is the 163-piece *Golden Spike®* train set, featuring Bachmann's exclusive *E-Z Track®* snap-fit track and roadbed system.

- EMD GP40 diesel locomotive with operating headlight
- open quad hopper
- plug-door box car
- single-dome tank car
- stock car
- off-center caboose
- 63" x 38" oval of snap-fit *E-Z Track®* including 12 pieces of curved track, 6 pieces of straight track, 1 plug-in terminal rerailer, 1 manual turnout-left, under-track magnet with brakeman figure, and 1 Hayes bumper
- suburban station
- signal bridge
- 48 figures
- 36 telephone poles
- 48 railroad and street signs
- power pack and speed controller
- illustrated instruction manual

















Pegasus

an E-Z Track® set

Item No. 00690 • Suggested price: \$155.00

By the late 1830s, America's pioneer railroads were coming of age with the first steps toward modern railroading. A powerful new breed of locomotive, built for improved service on the Baltimore & Ohio Railroad's expanding system was the 4-2-0 "Pegasus." Fast, agile and elegant, Pegasus truly earned its name, for Charles Dickens said of a sister engine that if it had spread its wings and flew away, no one would be the least bit surprised!



The Pegasus includes:

- Norris 4-2-0 locomotive ("*Pegasus*") with hand-tooled coal load in tender
- three historical passenger cars
- metal detail parts

- 47" x 38" oval of nickel silver *E-Z Track*®, including 12 pieces curved track, 1 piece of straight track, and 1 plug-in terminal rerailer
- power pack and speed controller
- illustrated instruction manual

The DeWitt Clinton

an E-Z Track® set

Item No. 00641 • Suggested price: \$140.00

Named after the father of the Erie Canal, the DeWitt Clinton made its maiden run on August 9, 1831. As one of the earliest steam operated carriers in America, the DeWitt Clinton is truly unique in railroading history. With its passengers riding in standard stagecoach bodies mounted on railroad wheels, the sight of the DeWitt Clinton was just as startling in 1831 as it would be today!



The DeWitt Clinton includes:

- DeWitt Clinton locomotive and tender (with die-cast wood load and water barrels)
- three DeWitt Clinton coaches
- skew-wound motor
- nickel silver wheels

- 47" x 38" oval of nickel silver
 E-Z Track®, including 12 pieces curved
 track, 1 piece of straight track, and 1
 plug-in terminal rerailer
- power pack and speed controller
- illustrated instruction manual























SCALE

Digital Commander

an E-Z Track® set with E-Z Mate® couplers

Item No. 00501 • Suggested price: \$350.00



Model railroading enters the digital age with the *Digital Commander!* Create your own fledgling railroad empire or work with a friend to coordinate freight and switching operations. Our exclusive *E-Z Command®* digital control system lets you independently control the speed, direction, and lighting of two decoderequipped locomotives.

This digitally controlled train set features:

- DCC-equipped EMD GP40 locomotive with operating headlight
- DCC-equipped EMD FT-A locomotive with operating headlight
- plug-door box car
- · open quad hopper

DEC ON BOARD

- wide-vision caboose
- E-Z Command® Control Center with wall pack and plug-in wiring
- body-mounted *E-Z Mate*® couplers
- 56" x 38" oval of nickel silver *E-Z Track*®, including 12 pieces curved track, 4 pieces straight track, 1 terminal rerailer, 1 manual turnout left, under-track magnet with brakeman figure, and 1 Hayes bumper
- DVD-format *E-Z Command*® instruction video
- illustrated instruction manual







Digital Speed Controller with Plug-In Wiring





E-Z Command® DCC System with DCC-Equipped Diesel Locomotive

Locomotives perform best on 18" radius curves or greater.

Suggested price: \$230.00 each

Features include:

- E-Z Command® Control Center (see page 36 for feature listing)
- diesel locomotive DCC-equipped for speed, direction, and lighting control
- AC wall pack power supply







E-Z Command® DCC System with DCC-Equipped Steam Locomotive

Locomotives perform best on 18" radius curves or greater.

Suggested price: \$230.00 each

Features include:

• E-Z Command® Control Center (see page 36 for feature listing)

- USRA 0-6-0 steam locomotive and Vanderbilt tender DCC-equipped for speed, direction, and lighting control
- AC wall pack power supply





USRA 0-6-0 SOUTHERN PACIFIC Item No. 44930



USRA 0-6-0 SEABOARD® Item No. 44931

E-Z Command® **Digital Command Control System**

E-Z COMMAND® CONTROL CENTER

Item No. 44902 • Suggested price: \$160.00

Enjoy the fastest way to get going in DCC with our E-Z Command® Digital Command Control System. In partnership with Lenz Elektronik GmbH, Bachmann brings you a DCC system that is both easy to use and affordable for novice and experienced hobbyists alike. E-Z Command® allows modelers to digitally control speed, direction, lighting, and sound of multiple locomotives. E-Z Command® also streamlines the programming process with simple, main-track programming.

Features include:

- digital control of multiple locomotives in all scales (E-Z Command® 5 Amp Power Booster, Item No. 44910, required for O scale and Large Scale operation)
- plug-and-play compatibility with all DC and DCC systems
- · digitally control speed, direction, lighting, and sound



- · simple, on-track programming
- 28 speed step control
- 1 amp AC wall pack power supply
- plug-in wiring
- DVD and printed instructions



E-Z COMMAND® 1 AMP LOCOMOTIVE DECODERS



Introduce your locomotives to the digital age with our basic 1 amp decoders, offered in two wiring configurations.

- dual-mode decoder (automatic analog or DCC operation)
- compatible with NMRA-compliant DCC systems
- control speed, direction, and lighting functions (including headlight dimming)
- service mode decoder lock for changing the address on the layout
- ops mode programming
- two- or four-digit addresses
- 14, 27, 28, 128 speed steps
- basic and advanced consisting
- · acceleration, deceleration, and start voltage adjustment
- · instructions included



16 x 25 x 5mm E-Z COMMAND® DCC DECODER with WIRE HARNESS

Item No. 44913 (1 per card) • Suggested price: \$38.00 Item No. 44914 (3 per card) • Suggested price: \$110.00



16 x 25 x 5mm E-Z COMMAND® DCC DECODER with NMRA 8-PIN PLUG

Item No. 44915 (1 per card) • Suggested price: \$43.00 Item No. 44916 (3 per card) • Suggested price: \$120.00



 $9.5 \times 25 \times 5 \text{mm}$ E-Z COMMAND® DCC DECODER with WIRE HARNESS

(1 per card) Item No. 44925 • Suggested price: \$44.00



9.5 x 25 x 5mm E-Z COMMAND® DCC DECODER with NMRA 8-PIN PLUG

(1 per card) Item No. 44926 • Suggested price: \$49.00

E-Z COMMAND® WALK-AROUND COMPANION (with Connector Wires)

Item No. 44907 • Suggested price: \$135.00

Control multiple trains from convenient locations around your layout or coordinate independent railroad operations between a primary and secondary user.

- plug-and-play connection to *E-Z Command*® Control Center
- duplicates all locomotive addresses set on E-Z Command® Control Center
- simultaneous throttle control of several locomotives



E-Z COMMAND® WALK-AROUND COMPANION **CONNECTOR PANEL** (with Connector Wire)

Item No. 44908 • Suggested price: \$50.00

Used in conjunction with the E-Z Command® Walk-Around Companion, multiple connector panels let you establish a series of control points virtually anywhere on the perimeter of your layout.

- plug-in ports
- oversee railroad operations from convenient locations around your layout





E-Z COMMAND® 5 AMP POWER BOOSTER

Item No. 44910 • Suggested price: \$375.00

The *E-Z Command*® 5 Amp Power Booster provides extra current to the track for an increased number of DCC locomotives on your HO, N, O, or Large Scale layout. Compatible with any NMRA-compliant DCC system.



E-Z COMMAND® AUTOMATIC REVERSE LOOP MODULE

Item No. 44912 • Suggested price: \$85.00

This E-Z Command® accessory eliminates the complicated wiring previously needed to operate analog reverse-loop track layouts.

• module senses train as it moves along the loop, automatically switching polarity to allow reverse loop travel



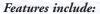


E-Z Command® Dynamis® Wireless Digital Command Control System

E-Z COMMAND® DYNAMIS® WIRELESS INFRARED DCC SYSTEM

Item No. 36505 • Suggested price: \$350.00

E-Z Command® Dynamis® allows the operator total freedom by integrating two-way wireless technology into an advanced digital command control system. Using a unique toggle style joystick, both the speed and the selection of locomotives are controlled. A backlit LCD screen with graphical interface and easy-to-use menu buttons make operation and programming of up to 9,999 addresses and CVs simple and intuitive. The ten function buttons allow for one-touch operation of sound and lighting features. Turnout and accessory decoders can also be fully controlled by the Dynamis® system, giving you digital mastery of your railroad.



- two-way wireless infrared operation
- constant digital information updates of handset commands to locomotive, and of locomotive performance back to handset
- joystick control for locomotive selection and speed
- programming on the main
- 9,999 locomotive addresses
- supports 14, 28 or 128 speed steps
- full CV programming
- easy-to-use backlit LCD screen
- control of up to 40 locomotives at any one time (up to 21 functions per locomotive)
- allows 40 consists of up to five locomotives each
- universally compatible track connection
- expandable modular design
- four AAA batteries included
- suitable for all layouts, from train sets to sophisticated railroads
- 2.3 amp power supply
- conforms to all applicable NMRA standards











Dynamis® Command Station, including Wireless Infrared Signal Receiver





E-Z COMMAND® DYNAMIS® WIRELESS INFRARED DCC SYSTEM (continued)

E-Z COMMAND® DYNAMIS® HANDSET

Item No. 36507 • Suggested price: \$170.00

The use of additional handsets provides multiple-person operation of your railroad. Use the *E-Z Command® Dynamis®* handset with the *Dynamis®* Pro Box (Item No. 36508) to increase the number of operators on your layout. Four handsets can be used simultaneously with the *Dynamis®* Pro system.





E-Z COMMAND® DYNAMIS® PRO BOX

Item No. 36508 • Suggested price: \$500.00

Adding the *E-Z Command*® Pro Box to your *Dynamis*® DCC system delivers more versatility to your railroad. The *Dynamis*® Pro Box allows the use of three additional wireless controllers (limit 4), additional wireless receivers and the use of programming tracks to read and write CV values. All of this will transform your *Dynamis*® system into a *Dynamis*® "Pro" system.



E-Z COMMAND® DYNAMIS® WIRELESS RECEIVER

Item No. 36509 • Suggested price: \$50.00

Additional infrared receiver for use with Bachmann *E-Z Commmand*® *Dynamis*® Pro Box. Provides extended receiver coverage.



DECODER-EQUIPPED HO SCALE NICKEL SILVER *E-Z TRACK*® TURNOUTS

1 per box (Suggested prices shown)





Includes addressable DCC decoder compatible with all NMRA-compliant DCC controllers.



E-Z COMMAND® DCC #4 TURNOUT - LEFT Item No. 44139 • \$61.00



E-Z COMMAND® DCC #4 TURNOUT - RIGHT Item No. 44140 • \$61.00



E-Z COMMAND® DCC TURNOUT - LEFT Item No. 44130 • \$50.00



E-Z COMMAND® DCC TURNOUT - RIGHT Item No. 44131 • \$50.00



E-Z COMMAND® DCC #5 TURNOUT - LEFT Item No. 44132 • \$62.00



E-Z COMMAND® DCC #5 TURNOUT - RIGHT Item No. 44133 • \$62.00



E-Z COMMAND® DCC #5 WYE TURNOUT Item No. 44134 • \$62.00



E-Z COMMAND® DCC #6 TURNOUT - LEFT Item No. 44135 • \$76.00



E-Z COMMAND® DCC #6 TURNOUT - RIGHT Item No. 44136 • \$76.00



E-Z COMMAND® DCC #6 SINGLE CROSSOVER TURNOUT - LEFT Item No. 44137 • \$87.00



E-Z COMMAND® DCC #6 SINGLE CROSSOVER TURNOUT - RIGHT Item No. 44138 • \$87.00

DCC SOUND VALUE ON BOARD"

ALCO 2-6-0 (DCC SOUND VALUE-EQUIPPED)

Performs best on 18" radius curves or greater.

Suggested price: \$195.00 each



The Alco Moguls could go as fast as 70 miles per hour, making them useful for both light freight and passenger service. Bachmann's 2-6-0 model is a practical choice for your mainline and branchline railroads. This DCC sound-equipped Alco 2-6-0 includes our Sound Value Sound Traxx® sound package with authentic prototypical chuff, short and long whistles, bell, air pump, steam release, and blower.

Features include:

- DCC sound-equipped
- dual-mode NMRA-compliant decoder
- die-cast chassis

- die-cast cylinders
- metal valve gear and side rods
- operating LED headlight and backup light
- metal cut levers
- metal handrails
- metal wheels
- E-Z Mate® Mark II couplers



PENNSYLVANIA #3236 Item No. 51801



Item No. 51802



Item No. 51803







Item No. 51806



ALCO 2-6-0 (DCC-READY)

Performs best on 18" radius curves or greater.

Suggested price: \$125.00 each

The Alco Moguls could go as fast as 70 miles per hour, making them useful for both light freight and passenger service. Bachmann's 2-6-0 model is a practical choice for your mainline and branchline railroads.

Features include:

- die-cast chassis
- die-cast cylinders
- metal valve gear and side rods
- operating LED headlight and backup light
- metal cut levers
- metal handrails
- metal wheels
- E-Z Mate® Mark II couplers





PENNSYLVANIA #3234 Item No. 51701



NEW YORK CENTRAL® #1906 Item No. 51702



Item No. 51703



Item No. 51704



UNION PACIFIC® #41
Item No. 51705



HO

GS4 4-8-4 & TENDER with OPERATING HEADLIGHT (DCC EQUIPPED)

Performs best on 22" radius curves or greater.

Suggested price: \$240.00 each



DCC ON BOARDTM locomotives feature dual-mode digital command control decoders enabling operation with a standard DC analog power pack or any NMRA-compliant Digital Command Control system. Speed, direction, and lighting control.



SOUTHERN PACIFIC™ RAILFAN DAYLIGHT #4449 Item No. 50201



SOUTHERN PACIFIC™ DAYLIGHT #4446 Item No. 50202



1976 AMERICAN FREEDOM TRAIN #4449



Have a question? You can "Ask the Bach-Man" on our message board at www.bachmanntrains.com!





SCALE

2-8-4 BERKSHIRE STEAM LOCOMOTIVE & TENDER with OPERATING HEADLIGHT (DCC EQUIPPED)

Performs best on 22" radius curves or greater.

Suggested price: \$215.00 each

ON BOARD

DCC ON BOARDTM locomotives feature dual-mode digital command control decoders enabling operation with a standard DC analog power pack or any NMRA-compliant Digital Command Control system. Speed, direction, and lighting control.



PERE MARQUETTE #1225 Item No. 50901



PERE MARQUETTE #1218 Item No. 50902



NICKEL PLATE #763 - RAIL FAN VERSION Item No. 50907



PAINTED, UNLETTERED - NICKEL PLATE VERSION Item No. 50949



HO

SCALE

BALDWIN 2-8-0 CONSOLIDATION LOCOMOTIVE (DCC EQUIPPED)

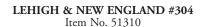
Performs best on 18" radius curves or greater.

Suggested price: \$176.00 each

DCC ON BOARD™ locomotives feature dual-mode digital command control decoders enabling operation with a standard DC analog power pack or any NMRA-compliant Digital Command Control system. Speed, direction, and lighting control.









NICKEL PLATE #493 Item No. 51312







WESTERN MARYLAND® #760 (Fireball)
Item No. 51307



SOUTHERN PACIFIC #2846 Item No. 51309



SANTA FE #2511 Item No. 51311





PRAIRIE 2-6-2 & TENDER with SMOKE & OPERATING HEADLIGHT

Performs best on 18" radius curves or greater.

Suggested price: \$120.00 each







SOUTHERN Item No. 51504



RIO GRANDE™ #76 (Flying Grande) Item No. 51517





2-6-0 MOGUL & TENDER with SMOKE & OPERATING HEADLIGHT

Performs best on 18" radius curves or greater.

Suggested price: \$120.00



PENNSYLVANIA #3233 Item No. 56514

HO SCALE

USRA 0-6-0 & SLOPE TENDER with SMOKE & OPERATING HEADLIGHT

Performs best on 18" radius curves or greater.

Suggested price: \$125.00 each

DCC ON BOARD™ locomotives feature dual-mode digital command control decoders enabling operation with a standard DC analog power pack or any NMRA-compliant Digital Command Control system. Speed, direction, and lighting control.





UNION PACIFIC® #4439 Item No. 51601



SANTA FE #2121 Item No. 51602

BALTIMORE & OHIO® #353 Item No. 51603





PENNSYLVANIA #7834 Item No. 51604

NEW YORK CENTRAL® #232 Item No. 51605

USRA 0-6-0 & SLOPE TENDER with SMOKE & OPERATING HEADLIGHT

Performs best on 18" radius curves or greater.

Suggested price: \$96.00 each



Item No. 50604



Item No. 50603



Item No. 50605



CANADIAN NATIONAL #7356

(not shown) Item No. 50606



BALTIMORE & OHIO® Item No. 50612



PENNSYLVANIA #3234 Item No. 50615



Have a question? You can "Ask the Bach-Man" on our message board at www.bachmanntrains.com!



SCALE

USRA 0-6-0 & SHORT HAUL TENDER with SMOKE & OPERATING HEADLIGHT (DCC EQUIPPED)

Performs best on 18" radius curves or greater.

Suggested price: \$125.00



SMOKY MOUNTAIN #45 Item No. 52001

USRA 0-6-0 & VANDERBILT TENDER with SMOKE & OPERATING HEADLIGHT (DCC EQUIPPED)

Performs best on 18" radius curves or greater.

Suggested price: \$125.00



UNION PACIFIC® #4443 (Greyhound) Item No. 51901

USRA 0-6-0 & VANDERBILT TENDER with SMOKE & OPERATING HEADLIGHT

Performs best on 18" radius curves or greater.

Suggested price: \$96.00 each



NASHVILLE, CHATTANOOGA & ST. LOUIS #760

(not shown) Item No. 50702





USRA 0-6-0 & SHORT HAUL TENDER with SMOKE & OPERATING HEADLIGHT

Performs best on 18" radius curves or greater.

Suggested price: \$96.00



SMOKY MOUNTAIN #97 Item No. 50440


AMERICAN 4-4-0 & TENDER

Performs best on 18" radius curves or greater.


Suggested price: \$120.00 each



UNION PACIFIC® #119 Item No. 51101




BALTIMORE & OHIO® Item No. 51112



CENTRAL PACIFIC "JUPITER" Item No. 51124







BALTIMORE & OHIO® (1890s version - Royal Blue) Item No. 51144

ALCO FA2 DIESEL (DCC SOUND VALUE-EQUIPPED)

Performs best on 18" radius curves or greater.

Suggested price: \$185.00 each



The FA2 had several upgrades over the FA1 including an improved 1600-horsepower Model 244 engine. This DCC sound-equipped FA2 includes our Sound Value *SoundTraxx*® diesel sound package with prototypical engine exhaust, air horn, short horn, and bell.

Features include:

- DCC sound-equipped
- operating headlight
- die-cast chassis

- dual flywheels
- metal handrails
- detailed fan
- E-Z Mate® Mark II couplers



ALCO FB2 DIESEL (DCC SOUND VALUE-EQUIPPED)

Performs best on 18" radius curves or greater.

Suggested price: \$185.00 each



This DCC sound-equipped FA2 includes our Sound Value *SoundTraxx*® diesel sound package with prototypical engine exhaust, air horn, short horn, and bell. It runs great alone, or create your own consist with our FA2s.

Features include:

- DCC sound-equipped
- die-cast chassis

- dual flywheels
- metal handrails
- detailed fan
- E-Z Mate® Mark II couplers



LOUISVILLE & NASHVILLE

Item No. 64904

BALTIMORE & OHIO®
Item No. 64905

PENNSYLVANIA (Single-Stripe Keystone) Item No. 64906

DIESEL LOCOMOTIVES

ALCO FA2 DIESEL (DCC-READY)

Performs best on 18" radius curves or greater.

Suggested price: \$109.00 each

The FA2 had several upgrades over the FA1 including an improved 1600-horsepower Model 244 engine. Bachmann is pleased to offer the FA2 in this DCC-ready model.

Features include:

- operating headlight
- die-cast chassis
- dual flywheels

- metal handrails
- detailed fan
- E-Z Mate® Mark II couplers





ALCO FB2 DIESEL (DCC-READY)

Performs best on 18" radius curves or greater.

Suggested price: \$109.00 each

Bachmann is pleased to offer the FB2 in this DCC-ready model. It runs great alone, or create your own consist with our FA2s.

Features include:

• die-cast chassis

- metal handrails
- E-Z Mate® Mark II couplers

· dual flywheels

• detailed fan









BALTIMORE & OHIO Item No. 64805



(single stripe Keystone) Item No. 64806

ERIE & LACKAWANNA

DIESEL LOCOMOTIVES

ALCO S4 DIESEL (DCC SOUND VALUE-EQUIPPED)

Performs best on 18" radius curves or greater.

Suggested price: \$175.00 each



Alco's 1,000- horsepower S4 switcher was the fourth entry in the company's highly successful "S" series of diesels. Their sturdy construction and ease of maintenance made them popular with a wide variety of railroads. This DCC sound-equipped S4 diesel includes our Sound Value SoundTraxx® diesel sound package with prototypical engine exhaust, air horn, short horn, and bell.

Features include:

- DCC sound-equipped
- operating dual directional headlights
- die-cast chassis

- die-cast fuel tanks and underframe
- die-cast gear tower
- E-Z Mate® Mark II couplers



WESTERN MARYLAND® #146

(speed lettering) Item No. 63201



ATSF #1528

(zebra stripe) Item No. 63204



SOUTHERN PACIFIC #1474

Item No. 63202



UNION PACIFIC® #1156

(Dependable Transportation) Item No. 63205



NEW YORK CENTRAL SYSTEM P&LE #8662

Item No. 63203



ERIE #529

Item No. 63206

ALCO S4 DIESEL (DCC-READY)

Performs best on 18" radius curves or greater.

Suggested price: \$99.00 each

Alco's 1,000-horsepower S4 switcher was the fourth entry in the company's highly successful "S" series of diesels. Their sturdy construction and ease of maintenance made them popular with a wide variety of railroads. Bachmann is pleased to offer the S4 in this DCC-ready model.

Features include:

- operating dual directional headlights
- die-cast chassis
- die-cast fuel tanks and underframe
- die-cast gear tower
- E-Z Mate® Mark II couplers



WESTERN MARYLAND® #145

(speed lettering) Item No. 63101



ATSF #1526 (zebra stripe) Item No. 63104



SOUTHERN PACIFIC #1466

Item No. 63102



UNION PACIFIC® #1154

(Dependable Transportation) Item No. 63105



NEW YORK CENTRAL SYSTEM P&LE #8664

Item No. 63103



ERIE #528 Item No. 63106

HO

DIESEL AND ELECTRIC LOCOMOTIVES

EMD DD40AX CENTENNIAL (DCC EQUIPPED)

Performs best on 22" radius curves or greater.

Suggested price: \$159.00 each

DCC ON BOARDTM locomotives feature dual-mode digital command control decoders enabling operation with a standard DC analog power pack or any NMRA-compliant Digital Command Control system. Speed, direction, and lighting control.







UNION PACIFIC® #6900 (not shown) Item No. 62105 UNION PACIFIC® #6910 Item No. 62106 UNION PACIFIC® #6919 (not shown) Item No. 62107 UNION PACIFIC® #6942 (not shown) Item No. 62108

E60CP (DCC EQUIPPED)

Performs best on 22" radius curves or greater.

Suggested price: \$145.00 each

ON BOARD

DCC ON BOARDTM locomotives feature dual-mode digital command control decoders enabling operation with a standard DC analog power pack or any NMRA-compliant Digital Command Control system. Speed, direction, and lighting control.





AMTRAK PHASE II #976 Item No. 65506



AMTRAK PHASE III #978 Item No. 65507

ALCO RS-3 DIESEL LOCOMOTIVE (DCC EQUIPPED)

Performs best on 18" radius curves or greater.

Suggested price: \$110.00 each

Introduced in 1950, this all-purpose 1600-HSP locomotive had the stamina and strength for freight and passenger service yet was agile enough for yard work. With its rugged, dependable design, it's no wonder that many of these versatile RS-3 locomotives are still working today on short lines, tourist lines, and hauling freight.

Features include:

- DCC-equipped for speed, direction, and lighting
- dual-mode NMRA-compliant decoder with 8-pin plug
- all-wheel drive
- precision can motor
- dual, precision-balanced flywheels
- super-quiet, helical cut gears
- die-cast chassis
- metal cut levers
- finescale handrails
- blackened metal wheels
- prototype-specific headlights
- RP25 wheel contours
- E-Z Mate® Mark II couplers







BOSTON & MAINE #1545

(not shown; maroon, yellow, & black) Item No. 64201





Item No. 64202




PENNSYLVANIA #8604 Item No. 64205



WESTERN MARYLAND® #198

(speed lettering) Item No. 64203



NEW YORK CENTRAL® #8298

(lightning stripe) Item No. 64206



CANADIAN NATIONAL #3019

(not shown) Item No. 64207



SOUTHERN #2735

(not shown) Item No. 64208

DIESEL LOCOMOTIVES

SCALE


BALDWIN RF-16 SHARK A UNIT (DCC EQUIPPED)

Performs best on 18" radius curves or greater.

Suggested price: \$110.00 each

ON BOARD

DCC ON BOARDTM locomotives feature dual-mode digital command control decoders enabling operation with a standard DC analog power pack or any NMRA-compliant Digital Command Control system. Speed, direction, and lighting control.





DELAWARE & HUDSON #1205 Item No. 61801



PENNSYLVANIA (five stripe) Item No. 61802



NEW YORK CENTRAL® (lightning stripe)



DELAWARE & HUDSON #1216 Item No. 61806



BALTIMORE & OHIO®



PENNSYLVANIA (single stripe) Item No. 61808

BALDWIN RF-16 SHARK B UNIT (DCC EQUIPPED)

Performs best on 18" radius curves or greater.

Suggested price: \$110.00 each

ON BOARD

DCC ON BOARDTM locomotives feature dual-mode digital command control decoders enabling operation with a standard DC analog power pack or any NMRA-compliant Digital Command Control system. Speed, direction, and lighting control.



PENNSYLVANIA (five stripe) Item No. 61902



NEW YORK CENTRAL® (lightning stripe)
Item No. 61903



BALTIMORE & OHIO® Item No. 61904

DIESEL LOCOMOTIVES



EMD GP50 (DCC EQUIPPED)

Performs best on 18" radius curves or greater.

Suggested price: \$87.00 each

DCC ON BOARDTM locomotives feature dual-mode digital command control decoders enabling operation with a standard DC analog power pack or any NMRA-compliant Digital Command Control system. Speed, direction, and lighting control.



Have a question? You can "Ask the Bach-Man" on our message board at www.bachmanntrains.com!





NORFOLK & WESTERN Item No. 60442

EMD GP50 with 8-WHEEL DRIVE

Performs best on 18" radius curves or greater.

Suggested price: \$57.00 each



SOUTHERN #9014 Item No. 61205



NORFOLK SOUTHERN #6551 Item No. 61241



NORFOLK & WESTERN #6518 Item No. 61206



EMD GP40 (DCC EQUIPPED)
Performs best on 18" radius curves or greater.

Suggested price: \$89.00 each

DCC ON BOARDTM locomotives feature dual-mode digital command control decoders enabling operation with a standard DC analog power pack or any NMRA-compliant Digital Command Control system. Speed, direction, and lighting control.







SANTA FE #3501 Item No. 60302



PENN CENTRAL #3007 Item No. 60303



CONRAIL #3088 Item No. 60306



CHESSIE® #4132 Item No. 60309



WESTERN MARYLAND® #3796 Item No. 60337



Item No. 60348

EMD GP40 with 8-WHEEL DRIVE

Performs best on 18" radius curves or greater.

Suggested price: \$59.00 each



UNION PACIFIC® Item No. 63501



SANTA FE #3504 Item No. 63504



CONRAIL #3072 Item No. 63505



CHESSIE® #4148 Item No. 63507



WESTERN MARYLAND® #3799 Item No. 63508



ALASKA #3019 Item No. 63510



SOUTHERN PACIFIC™ #7100 Item No. 63511



CSX® #**6214** (*Dark Future*) Item No. 63513

EMD GP38-2 (DCC EQUIPPED)

Performs best on 18" radius curves or greater.

Suggested price: \$96.00 each



DCC ON BOARDTM locomotives feature dual-mode digital command control decoders enabling operation with a standard DC analog power pack or any NMRA-compliant Digital Command Control system. Speed, direction, and lighting control.



PENN CENTRAL #8146 Item No. 61109



UNION PACIFIC® #2024 Item No. 61107



NORFOLK SOUTHERN #5815 (Thoroughbred) Item No. 61112



BNSF #2264 (not shown) Item No. 61113



CSX® #2186 (Dark Future) Item No. 61114



CANADIAN PACIFIC #3126

(not shown; Multimark) Item No. 61115



Have a question? You can "Ask the Bach-Man" on our message board at www.bachmanntrains.com!

EMD GP38-2

Performs best on 18" radius curves or greater.

Suggested price: \$72.00 each



NORFOLK SOUTHERN #5814 (Thoroughbred) Item No. 61709



PENN CENTRAL #8150 Item No. 61710



NEW ENGLAND CENTRAL #3848 Item No. 61711



WISCONSIN CENTRAL #2001 Item No. 61712



CANADIAN NATIONAL #4722 Item No. 61713



CSX® #2784 (Dark Future) Item No. 61714



SANTA FE #3524 (not shown)

Item No. 61715



DEC ON BOARD

EMD GP35 (DCC EQUIPPED)

Performs best on 18" radius curves or greater.

Suggested price: \$89.00 each

DCC ON BOARD $^{\rm TM}$ locomotives feature dual-mode digital command control decoders enabling operation with a standard DC analog power pack or any NMRA-compliant Digital Command Control system. Speed, direction, and lighting control.





CONRAIL #2269 Item No. 60702



CANADIAN PACIFIC #8205 Item No. 60705



CP RAIL #5003 Item No. 60709



UNION PACIFIC® #743 Item No. 60713



PENNSYLVANIA #2265 Item No. 60714



CSX® #4412 (Bright Future) Item No. 60715

DIESEL LOCOMOTIVES

EMD GP35

Performs best on 18" radius curves or greater.

Suggested price: \$69.00 each



CP RAIL #5006 Item No. 11516



SANTA FE #2897 Item No. 11517



UNION PACIFIC® #747 Item No. 11519



CONRAIL #7768 Item No. 11521



ALASKA #2502 Item No. 11522





Have a question? You can "Ask the Bach-Man" on our message board at www.bachmanntrains.com!

EMD GP30 (DCC EQUIPPED)

Performs best on 18" radius curves or greater.

Suggested price: \$89.00 each



DCC ON BOARDTM locomotives feature dual-mode digital command control decoders enabling operation with a standard DC analog power pack or any NMRA-compliant Digital Command Control system. Speed, direction, and lighting control.



BALTIMORE & OHIO® #6936 (Capitol Dome) Item No. 60806



NICKEL PLATE #905 Item No. 60810



SANTA FE #3229 Item No. 60814



UNION PACIFIC® #733 Item No. 60815



PENNSYLVANIA #2212 Item No. 60816



EMD GP30

Performs best on 18" radius curves or greater.

Suggested price: \$61.00 each



EMD #1962 (demonstrator) Item No. 62301



UNION PACIFIC® #736 Item No. 62302



CANADIAN PACIFIC #8201 Item No. 62303



NICKEL PLATE #904 Item No. 62304



GREAT NORTHERN #3003 Item No. 62305



SANTA FE #3234 Item No. 62306

SCALE

DIESEL LOCOMOTIVES

EMD GP9 (DCC EQUIPPED)

Performs best on 18" radius curves or greater.

Suggested price: \$109.00 each

Built by the Electro-Motive Division of General Motors between 1954 and 1963, this entry in the "Geep" series was one of the best-selling diesels ever produced. It was distinguished by a powerful 16-cylinder 1,750-HSP 567 engine and available with optional dynamic brakes and winterization hatch.

Features include:

- DCC-equipped for speed, direction, and lighting
- dual-mode NMRA-compliant decoder with 8-pin plug
- all-wheel drive
- precision can motor
- dual, precision-balanced flywheels
- super-quiet drive train
- die-cast chassis
- metal cut levers
- finescale handrails
- blackened metal wheels
- directional lighting
- RP25 wheel contours
- E-Z Mate® Mark II couplers







SANTA FE #2876 (zebra stripe; with dynamic brakes) Item No. 62803



BALTIMORE & OHIO® #6431 (Capitol Dome; with dynamic brakes) Item No. 62805



UNION PACIFIC® #173 (with dynamic brakes) Item No. 62801



PENNSYLVANIA #7046 (with dynamic brakes) Item No. 62802



CANADIAN NATIONAL #1701 (with dynamic brakes) Item No. 62804



LOUISVILLE & NASHVILLE #506 Item No. 62806

DIESEL LOCOMOTIVES

HO

EMD GP7 (DCC EQUIPPED)

Performs best on 18" radius curves or greater.

Suggested price: \$109.00 each

DCC ON BOARDTM locomotives feature dual-mode digital command control decoders enabling operation with a standard DC analog power pack or any NMRA-compliant Digital Command Control system. Speed, direction, and lighting control.



• features NMRA 8-pin plug and socket decoder installation



CHESSIE® #5606 Item No. 62403



UNION PACIFIC® #114 Item No. 62408



NEW YORK CENTRAL® SYSTEM #5607 Item No. 62410



PENNSYLVANIA #8803 Item No. 62407



BALTIMORE & OHIO® #6411 Item No. 62409



ERIE #1211 (black & yellow) Item No. 62411



RIO GRANDE #5102 Item No. 62412



SOUTHERN #2183 (tuxedo scheme) Item No. 62413



EMD SD40-2 (DCC EQUIPPED)

Performs best on 18" radius curves or greater.

Suggested price: \$97.00 each



DCC ON BOARD™ locomotives feature dual-mode digital command control decoders enabling operation with a standard DC analog power pack or any NMRA-compliant Digital Command Control system. Speed, direction, and lighting control.



SANTA FE #5034 Item No. 60901



UNION PACIFIC® #4081 Item No. 60904



CP RAIL #5931 (Multimark) Item No. 60906



(Dark Future) Item No. 60910





NORFOLK SOUTHERN #3411
(not shown: Thoroughbred)

(not shown; Thoroughbred) Item No. 60912



EMD SD40-2

Performs best on 18" radius curves or greater.

Suggested price: \$72.00 each



CANADIAN NATIONAL #6136 Item No. 67009



CSX® #**8856** (*Dark Future*) Item No. 67010



KANSAS CITY SOUTHERN #647 Item No. 67012



(Bright Future) Item No. 67013



UNION PACIFIC® #4083 Item No. 67014



WHEELING & LAKE ERIE #7377 Item No. 67015



CANADIAN PACIFIC RAILWAY #6615

(not shown; Modern) Item No. 67016



GE B23-7/B30-7 with 8-WHEEL DRIVE

Performs best on 18" radius curves or greater.

Suggested price: \$69.00 each



CONRAIL #1991 Item No. 11107



CSX® **#5575** (*Dark Future*) Item No. 11117



PROVIDENCE & WORCESTER #2212 Item No. 11118



MISSOURI PACIFIC™#4632 Item No. 11119



DIESEL LOCOMOTIVES



FAIRBANKS-MORSE H16-44

Performs best on 18" radius curves or greater.

Suggested price: \$87.00 each





BALTIMORE & OHIO® #927 Item No. 64112



NEW HAVEN #1603 Item No. 64128



VIRGINIAN Item No. 64130



Have a question? You can "Ask the Bach-Man" on our message board at www.bachmanntrains.com!

HO

SCALE

GE 70-TON DIESEL (DCC EQUIPPED)

Performs best on 18" radius curves or greater.

Suggested price: \$89.00 each



DCC ON BOARDTM locomotives feature dual-mode digital command control decoders enabling operation with a standard DC analog power pack or any NMRA-compliant Digital Command Control system. Speed, direction, and lighting control.



LOUISVILLE & NASHVILLE® #98 Item No. 60603

LOUISVILLE & NASHVILLE® #99

(not shown) Item No. 60604



PAINTED, UNLETTERED - GREEN Item No. 60608



PAINTED, UNLETTERED - BLACK Item No. 60610



BETHLEHEM STEEL Item No. 60612





PAINTED, UNLETTERED - YELLOW & BLACK Item No. 60607



PAINTED, UNLETTERED - RED Item No. 60609



PAINTED, UNLETTERED - ORANGE & CREAM Item No. 60611



SOUTHERN PACIFICTM #5114

(not shown; black & orange) Item No. 60613

GE 44-TON SWITCHER (DCC EQUIPPED)

Performs best on 15" radius curves or greater.

Suggested price: \$97.00 each





DCC ON BOARD $^{\text{TM}}$ locomotives feature dual-mode digital command control decoders enabling operation with a standard DC analog power pack or any NMRA-compliant Digital Command Control system. Speed, direction, and lighting control.



PAINTED, UNLETTERED - YELLOW with BLACK STRIPES Item No. 62201



PAINTED, UNLETTERED - BLACK Item No. 62202



BOSTON & MAINE #114 (Minuteman) Item No. 62206



BOSTON & MAINE #119 (McGinnis) Item No. 62207



SANTA FE #463 (zebra stripe) Item No. 62208



PENNSYLVANIA #9334 Item No. 62209



DENVER & RIO GRANDE WESTERN™ #36 Item No. 62210





PCC STREETCAR with die-cast power truck

Performs best on 15" radius curves or greater.

Suggested price: \$53.00 each



BROOKLYN & QUEENS TRANSIT Item No. 62932



ST. LOUIS RAILWAYS Item No. 62933



CHICAGO SURFACE LINES Item No. 62934



TORONTO TRANSIT Item No. 62935



PHILADELPHIA - SEPTA (not shown; red, white & blue) Item No. 62937



DENVER(not shown)
Item No. 62938



PHILADELPHIA TRANSIT COMPANY Item No. 62945



BALTIMORE TRANSIT COMPANY Item No. 62947

TROLLEY AND CABLE CARS

SCALE

BRILL TROLLEY with die-cast power truck Performs best on 15" radius curves or greater.

Suggested price: \$48.00 each





NEW ORLEANS

(Desire St.) Item No. 61036



THIRD AVENUE NEW YORK CITY

Item No. 61042



MAIN STREET Item No. 61047

GREEN



CHRISTMAS

Item No. 61040

YELLOW #36 Item No. 61048

CABLE CAR

Performs best on 15" radius curves or greater.

Suggested price: \$55.00 each



CABLE CAR - RED Item No. 60530



BALTIMORE Item No. 60533



CABLE CAR - GREEN Item No. 60531



CABLE CAR - BLUE Item No. 60532





"GANDY DANCER" OPERATING HAND CAR

Performs best on 15" radius curves or greater.

Suggested price: \$48.00 each





ASSORTED COLORS Item No. 46202





CHRISTMAS Item No. 46210

HIGH RAILER - MAINTENANCE OF WAY VEHICLES

Performs best on 15" radius curves or greater.

Suggested price: \$62.00 each



PICK-UP TRUCK with HIGH RAILERS Item No. 46201





RAIL DETECTOR STEP VAN with HIGH RAILERS Item No. 46204





BUS with HIGH RAILERS Item No. 46211

85' BUDD AMTRAK PASSENGER CAR with LIGHTED INTERIOR

Suggested price: \$48.00 each





AMFLEET I PHASE II COACH Item No. 13106



AMFLEET I PHASE II CAFÉ Item No. 13110



AMFLEET I PHASE III CAFÉ Item No. 13111



AMFLEET I PHASE IV CAFÉ Item No. 13112



AMFLEET I PHASE IV B COACH Item No. 13114



AMFLEET I PHASE V COACH Item No. 13116



The Silver Series® rolling stock on these pages feature:
• blackened metal wheels
• body-mounted couplers

- non-magnetic axles

SILVER SERIES® ROLLING STOCK

DOUBLE DECK PUSH/PULL COMMUTER CAR

Suggested price: \$52.00 each






METROPOLITAN TRANSPORTATION AUTHORITY
Item No. 13246



PAINTED, UNLETTERED - RED, WHITE & BLUE Item No. 13247



PAINTED, UNLETTERED - SILVER with RED & BLUE STRIPES Item No. 13248



PAINTED, UNLETTERED - SILVER Item No. 13249

89' COLORADO RAILCAR FULL-DOME PASSENGER CAR with LIGHTED INTERIOR

Performs best on 22" radius curves or greater.

Suggested price: \$59.00 each



89' McKINLEY EXPLORER "CHENA" #1052
(A Car)



89' McKINLEY EXPLORER "EKLUTNA" #1054
(A Car)
Item No. 13343



89' McKINLEY EXPLORER "NENANA" #1055 *(B Car)*Item No. 13342



89' McKINLEY EXPLORER "TALKEETNA" #1057
(B Car)
Item No. 13344

85' BUDD FULL-DOME PASSENGER CAR with LIGHTED INTERIOR

Suggested price: \$46.00 each



Item No. 13002



AMTRAK PHASE I Item No. 13005



GREAT NORTHERN Item No. 13011



AMTRAK PHASE II Item No. 13032



ROYAL GORGE Item No. 13035



McKINLEY EXPLORER Item No. 13037



NORFOLK SOUTHERN Item No. 13047

85' SMOOTH-SIDE FULL-DOME PASSENGER CAR with LIGHTED INTERIOR

Suggested price: \$46.00 each



SOUTHERN PACIFIC™ Item No. 13007



The Silver Series® rolling stock on these pages feature:

- blackened metal wheelsbody-mounted couplers
- non-magnetic axles



OPEN-SIDED EXCURSION CARS with SEATS

Suggested price: \$36.00 each





DURANGO & SILVERTON Item No. 17432



ROYAL GORGE Item No. 17435



CASS SCENIC RAILROAD Item No. 17445



PAINTED, UNLETTERED - SILVER & BLACK Item No. 17447




PAINTED, UNLETTERED - YELLOW & SILVER Item No. 17448



PAINTED, UNLETTERED - GREEN, RED & GOLD Item No. 17449

JACKSON SHARP OPEN-SIDED EXCURSION CARS

Suggested price: \$46.00 each



PAINTED, UNLETTERED - GREEN & RED Item No. 19346





PAINTED, UNLETTERED -BURGUNDY & BLACK Item No. 19347



PAINTED, UNLETTERED -YELLOW & SILVER Item No. 19348



PAINTED, UNLETTERED -RED & BROWN Item No. 19349

SCALE

1860-1880 PASSENGER CARS

Suggested price: \$23.50 each





COACH - PAINTED, UNLETTERED - RED

(not shown) Item No. 13402



COACH - DURANGO & SILVERTON

Item No. 13401



COACH - PAINTED, UNLETTERED - YELLOW

(not shown) Item No. 13403



COMBINE - DURANGO & SILVERTON Item No. 13501



COMBINE - PAINTED, UNLETTERED - RED

(not shown) Item No. 13502



COMBINE - PAINTED, UNLETTERED - YELLOW

(not shown)
Item No. 13503

ACF 50'6" OUTSIDE BRACED SLIDING DOOR BOX CAR

Suggested price: \$28.00 each

Features include:

- operating sliding doors
- 100-ton roller-bearing trucks
- metal wheels
- detailed underframe
- optional tack boards included
- E-Z Mate® Mark II couplers





McCLOUD RIVER Item No. 19602



PROVIDENCE & WORCESTER Item No. 19604



BURLINGTON NORTHERN Item No. 19606



RAIL BOX Item No. 19601



MIDDLETOWN & NEW JERSEY Item No. 19603



CHATTAHOOCHEE Item No. 19605



50' SLIDING DOOR BOX CAR

Suggested price: \$27.00 each



CENTRAL OF GEORGIA (with roof walk) Item No. 19401



DELAWARE & HUDSON (I Love New York; without roof walk) Item No. 19405



ATLANTIC COAST LINE (with roof walk) Item No. 19407



NEW YORK CENTRAL® (with roof walk) Item No. 19402



SANTA FE (with roof walk) Item No. 19406



UNION PACIFIC® (without roof walk) Item No. 19408



WESTERN MARYLAND® (not shown; speed lettering) Item No. 19409







The Silver Series® rolling stock on these pages feature:
• blackened metal wheels

- body-mounted couplers
- non-magnetic axles

50' PLUG-DOOR BOX CAR

Suggested price: \$21.00 each



SANTA FE Item No. 18002



BALTIMORE & OHIO® - BLUE with YELLOW Item No. 18015



CP RAIL Item No. 18027



CONRAIL Item No. 18006



NEW YORK CENTRAL® Item No. 18020



WESTERN MARYLAND® (speed lettering) Item No. 18037



BALTIMORE & OHIO® - YELLOW with BLUE Item No. 18012



FRISCO Item No. 18025



50' STEEL REEFER

Suggested price: \$21.00 each



UNION PACIFIC® Item No. 17901



MILWAUKEE ROAD Item No. 17917



FRUIT GROWER'S EXPRESS® Item No. 17940



SANTA FE Item No. 17902



NEW YORK CENTRAL® Item No. 17920



TROPICANA Item No. 17947



BURLINGTON NORTHERN Item No. 17903





40' BOX CAR

Suggested price: \$22.00 each



NEW YORK, SUSQUEHANNA & WESTERN

(not shown; Suzy Q) Item No. 17001



PRR MERCHANDISE SERVICE Item No. 17014



NEW HAVEN - McGINNIS Item No. 17027



BANGOR & AROOSTOOK Item No. 17038



LACKAWANNA (Phoebe Snow) Item No. 17044



GREAT NORTHERN

(not shown; green & orange) Item No. 17002



LEHIGH VALLEY Item No. 17023



NEW HAVEN - RED Item No. 17031



WESTERN MARYLAND® #25124 Item No. 17041



SEABOARD® Item No. 17046



SOUTHERN Item No. 17004



CHICAGO & ILLINOIS MIDLAND Item No. 17025



TOLEDO, PEORIA & WESTERN Item No. 17032



TORONTO, HAMILTON & BUFFALO Item No. 17043



BOSTON & MAINE Item No. 17048



CANADIAN 4-BAY CYLINDRICAL GRAIN HOPPER

Suggested price: \$22.00 each



SANTA FE Item No. 19102



GREAT NORTHERN Item No. 19111



CANADIAN NATIONAL Item No. 19113



CANADIAN PACIFIC Item No. 19129



CANADA GRAIN Item No. 19131



CN ENVIRONMENTAL MODE Item No. 19132



CANADIAN NATIONAL - DEMONSTRATOR Item No. 19133



GOVERNMENT OF CANADA - RED Item No. 19134



GOVERNMENT OF CANADA - YELLOW Item No. 19136



ALBERTA/EDMONTON Item No. 19138



HERITAGE FUND Item No. 19139



SASKATCHEWAN - WHEAT HERALD Item No. 19140



POTACAN Item No. 19141



CANADIAN PACIFIC Item No. 19142



POTASH CORPORATION Item No. 19143



The Silver Series® rolling stock on these pages feature:

- blackened metal wheelsbody-mounted couplers
- non-magnetic axles





SCALE

56' ACF CENTER-FLOW HOPPER

Suggested price: \$22.00 each



CSX® **#256439** Item No. 17501



SANTA FE Item No. 17502



KANSAS CITY SOUTHERN
(not shown)
Item No. 17503



NEW YORK CENTRAL® - JADE GREEN Item No. 17520



ERIE LACKAWANNA Item No. 17528



NEW YORK CENTRAL® - GRAY Item No. 17523



CP RAIL Item No. 17529





SHELL Item No. 17534



MONSANTO Item No. 17547



D T & I Item No. 17532



OMYA Item No. 17546



55-TON 2-BAY USRA OUTSIDE BRACED HOPPER with REMOVABLE COAL LOAD

Suggested price: \$27.00 each



CHESAPEAKE & OHIO® Item No. 19502



BALTIMORE & OHIO® (Capitol Dome) Item No. 19503



WESTERN MARYLAND® (speed lettering) Item No. 19504



DELAWARE & HUDSON Item No. 19505



CLINCHFIELD Item No. 19506



PENNSYLVANIA #158637 Item No. 19507



40' QUAD HOPPER

Suggested price: \$19.50 each



PENNSYLVANIA - BLACK (not shown) Item No. 17601



CHESAPEAKE & OHIO® #71515 Item No. 17602



SOUTHERN Item No. 17604



BALTIMORE & OHIO® (Capitol Dome) Item No. 17612



CSX® Item No. 17618



NEW YORK CENTRAL® Item No. 17620



NORFOLK & WESTERN Item No. 17642



SEABOARD® Item No. 17647



BALTIMORE & OHIO® - LARGE LETTERING Item No. 17648



52' CENTER-DEPRESSED FLAT CAR



DESERT MILITARY with MISSILE Item No. 18344 • Suggested price: \$27.50



OLIVE DRAB MILITARY with MISSILE Item No. 18345 • Suggested price: \$27.50



with BOILER Item No. 18346 • Suggested price: \$26.50



with MISSILE Item No. 18347 • Suggested price: \$27.50



with TRANSFORMER
Item No. 18348 • Suggested price: \$23.00



with NO LOAD
Item No. 18349 • Suggested price: \$22.00

40' THREE-DOME TANK CAR

Suggested price: \$21.00 each



PENNSALT CHEMICAL Item No. 17127



PHILADELPHIA QUARTZ COMPANY Item No. 17128



DEEP ROCK Item No. 17130



SHELL Item No. 17134



QUAKER STATE Item No. 17137



PANHANDLE REFINING CO. Item No. 17139



PHILLIPS 66 Item No. 17140



NORTHERN CALIFORNIA WINERIES Item No. 17141



TRANSCONTINENTAL OIL CO. Item No. 17142



CHEMCELL Item No. 17143



CARBIDE and CARBON CHEMICALS
Item No. 17144



CHRISTMAS "EGGNOG" Item No. 17148

52' FLAT CAR

Suggested price: \$21.00 each





UNION PACIFIC® Item No. 17301



SANTA FE Item No. 17302



PENNSYLVANIA Item No. 17314



CHESAPEAKE & OHIO® Item No. 17322



WESTERN PACIFIC™ Item No. 17325



DELAWARE & HUDSON Item No. 17326




NORTHERN PACIFIC Item No. 17333



WESTERN MARYLAND® Item No. 17334



NORFOLK & WESTERN Item No. 17342



- body-mounted couplers
- non-magnetic axles

40' GONDOLA

Suggested price: \$19.50 each



UNION PACIFIC® Item No. 17201



SOUTHERN Item No. 17204



GREAT NORTHERN Item No. 17211



CANADIAN NATIONAL Item No. 17213



NICKEL PLATE ROAD Item No. 17235



PENNSYLVANIA



NEW HAVEN

Item No. 17231

NORFOLK & WESTERN Item No. 17242



LEHIGH & NEW ENGLAND Item No. 17233



SILVER SERIES® ROLLING STOCK


TRACK CLEANING TANK CAR

Suggested price: \$44.00 each

Includes a removable dry pad (dishwasher-safe) as shown. Replacement pads are available.



MAINTENANCE OF WAY



UNLETTERED - SILVER

Item No. 16304

UTLX Item No. 16302



TRACK CLEANING REPLACEMENT PADS

(2 per pack; not shown) Item No. 16949 Suggested price: \$17.00

UNLETTERED - OXIDE RED Item No. 16303

40' SINGLE-DOME TANK CAR

Suggested price: \$21.00 each



PENNSALT Item No. 17825



GRAMPS Item No. 17832



EXXON Item No. 17838



GRAMS Item No. 17846



FRONTENAC Item No. 17826



SHELL Item No. 17834



PHILLIPS 66 Item No. 17840



C. F. SIMONIN'S SONS, INC. Item No. 17847



TEXACO Item No. 17828



QUAKER STATE Item No. 17837



OWENWOOD MOTOR OIL Item No. 17845



SPARTON OIL COMPANY Item No. 17848

ACF 40' LOG CAR with LOGS

Suggested price: \$52.00 each



1906-1935 VERSION Item No. 18332



1935-1960 VERSION Item No. 18849



Die-cast car with painted resin logs

ACF 40' LOG CAR with LOG SKIDDER and CRATES



NON-OPERATING LOG SKIDDER and CRATES on 40' LOG CAR $_{\rm Item}$ No. 18301

LOG SKIDDER

Suggested price: \$27.00




NON-OPERATING LOG SKIDDER (2 per card) Item No. 18302

250-TON STEAM CRANE & BOOM TENDER

Crane swivels 360°. Removable knob included for adjusting boom position.

Suggested price: \$51.00 each



MAINTENANCE OF WAY Item No. 16138





READING Item No. 16110



CHESAPEAKE & OHIO® Item No. 16122



PAINTED, UNLETTERED Item No. 16149



SILVER SERIES® ROLLING STOCK

SCALE

40' STOCK CAR

Suggested price: \$21.00 each



UNION PACIFIC® Item No. 18501



SANTA FE Item No. 18502



SOUTHERN PACIFIC™ Item No. 18507



BALTIMORE & OHIO® Item No. 18512



NEW YORK CENTRAL® Item No. 18520



CANADIAN PACIFIC Item No. 18524

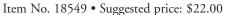



CP RAIL Item No. 18527



NORTHERN PACIFIC Item No. 18535

50' HUMANE LIVESTOCK CAR





ORE CAR

Suggested price: \$19.50 each





UNION PACIFIC® Item No. 18601



CONRAIL Item No. 18606



PENNSYLVANIA Item No. 18614



L S & I Item No. 18629



NORFOLK & WESTERN Item No. 18642



DULUTH, MISSABE & IRON RANGE MINERAL RED Item No. 18644

BETHLEHEM STEEL 100-TON THREE-BAY HOPPER

Suggested price: \$27.00 each



UNION PACIFIC® #36255 Item No. 18702





PENNSYLVANIA - YELLOW BALL #180658 Item No. 18714



CHESAPEAKE & OHIO® #78951 Item No. 18723



CLINCHFIELD® #56841 Item No. 18732



WESTERN MARYLAND® #63834 Item No. 18737



NORFOLK SOUTHERN #144913 Item No. 18741

EVANS ALL-DOOR BOX CAR

Suggested price: \$22.00 each



SOUTHERN Item No. 18104



SANTA FE #3787 Item No. 18105



SOUTHERN PACIFIC $^{\text{TM}}$ Item No. 18107



CANADIAN FOREST #4540 Item No. 18135



TRIANGLE PACIFIC Item No. 18138



The Silver Series® rolling stock on these pages feature:

- blackened metal wheels
- body-mounted couplersnon-magnetic axles



HO

FLAT CAR with LOAD

Suggested price: \$28.00 each





MAINE CENTRAL with CONTAINER LOAD Item No. 18901



MAINE CENTRAL with CRATED LOAD Item No. 18902



MAINE CENTRAL with PIPE LOAD Item No. 18903



MAINE CENTRAL with STEEL LOAD Item No. 18904



PENNSYLVANIA RAILROAD with CONTAINER LOAD Item No. 18906



PENNSYLVANIA RAILROAD with CRATED LOAD Item No. 18907



PENNSYLVANIA RAILROAD with PIPE LOAD Item No. 18908



PENNSYLVANIA RAILROAD with STEEL LOAD Item No. 18909



SANTA FE with CONTAINER LOAD Item No. 18911



SANTA FE with CRATED LOAD Item No. 18912



SANTA FE with PIPE LOAD Item No. 18913



SANTA FE with STEEL LOAD Item No. 18914



SEABOARD® with STEEL LOAD Item No. 18919




UNION PACIFIC® with CONTAINER LOAD Item No. 18921



UNION PACIFIC® with CRATED LOAD
Item No. 18922



UNION PACIFIC® with PIPE LOAD Item No. 18923



UNION PACIFIC® with STEEL LOAD Item No. 18924



WESTERN MARYLAND® with CONTAINER LOAD Item No. 18926

FLAT CAR with LOAD (continued)

Suggested price: \$28.00 each



WESTERN MARYLAND® with CRATED LOAD Item No. 18927



WESTERN PACIFIC with CONTAINER LOAD Item No. 18931



WESTERN MARYLAND® with PIPE LOAD Item No. 18928



WESTERN PACIFIC with CRATED LOAD Item No. 18932



WESTERN MARYLAND® with STEEL LOAD Item No. 18929



WESTERN PACIFIC with PIPE LOAD Item No. 18933

NORTHEAST STEEL CABOOSE

Suggested price: \$30.00 each





READING Item No. 16801



LEHIGH VALLEY Item No. 16802



WESTERN MARYLAND® (speed lettering) Item No. 16803



MAINE CENTRAL Item No. 16804



NORFOLK & WESTERN Item No. 16805



PAINTED, UNLETTERED - CABOOSE RED Item No. 16806

SCALE

BOBBER CABOOSE

Suggested price: \$19.50 each





UNION PACIFIC® Item No. 18401



PENNSYLVANIA Item No. 18414



DURANGO & SILVERTON Item No. 18432



MARYLAND & PENNSYLVANIA Item No. 18439



CASS SCENIC R.R. Item No. 18445



PAINTED, UNLETTERED - RED Item No. 18449

36' WIDE-VISION CABOOSE

Suggested price: \$19.50 each



UNION PACIFIC® Item No. 17701



SANTA FE Item No. 17702



BURLINGTON NORTHERN Item No. 17703



CHESSIE® Item No. 17709



READING Item No. 17710



ERIE LACKAWANNA Item No. 17728



The Silver Series® rolling stock on this page features:

- blackened metal wheels
 body-mounted couplers
 non-magnetic axles



Magnetically Operated Knuckle Couplers

E-Z Mate® couplers make use of precision molding techniques to allow the molding of springs as an integral part of the knuckle coupler; *E-Z Mate*® Mark II couplers include an integrated metal coil spring. *E-Z Mate*® and *E-Z Mate*® Mark II couplers eliminate the problems and expense associated with separate coil springs.

To install *E-Z Mate*® and *E-Z Mate*® Mark II couplers, just remove the coupler pocket cover, drop in the coupler, and replace the cover. Operation is simple as well. *E-Z Mate*® and *E-Z Mate*® Mark II couplers operate with a standard metal "glad hand" and under-track magnet, and they are completely compatible with all magnetically operated knuckle couplers currently on the market. (Our under-track magnet comes with a trackside brakeman figure to indicate the magnet's position.) Coupling, uncoupling, and other yard operations are all performed with ease.



E-Z MATE® Magnetic Knuckle Couplers

12 coupler pairs per card • Suggested price: \$18.00 each card Item No. 78005 **Center Shank - Medium**



E-Z MATE® Magnetic Knuckle Couplers - Economy Pack

12 cards with 25 coupler pairs per card • Suggested price: \$30.00 each card

Item No. 78105 Center Shank - Medium



E-Z MATE® MARK II Magnetic Knuckle Couplers with Metal Coil Springs

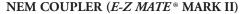
12 coupler pairs per card • Suggested price: \$25.00 each card

Item No. 78021	Over Shank - Long
Item No. 78022	Over Shank - Medium
Item No. 78024	Center Shank - Long
Item No. 78025	Center Shank - Medium
Item No. 78026	Center Shank - Short
Item No. 78027	Under Shank - Long
Item No. 78028	Under Shank - Medium
Item No. 78029	Under Shank - Short



E-Z MATE® MARK II Magnetic Knuckle Couplers with Metal Coil Springs - Economy Pack

25 coupler pairs per card • Suggested price: \$42.00 each card Item No. 78125 **Center Shank - Medium**



12 coupler pairs per card • Suggested price: \$25.00 each card



This NEM Mark II coupler fits into standard European coupler pockets for simple conversion to *E-Z Mate*® operation.

Item No. 78035 Center Shank - Medium



MAGNET with BRAKEMAN (1/card)

Item No. 78999 • Suggested price: \$4.25



HOOK-AND-LOOP COUPLERS (3 pairs per pack)

Item No. 78979 • Suggested price: \$10.00

These couplers are compatible with most of our *Thomas* & *Friends*TM products and many European prototype models.





PLASTICVILLE® U.S.A. BUILT-UPS



Suggested prices shown.

Since 1947, hobbyists and collectors have made *Plasticville® U.S.A.* products their structures of choice. Now, in addition to our traditional, easy-to-assemble kits, Bachmann is pleased to offer these pre-assembled *Plasticville® U.S.A.* buildings.

Plasticville® pieces add character and dimension to your HO scale layout. Many buildings and accessories have been added to the Plasticville® line throughout its history, and many are still produced from their original molds. As a fun challenge to collectors you can collect hundreds of product, color, and packaging variations that have occurred over the years (you can even join the independent Plasticville Collectors Association at plasticvilleusa.org). Whether you're new in town or an established civic leader, Bachmann builds Plasticville® U.S.A. for you. City growth is limited only by your imagination!



SIGNAL BRIDGE (two per box) Item No. 45001 • \$45.00



COALING STATION Item No. 45002 • \$41.00



PEDESTRIAN BRIDGE Item No. 45003 • \$36.50



HOUSE UNDER CONSTRUCTION
Item No. 45004 • \$36.50



SPLIT-LEVEL HOUSE Item No. 45005 • \$41.00



FREIGHT STATION with PLATFORM STATION
Item No. 45006 • \$41.00



DAIRY BARNItem No. 45007 • \$36.50



WATER TOWER Item No. 45008 • \$30.00




RAILROAD WORK SHEDS (two per box) Item No. 45009 • \$41.00



COVERED BRIDGE Item No. 45010 • \$33.00



SCHOOL HOUSE Item No. 45011 • \$33.00



CATHEDRAL Item No. 45012 • \$35.00




GAS STATION Item No. 45013 • \$41.00











CAPE COD HOUSE Item No. 45131 • \$16.00




SCHOOL HOUSE Item No. 45133 • \$16.00



SUPERMARKET Item No. 45141 • \$16.00



5 & 10 STORE Item No. 45142 • \$16.00




HARDWARE STORE Item No. 45143 • \$16.00



POST OFFICE Item No. 45144 • \$16.00



SIGNAL BRIDGE Item No. 45134 • \$16.00




WATER TANK Item No. 45153 • \$17.50



CATHEDRAL Item No. 45192 • \$20.00



COALING STATION Item No. 45211 • \$22.50



POLICE STATION Item No. 45145 • \$16.00



BARN Item No. 45151 • \$17.50



FARM BUILDINGS with ANIMALS Item No. 45152 • \$17.50



RANCH HOUSE Item No. 45154 • \$17.50



FREIGHT STATION Item No. 45171 • \$18.50



PEDESTRIAN BRIDGE Item No. 45172 • \$18.50



SUBURBAN STATION Item No. 45173 • \$18.50



GAS STATION Item No. 45174 • \$23.00



HOUSE UNDER CONSTRUCTION Item No. 45191 • \$20.00



PLATFORM STATION Item No. 45194 • \$20.00



SPLIT-LEVEL HOUSE Item No. 45213 • \$22.50



MOTEL with POOL Item No. 45214 • \$22.50



CONTEMPORARY HOUSE Item No. 45432 • \$26.00



DRIVE-IN BURGER STAND Item No. 45434 • \$26.00



OPERATING AND CARDED ACCESSORIES



You can add diesel horn and steam whistle sound, lights, and water features to your railroad with the accessories found in this section.



DIESEL HORN in OIL STORAGE TANK Item No. 46208 Suggested price: \$40.00




STORAGE BUILDING with STEAM WHISTLE SOUND Item No. 46209 Suggested price: \$40.00



OIL STORAGE TANK with LED LIGHT Item No. 46212 Suggested price: \$26.00



LIGHTED FREIGHT STATION Item No. 46216 Suggested price: \$30.00




LIGHTED PASSENGER STATION Item No. 46217 Suggested price: \$30.00



PICKET FENCE (24 pcs.) Item No. 42100 Suggested price: \$9.25



BLOCK SIGNALS Item No. 42101 Suggested price: \$9.25



TELEPHONE POLES (12 pcs.)
Item No. 42102
Suggested price: \$9.25



CROSSING SIGNALS & GATES (12 pcs.) Item No. 42200 Suggested price: \$9.25



RAILROAD & STREET SIGNS (24 pcs.) Item No. 42204 Suggested price: \$9.25



AUTOMOBILE SET (6 pcs.) Item No. 42206 Suggested price: \$9.25



SIGNS & TRAFFIC LIGHTS (12 pcs.) Item No. 42207 Suggested price: \$9.25



ROAD CROSSING Item No. 42208 Suggested price: \$9.25



PARK ASSORTMENT Item No. 42209 Suggested price: \$9.25



PICNIC SET Item No. 42213 Suggested price: \$9.25



PLAYGROUND EQUIPMENT Item No. 42214 Suggested price: \$9.25



SWIMMING POOL and ACCESSORIES Item No. 42215 Suggested price: \$9.25



16v MINI WATER PUMP Item No. 42219 Suggested price: \$19.50



LIGHTING KIT Item No. 42240 Suggested price: \$9.25



Have a question? You can "Ask the Bach-Man" on our message board at www.bachmanntrains.com!

E-Z TRACK® **ACCESSORIES**

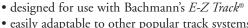
MOTORIZED TURNTABLE

Item No. 46299 • Suggested price: \$160.00

This DCC-ready HO scale motorized turntable includes 16 indexed track positions, gear drive, and direction control switch for easy operation on your railroad.

Features:

- 16 nickel silver track positions
- gear drive
- spring-loaded direction switch
- turntable indexed to each track section for accurate alignment
- DCC-ready with 8-pin dummy plug
- painted maintenance building
- prototypical operator's cabin





(Note: Locomotive not included)

Use our 16 x 25 x 5mm E-Z Command® DCC Decoder with NMRA 8-Pin Plug (Item No. 44915) to add DCC control to this Motorized Turntable.



\$182.00 \$37.50 \$37.50

Bachmann's exclusive E-Z Track® System makes set-up quick, easy and fun!

See following pages for product photos. All analog turnouts (non-DCC) require AC accessory power supply for operation. The Power Pack and Speed Controller included in our N/HO/On30 train sets (also available

and the second s	RAY ROADBED E-Z TRACK® BY THE CARD	Suggested price:
Item No. 44501	18" RADIUS CURVED TRACK (4/card)	\$13.50
Item No. 44502 Item No. 44503	18" RADIUS CURVED TERMINAL RÉRAILER with WIRE (1/card) 22" RADIUS CURVED TRACK (4/card)	\$10.25 \$18.50
tem No. 44504	33.25" RADIUS 18 DEGREE CURVED TRACK (5/card)	\$24.00
tem No. 44505	15" RADIUS CURVED TRACK (4/card)	\$16.00
tem No. 44506	28" RADIUS 18 DEGREE CURVED TRACK (5/card)	\$24.00
tem No. 44507	35.50" RADIUS 18 DEGREE CURVED TRACK (5/card)	\$24.00
tem No. 44508	33.25" RADIUS 6 DEGREE CURVED TRACK (4/card)	\$17.50
tem No. 44509	33.25" RADIUS 12 DEGREE CURVED TRACK (4/card)	\$17.50
tem No. 44510	9" STRAIGHT TERMINAL RERAILER with WIRE (1/card)	\$10.25
tem No. 44511	9" STRAIGHT TRACK (4/card)	\$13.50
tem No. 44512	3" STRAIGHT TRACK (4/card)	\$10.00
tem No. 44513	2.25" STRAIGHT TRACK (4/card)	\$10.00
tem No. 44514	4.50" STRAIGHT TRACK (4/card)	\$11.25
tem No. 44519	26" RADIUS CURVED TRACK (5/card)	\$24.00
tem No. 44528	9" STRAIGHT RERAILER (2/card)	\$9.25
em No. 44529	18" RADIUS CURVED RERAILER (2/card) ONE-THIRD SECTION 18" RADIUS CURVED TRACK (4/card)	\$9.25
tem No. 44530 tem No. 44531	HALF SECTION 18" RADIUS CURVED TRACK (4/card)	\$10.00 \$10.00
em No. 44532	HALF SECTION 18 RADIUS CURVED TRACK (4/card) HALF SECTION 22" RADIUS CURVED TRACK (4/card)	\$16.00
em No. 44540	30 DEGREE CROSSING (1/card)	\$16.50
em No. 44541	90 DEGREE CROSSING (1/card)	\$20.00
tem No. 44542	60 DEGREE CROSSING (1/card)	\$17.00
tem No. 44543	45 DEGREE CROSSING (1/card)	\$16.50
tem No. 44557	#4 TURNOUT - LEFT (1/card)	\$41.00
tem No. 44558	#4 TURNOUT - RIGHT (1/card)	\$41.00
em No. 44559	#6 TURNOUT - LEFT (1/card)	\$54.00
tem No. 44560	#6 TURNOUT - RIGHT (1/card)	\$54.00
tem No. 44561	REMOTE TURNOUT - LEFT (1/card)	\$26.50
tem No. 44562	REMOTE TURNOUT - RIGHT (1/card)	\$26.50
tem No. 44565	#5 TURNOUT - LEFT (1/card)	\$41.00
tem No. 44566	#5 TURNOUT - RIGHT (1/card)	\$41.00
tem No. 44569	#5 WYE TURNOUT (1/card) #6 DEMOTE CROSSOVED TURNOUT LEFT (1/box)	\$41.00 \$76.00
tem No. 44575 tem No. 44576	#6 REMOTE CROSSOVER TURNOUT - LEFT (1/box) #6 REMOTE CROSSOVER TURNOUT - RIGHT (1/box)	\$76.00 \$76.00
tem No. 44591	HAYES BUMPERS (2/card)	\$14.50
tem No. 44592	CONNECTOR TRACK ASSORTMENT	Ψ14.70
	(2 each .75", 1", 1.25", 1.5" and 2" straight pieces per card)	\$11.50
tem No. 44594	NICKEL SILVER <i>E-Z TRACK</i> ® LAYOUT EXPANDER SET	\$105.00
tem No. 44596	WORLD'S GREATEST HOBBY® TRACK PACK	\$190.00
tem No. 44597	9" POWER TERMINAL with INSULATED GAP (2/card)	\$36.00
ULK NICKEL SILV	VER/GRAY ROADBED E-Z TRACK® (BY THE CARTON)	Suggested price:
tem No. 44580	18" RADIUS CURVED TRACK - BULK (50 pieces per carton)	\$150.00
tem No. 44581	9" STRAIGHT TRACK - BULK (50 pieces per carton)	\$150.00
tem No. 44583	22" RADIUS CURVED TRACK - BÜLK (50 pieces per carton)	\$210.00
tem No. 44584	36" STRAIGHT TRACK - BULK (25 pieces per carton)	\$380.00
DECODER-EQUIPI	PED NICKEL SILVER E-Z TRACK® TURNOUTS	Suggested price:
tem No. 44130	E-Z COMMAND® DCC TURNOUT - LEFT (1/box)	\$50.00
tem No. 44131	E-Z COMMAND® DCC TURNOUT - RIGHT (1/box)	\$50.00
tem No. 44132	E-Z COMMAND® DCC #5 TURNOUT - LEFT (1/box)	\$62.00
tem No. 44133	E-Z COMMAND® DCC #5 TURNOUT - RIGHT (1/box)	\$62.00
tem No. 44134	E-Z COMMAND® DCC #5 WYE TURNOUT (1/box)	\$62.00
tem No. 44135	E-Z COMMAND® DCC #6 TURNOUT - LEFT (1/box)	\$76.00
tem No. 44136	E-Z COMMAND® DCC #6 TURNOUT - RIGHT (1/box)	\$76.00
em No. 44137	E-Z COMMAND® DCC #6 SINGLE CROSSOVER TURNOUT LEFT (1/box)	DARD \$97.00
	TURNOUT - LEFT (1/box) E-Z COMMAND® DCC #6 SINGLE CROSSOVER	\$87.00
em No //128		
tem No. 44138	TURNOUT RIGHT (1/box)	¢ 97 nn
tem No. 44138	TURNOUT - RIGHT (1/box) F-Z COMMAND® DCC #4 TURNOUT - LFFT (1/box)	\$87.00 \$61.00
tem No. 44138 tem No. 44139 tem No. 44140	TURNOUT - RIGHT (1/box) E-Z COMMAND® DCC #4 TURNOUT - LEFT (1/box) E-Z COMMAND® DCC #4 TURNOUT - RIGHT (1/box)	\$87.00 \$61.00 \$61.00

Item No. 44547 Item No. 44548 Item No. 44549 NICKEL SILVER *E-Z TRACK*® REVERSING SYSTEM
For auto-reversing sets only: 9" STRAIGHT TRACK (4/card)
For auto-reversing sets only: 18" RADIUS CURVED TRACK (4/card)



Bachmann's exclusive E-Z Track® System makes set-up quick, easy and fun!

See following pages for product photos (shown in nickel silver/gray roadbed only for illustration purposes). All analog turnouts (non-DCC) require AC accessory power supply for operation. The Power Pack and Speed Controller included in our N/HO/On30 train sets (also available separately as Item No. 44212) is equipped with AC accessory terminals.

STEEL ALLOY/BLACK R	OADBED E-Z TRACK® by the card	Suggested price:
Item No. 44401	18" RADIUS CURVED ŤRACK (4/card)	\$10.25
Item No. 44402	18" RADIUS CURVED TERMINAL RERAILER with WIRE (1/card)	\$9.25
Item No. 44403	22" RADIUS CURVED TRACK (4/card)	\$12.00
Item No. 44410	9" STRAIGHT TERMINAL RERAILER with WIRE (1/card)	\$9.25
Item No. 44411	9" STRAIGHT TRACK (4/card)	\$10.25
Item No. 44412	3" STRAIGHT TRACK (4/card)	\$7.50
Item No. 44428	9" STRAIGHT RERAILER (2/card)	\$5.75
Item No. 44429	18" RADIUS CURVED RERAILER (2/card)	\$5.75
Item No. 44440	30 DEGREE CROSSING (1/card)	\$9.00
Item No. 44441	90 DEGREE CROSSING (1/card)	\$13.50
Item No. 44461	REMOTE TURNOUT - LEFT (1/card)	\$20.00
Item No. 44462	REMOTE TURNOUT - RIGHT (1/card)	\$20.00
Item No. 44491	HAYES BUMPERS (2/card)	\$14.00
Item No. 44493	TRACK ACCESSORY SET	\$105.00
Item No. 44494	STEEL ALLOY E-Z TRACK® LAYOUT EXPANDER SET Standard Pack:	
Item No. 44497	STEEL ALLOY WORLD'S GREATEST HOBBY®	
	TRACK PACK	\$145.00
BULK STEEL ALLOY/BI	ACK ROADBED E-Z TRACK® by the carton	Suggested price:
Item No. 44480	18" RADIUS CURVED TRACK - BULK (50 pieces per carton)	\$90.00
Item No. 44481	9" STRAIGHT TRACK - BULK (50 pieces per carton)	\$90.00
Item No. 44483	22" RADIUS CURVED TRACK - BULK (50 pieces per carton)	\$135.00
ADDITIONAL ACCESSO	DRY ITEMS	Suggested price:
Item No. 42901	HO/On30 <i>E-Z RIDERS</i> ™	88 1
	with BALL-BEARING ROLLERS (4 per pack)	\$72.50
Item No. 42902	HO/On30 E-Z RIDERSTM	
	without ball-bearing rollers (4 per pack)	\$36.50
Item No. 42903	36" FLAT BACK WHEEL SETS (12 per card)	\$15.00
Item No. 42904	33" FLAT BACK WHEEL SETS (12 per card)	\$15.00
Item No. 44471	14-PIECE <i>E-Z Track</i> ® graduated pier set	\$24.50
Item No. 44472	8-PIECE <i>E-Z TRACK</i> ® TALL PIER SET	\$20.00
Item No. 44498	10' POWER EXTENSION WIRE - RED (1/card)	\$10.50
Item No. 44499	RAIL JOINERS (36/card)	\$7.50
Item No. 44579	E-Z TRACK® CROSSING GATE	\$42.00
Item No. 44595	18-PIECE <i>E-Z TRACK</i> ® GRADUATED	,
	PIER SET (for higher HO elevation & On30 clearances)	\$34.00
Item No. 44598	10' REMOTE SWITCH EXTENSION WIRE - GREEN (1/card)	\$13.00
Item No. 46299	MOTORIZED TURNTABLE	\$160.00
Item No. 99978	E-Z MODEL RAILROADS TRACK PLANNING BOOK	\$26.50
		920.70

PLUG-IN 10' POWER EXTENSION WIRE - RED Item No. 44498 • (1/card)



PLUG-IN 10' REMOTE SWITCH EXTENSION WIRE - GREEN



15" RADIUS CURVED TRACK Item No. 44505 • (4/card)



4 pieces of track make up one third (120°) of a 15" radius circle.



ONE-THIRD SECTION 18" RADIUS CURVED TRACK

HALF SECTION 18" RADIUS CURVED TRACK Item No. 44531 • (4/card)



18" RADIUS CURVED TRACK Item No. 44501 • (4/card)



4 pieces of track make up one third (120°) of an 18" radius circle.

18" RADIUS CURVED RERAILER

Item No. 44529 • (2/card)



18" RADIUS CURVED TERMINAL RERAILER with WIRE

Item No. 44502 • (1/card)



HALF SECTION 22" RADIUS **CURVED TRACK** Item No. 44532 • (4/card)



22" RADIUS CURVED TRACK Item No. 44503 • (4/card)



4 pieces of track make up one quarter (90°) of a 22" radius circle.



26" RADIUS CURVED TRACK Item No. 44519 • (5/card)



5 pieces of track make up one quarter (90°) of a 26" radius circle.



28" RADIUS 18 DEGREE CURVED TRACK Item No. 44506 • (5/card)



5 pieces of track make up one quarter (90°) of a 28" radius circle.

33.25" RADIUS 6 DEGREE CURVED TRACK Item No. 44508 • (4/card)



33.25" RADIUS 12 DEGREE CURVED TRACK Item No. 44509 • (4/card)



33.25" RADIUS 18 DEGREE CURVED TRACK Item No. 44504 • (5/card)



5 pieces of track make up one quarter (90°) of a 33.25" radius circle.

35.50" RADIUS 18 DEGREE CURVED TRACK Item No. 44507 • (5/card)



5 pieces of track make up one quarter (90°) of a 35.50" radius circle.



CONNECTOR ASSORTMENT Item No. 44592 • (10/card)



2 each .75", 1", 1.25", 1.5", and 2" straight pieces per card.

2.25" STRAIGHT TRACK Item No. 44513 • **(4/card)**



3" STRAIGHT TRACK Item No. 44512 • (4/card)



4.50" STRAIGHT TRACK Item No. 44514 • **(4/card)**



9" STRAIGHT TRACK Item No. 44511 • (4/card)



9" STRAIGHT RERAILER Item No. 44528 • (2/card)



9" STRAIGHT TERMINAL RERAILER with WIRE Item No. 44510 • (1/card)



9" POWER TERMINAL with INSULATED GAP Item No. 44597 • (2/card)



For under track power connection and reverse loop operation.

30 DEGREE CROSSING Item No. 44540 • (1/card)



This 30 Degree Crossing is the centerpiece of a basic 'Figure 8'' track configuration. To make a Figure 8 you also need: 21 pieces of 18'' Radius Curved Track and 1 piece 18'' Radius Curved Readius Curved Rerailer.

45 DEGREE CROSSING Item No. 44543 • (1/card)



60 DEGREE CROSSING Item No. 44542 • (1/card)



90 DEGREE CROSSING Item No. 44541 • (1/card)



This 90 Degree Crossing has many useful applications in railroad design. However, if your goal is to make a "Figure 8" layout, you should start with a 30 Degree Crossing.

#4 TURNOUT - LEFT Item No. 44557 • (1/card)



#4 TURNOUT - RIGHT Item No. 44558 • (1/card)



REMOTE TURNOUT - LEFT Item No. 44561 • (1/card)



REMOTE TURNOUT - RIGHT Item No. 44562 • (1/card)



#5 TURNOUT - LEFT Item No. 44565 • (1/card)



#5 TURNOUT - RIGHT Item No. 44566 • (1/card)



#5 WYE TURNOUT Item No. 44569 • (1/card)



#6 TURNOUT - LEFT Item No. 44559 • (1/card)



#6 TURNOUT - RIGHT Item No. 44560 • (1/card)



#6 REMOTE CROSSOVER TURNOUT - LEFT Item No. 44575 • (1/box)



#6 REMOTE CROSSOVER TURNOUT - RIGHT Item No. 44576 • (1/box)



HAYES BUMPERS Item No. 44591 • (2/card)





NICKEL SILVER *E-Z TRACK*® AUTO-REVERSING TRACK SYSTEM

Item No. 44547 • Suggested price: \$182.00

Featuring our electronic auto-reversing *E-Z Track*®, this track set is the perfect solution for point-to-point passenger and freight transit on your layout. A stop time of five to seven seconds allows plenty of time to drop off your cargo or passengers, and a variable speed controller lets you determine the rate of travel. Add-on sections are also available (Item Nos. 44548 & 44549). Then, sit back and enjoy the ride while your town or city comes to life!

- 4 pieces of 9" straight auto-reversing E-Z Track®
- 4 pieces of 18" radius curved auto-reversing E-Z Track®
- 2 pieces of 9" straight E-Z Track®
- 2 Hayes bumpers
- power pack and variable speed controller
- illustrated instructions



ELECTRONIC AUTO-REVERSING NICKEL SILVER *E-Z TRACK*®

Suggested price: \$37.50 each

You can expand your auto-reversing train set or track system with Electronic Auto-Reversing Nickel Silver *E-Z Track®* sections. Available in 9" straight or 18" radius curved sections, this electronically equipped track is specifically designed for the open-end track configuration of our auto-reversing track system, allowing you to go virtually anywhere in your layout.



Note: this track will not operate as reversing track unless it is used in conjunction with train set numbers 00401, 00402, 25016, 25017, or with our autoreversing track system, Item No. 44547



AUTO-REVERSING 9" STRAIGHT

(4 per card) Item No. 44548 AUTO-REVERSING 18" RADIUS CURVED
(4 per card)
Item No. 44549

WHEEL SETS

Suggested price: \$15.00 each



36" FLAT BACK WHEEL SETS(12 per card)
Item No. 42903



33" FLAT BACK WHEEL SETS (12 per card) Item No. 42904



(36 per card)

(36 per card)
Item No. 44499 • Suggested price: \$7.50

E-Z TRACK® PIER SETS



14-PIECE GRADUATED PIER SET Item No. 44471 • Suggested price: \$24.50



8-PIECE TALL PIER SETItem No. 44472 • Suggested price: \$20.00



18-PIECE GRADUATED PIER SET

(appropriate for higher HO elevations and On30 clearances) Item No. 44595 • Suggested price: \$34.00

HO/On30 *E-Z RIDERS*™ with BALL-BEARING ROLLERS (4 per pack)

Item No. 42901 • Suggested price: \$72.50

- for use with locomotive drivers
- full electrical pick-up



HO/On30 *E-Z RIDERS*TM without ball-bearing rollers (4 per pack)

Item No. 42902 • Suggested price: \$36.50

- support roller for use with non-drive wheels
- full electrical pick-up



E-Z TRACK® CROSSING GATE






E-Z MODEL RAILROADS The E-Z TRACK® Planning Guide & Layout Book

Item No. 99978 • Suggested price: \$26.50

With *E-Z Model Railroads*, beginning and advanced modelers can learn how to set up and run a railroad using Bachmann's snap-fit *E-Z Track*® system. From choosing a layout style to wiring and track planning techniques, readers are walked through virtually every step of the design and construction process.

- six in-depth layouts, plus 20 additional layout designs
- tips for beginning to advanced modelers, including weathering and scenery chapters
- 124 color pages



WORLD'S GREATEST HOBBY® FIRST RAILROAD TRACK PACK

It's never been easier to get started in model railroading! Our *World's Greatest Hobby® First Railroad Track Pack* contains all the track you need to build the 4' x 8' layout (shown below) featured in the included DVD, *Building Your First Model Railroad*. Hosted by actor and model railroad enthusiast Michael Gross, the easy-to-follow video will quickly get you on track for fun with the World's Greatest Hobby!

45-piece World's Greatest Hobby® Your First Railroad Track Pack includes:

- World's Greatest Hobby Building Your First Model Railroad DVD, hosted by actor and model railroad enthusiast Michael Gross
- nine 9" straights
- one 9" terminal/rerailer
- one 9" rerailer
- twenty 18" radius curves
- two 3" straights
- two remote turnouts left
- two remote turnouts right
- two Hayes bumpers
- four switch wires (green)
- one terminal wire (red)

Bachmann HO scale E-Z Track® features:

- clear tie spacing
- low-profile spike heads
- modeled from AAR track engineering dimensions







with STEEL ALLOY HO SCALE *E-Z TRACK*° Item No. 44497 • Suggested price: \$145.00



with NICKEL SILVER HO SCALE *E-Z TRACK*® Item No. 44596 • Suggested price: \$190.00

STEEL ALLOY E-Z TRACK® ACCESSORY SET

Item No. 44493 • Suggested price: \$105.00

Railroading fun gets bigger and better with our *E-Z Track® Accessory Set!* Turn a basic 36" circle into a giant over-under "figure 8" layout with a 14-piece graduated pier set and 14 pieces of steel alloy *E-Z Track®*. A motorized Gandy Dancer hand car and assembled lighted station complete the scene, while an illustrated track plan booklet offers additional layout ideas. For use with Bachmann's steel alloy *E-Z Track®*.

Features include:

- 14-piece graduated pier set
- 8 pieces of 18" radius curved steel alloy E-Z Track®
- 6 pieces of 9" straight steel alloy E-Z Track®
- motorized Gandy Dancer hand car
- assembled lighted station
- illustrated track plan booklet



E-Z TRACK® LAYOUT EXPANDER SETS

With the *E-Z Track® Expander Set*, you can add to the track included with our train sets or create new configurations of turnouts, branchlines, and double-track mainlines on your existing railroad. Also, a handy track plan manual included with the *Expander Set* contains ideas to inspire railroad tycoons of all ages. Offered in steel alloy (with black roadbed) or nickel silver (with gray roadbed) versions.

Features include:

- 12 pieces of snap-fit *E-Z Track*®, including 4 pieces of 9" straight, 4 pieces 18" radius curved track, 1 remote turnout left, 1 remote turnout right, and 2 Hayes bumpers
- quick, easy assembly on floors, tables, and carpets without the need for special tools or fasteners
- helpful track plan manual



STEEL ALLOY Item No. 44494 • Suggested price: \$76.00



NICKEL SILVER
Item No. 44594 • Suggested price: \$105.00

Durango & Silverton NEW




an E-Z Track® set

Item No. 24020 • Suggested price: \$175.00

Built originally as a mining line, the scenic value of the Durango & Silverton was quickly recognized in passenger service. After surviving natural disasters, wars, and financial instability, a determined staff (and starring roles in several Hollywood movies) promoted the tourism that ensures the line's survival to this day. Now recognized as a National Historic Landmark and a National Historic Civil Engineering Landmark, the Durango & Silverton continues to provide year-round tourist service. Our N scale Durango & Silverton ready-torun set comes complete with:

- 4-6-0 locomotive and tender with operating headlight
- old-time combine



Super Chief NEW



Item No. 24021 • Suggested price: \$130.00

With the pride and power of a born leader, the mighty Super Chief thunders along the rails. Spearheading the charge is an F7-A diesel locomotive with the Santa Fe's distinctive red and silver "war bonnet" paint scheme. The N scale Super Chief ready-to-run set comes complete with:

- F7-A locomotive with operating headlight
- box car
- steel gondola
- off-center caboose

- 24" circle of nickel silver E-Z Track®, including 11 pieces curved track and 1 curved plug-in terminal rerailer
- power pack and speed controller
- illustrated instruction manual







Spirit of Christmas

an E-Z Track® set

Item No. 24017 • Suggested price: \$190.00

Good things come in small packages. This is certainly true when it comes to the Spirit of Christmas N scale set. Perfect for under-the-tree in a small space and festively decorated for a very Merry Christmas, this ready-to-run set features:

- 0-6-0 steam locomotive and tender
- old-time combine
- two old-time coaches
- 34" x 24" oval of nickel silver E-Z Track® including 11 pieces curved track, 4 pieces straight track, and 1 curved plug-in terminal rerailer
- power pack and speed controller
- illustrated instruction manual









ELECTRIC TRAIN SETS

SCALE

Thunder Valley

an E-Z Track® set

Item No. 24013 Suggested price: \$125.00

The rails rumble and the engine roars as the mighty *Thunder Valley* rounds the bend, hauling freight to destinations far and wide. This train set comes complete with Bachmann's

exclusive *E-Z Track*® snap-fit track and roadbed systems, plus:

- an EMD GP40 diesel locomotive with operating headlight
- steel reefer
- three-dome tank car
- wide-vision caboose
- 24" circle of nickel silver E-Z Track®, including 11 pieces curved track and 1 curved plug-in terminal rerailer
- power pack and speed controller
- illustrated instruction manual







Royal Blue

an E-Z Track® set

Item No. 24018 Suggested price: \$190.00

The *Royal Blue* is truly majestic. This classic train treated the prominent and powerful to first-class service between New York City and Washington, DC at the turn of the last century. Beautiful in

its distinctive cobalt blue, silver, and gold paint scheme, this train is a must for collectors. The *Royal Blue* ready-to-run starter set features:

- an American 4-4-0 steam locomotive and tender
- old-time combine
- two old-time coaches
- 34" x 24" oval of nickel silver *E-Z Track*® including 11 pieces curved track, 4 pieces straight track, and 1 curved plug-in terminal rerailer
- power pack and speed controller
- illustrated instruction manual





Southern Belle

an E-Z Track® set

Item No. 24019 Suggested price: \$190.00

The *Southern Belle* races across the rails against the gleam of the Dixie skies on her way to the next depot. Making sure the freight is delivered on time, this exciting ready-to-run set features:

- an 0-6-0 steam locomotive and tender
- three-dome tank car
- gondola
- boxcar
- off-center caboose
- 34" x 24" oval of nickel silver *E-Z Track*® including 11 pieces curved track, 4 pieces straight track, and 1 curved plug-in terminal rerailer
- 12 telephone poles
- 24 railroad and street signs

- power pack and speed controller
- illustrated instruction manual





The Frontiersman

an E-Z Track® set

Item No. 24006 Suggested price: \$195.00

The early railroads were instrumental in opening vast tracts of American land for settlement and development. Moving people, natural resources, and supplies, steam trains could rightfully be called "Frontiersmen."

Our *Frontiersman* train set comes complete with Bachmann's exclusive *E-Z Track*® snap-fit track and roadbed system, plus:

- an American 4-4-0 steam locomotive and tender
- old-time water tank car
- old-time box car
- old-time gondola
- old-time flat car
- old-time bobber caboose
- 34" x 24" oval of nickel silver E-Z Track® including 11 pieces

curved track, 4 pieces straight track, and 1 curved plug-in terminal rerailer


- power pack and speed controller
- illustrated instruction manual











DEEP-ROCK

SOUTHERN

Explorer

an E-Z Track® set

Item No. 24008 • Suggested price: \$180.00



As a freight train makes its way over the rails, it's a modern explorer of an ever-changing landscape. Each day brings new adventures and new excitement! This *Explorer* train set comes complete with Bachmann's exclusive *E-Z Track®* snap-fit track and roadbed system, plus:

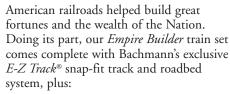
- a powered EMD F9 diesel locomotive with operating headlight
- unpowered "A" unit F9 diesel locomotive
- single-dome tank car
- refrigerator car
- covered hopper
- plug-door box car
- flat car with containers
- off-center caboose

- 34" x 24" oval of nickel silver *E-Z Track*® including 11 pieces curved track, 4 pieces straight track, and 1 curved plug-in terminal rerailer
- 12 telephone poles
- 24 railroad and street signs
- power pack and speed controller
- illustrated instruction manual

Empire Builder

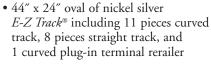
an E-Z Track® set

Item No. 24009 • Suggested price: \$275.00



- a Northern 4-8-4 steam locomotive and tender with operating headlight
- wood reefer

- single-dome tank car
- center-flow hopper
- plug-door box car
- wood stock car
- wood braced gondola
- open quad offset hopper
- off-center caboose



- 12 telephone poles
- 24 railroad and street signs
- power pack and speed controller
- illustrated instruction manual

The Yard Boss

an E-Z Track® set

Item No. 24014 • Suggested price: \$170.00

When there's freight to be moved, there's nothing like the raw power of a steam locomotive to get the job done. Our *Yard Boss* train set comes complete with Bachmann's exclusive *E-Z Track*® snap-fit track and roadbed system, plus:

- an 0-6-0 steam locomotive and tender
- box car
- quad hopper
- wide-vision caboose



- 24" circle of nickel silver E-Z Track® including 11 pieces curved track and 1 curved plug-in terminal rerailer
- power pack and speed controller
- illustrated instruction manual























Street Signs

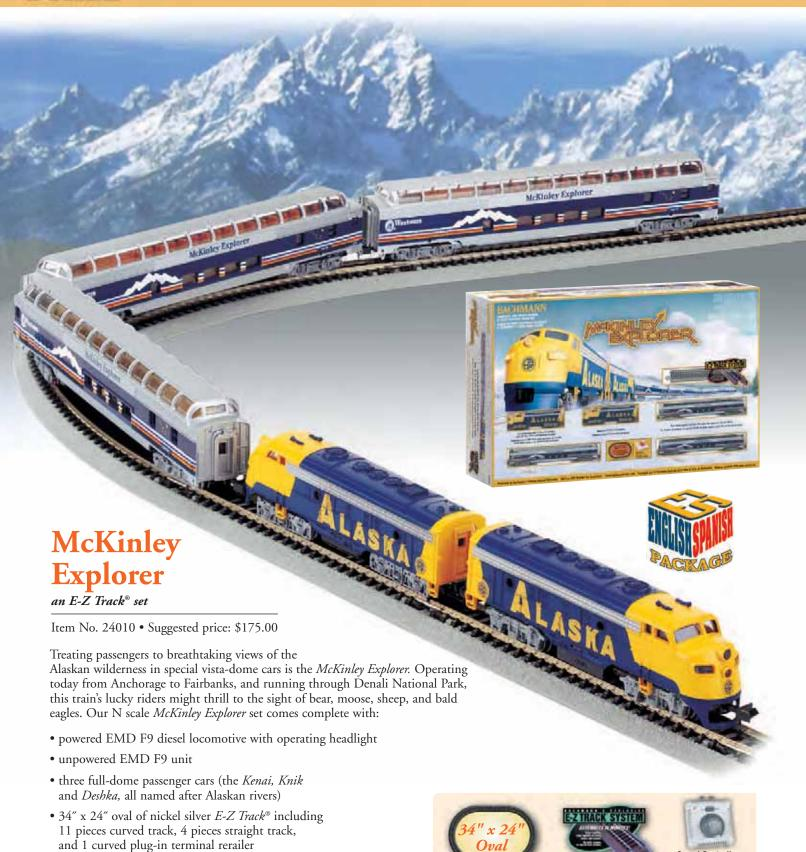








power pack and speed controllerillustrated instruction manual



Speed Controller

BALDWIN 4-6-0 STEAM LOCOMOTIVE (DCC EQUIPPED)

Performs best on 11.25" radius curves or greater.

Suggested price: \$182.00 each

Adding another axle to the 4-4-0 design gave the Ten-Wheeler extra tractive power to haul heavy loads up mountainous terrain, making it a great all-around train for freight and passenger service. This DCC-equipped 4-6-0 with 63" drivers is ready to make the grade in N scale.

Features include:

- DCC-equipped for speed, direction, and lighting
- dual-mode NMRA-compliant decoder
- precision can motor
- die-cast boiler and chassis
- separate domes and stack
- finescale detailing including bell, whistle, and piping
- gear drive
- Walschaert valve gear
- blackened metal wheels
- high-quality traction tires
- detailed backhead
- NMRA wheel profile





PAINTED, UNLETTERED - BLACK Item No. 51451



PAINTED, UNLETTERED - BLACK with RED WINDOWS and WHITE STRIPES Item No. 51452



NEW YORK CENTRAL® #1235 Item No. 51453



SOUTHERN #1006 Item No. 51455





UNION PACIFIC® #1590 Item No. 51454



CHICAGO NORTHWESTERN #237 Item No. 51456



BODY-MOUNTED E-Z MATE® MARK II COUPLERS

STEAM LOCOMOTIVES

NORTHERN 4-8-4 & 52' TENDER with OPERATING HEADLIGHT

Performs best on 11.25" radius curves or greater.

Suggested price: \$150.00



ROCK ISLAND #5113 Item No. 58158



NORTHERN 4-8-4 & HICKEN OIL TENDER with OPERATING HEADLIGHT

Performs best on 11.25" radius curves or greater.

Suggested price: \$150.00



PRAIRIE 2-6-2 & TENDER

Performs best on 11.25" radius curves or greater.

Suggested price: \$95.00 each



UNION PACIFIC® #1836 Item No. 51551



DENVER & RIO GRANDE WESTERNTM (Flying Grande)
Item No. 51589





NEW YORK CENTRAL® #1905 Item No. 51570



PAINTED, UNLETTERED - BLACK with RED WINDOWS and WHITE STRIPES

Item No. 51598

USRA 0-6-0 SWITCHER & TENDER

Performs best on 11.25" radius curves or greater.

Suggested price: \$75.00 each



UNION PACIFIC® Item No. 50551



SANTA FE #3283 Item No. 50552



BALTIMORE & OHIO® #338 Item No. 50562



PENNSYLVANIA Item No. 50564



NEW YORK CENTRAL® Item No. 50570



PAINTED, UNLETTERED - BLACK Item No. 50598

4-4-0 AMERICAN & TENDER

Performs best on 11.25" radius curves or greater.

Suggested price: \$95.00 each



Item No. 11751



BALTIMORE & OHIO® - ROYAL BLUE



UNION PACIFIC® #119 Item No. 51151



GREAT NORTHERN #124 Item No. 11755



CENTRAL PACIFIC "JUPITER" Item No. 51174

N

SCALE

DIESEL LOCOMOTIVES

EMD DD40AX CENTENNIAL (DCC EQUIPPED)

Performs best on 11.25" radius curves or greater.

Suggested price: \$140.00 each

DCC ON BOARD™ locomotives feature dual-mode digital command control decoders enabling operation with a standard DC analog power pack or any NMRA-compliant Digital Command Control system. Speed, direction, and lighting control. *E-Z Mate® II* couplers included.



UNION PACIFIC® #6900 Item No. 62255 UNION PACIFIC® #6910

(not shown) Item No. 62256





UNION PACIFIC® #6919

(not shown) Item No. 62257 UNION PACIFIC® #6942

(not shown) Item No. 62258

EMD GP50 with OPERATING DIRECTIONAL HEADLIGHTS

Performs best on 11.25" radius curves or greater.

Suggested price: \$50.00 each



UNION PACIFIC® Item No. 61251



SOUTHERN Item No. 61254



NORFOLK & WESTERN Item No. 61292



SANTA FE Item No. 61252



NORFOLK SOUTHERN Item No. 61291



WISCONSIN CENTRAL Item No. 61297

EMD GP40 with OPERATING DIRECTIONAL HEADLIGHTS

Performs best on 11.25" radius curves or greater.

Suggested price: \$50.00 each



UNION PACIFIC® Item No. 63551



CHESSIE® SYSTEM Item No. 63559



SANTA FE Item No. 63552



WESTERN MARYLAND® Item No. 63587



CONRAIL Item No. 63556



ALASKA Item No. 63598

EMD GP7 DIESEL (DCC EQUIPPED)

Performs best on 11.25" radius curves or greater.

Suggested price: \$120.00 each





The first General Purpose locomotive, introduced in 1949, the GP7 had the distinctive design and low-cost maintenance features that made EMD's "Geeps" so popular and helped ensure diesel's dominance of the railroads. Bachmann's model includes advanced features such as an NMRA-compliant DCC decoder, LED lighting, and finescale detailing.

Features include:

- DCC-equipped for speed, direction, and lighting
- dual-mode NMRA-compliant decoder
- all-wheel drive
- can motor
- super-quiet drive train
- die-cast chassis
- finescale handrails
- blackened metal wheels
- directional lighting
- NMRA wheel profile
- E-Z Mate® Mark II couplers



PENNSYLVANIA #8542 Item No. 62451



CHESSIE #6411 Item No. 62453



NEW YORK CENTRAL® #5608 Item No. 62455



UNION PACIFIC® #116 (with dynamic brakes) Item No. 62452



BALTIMORE & OHIO® #6414 Item No. 62454



CLINCHFIELD #908 (with dynamic brakes) Item No. 62456



DIESEL LOCOMOTIVES

SCALE

ALCO RS-3 (DCC EQUIPPED)

Performs best on 11.25" radius curves or greater.

Suggested price: \$130.00 each







Introduced in 1950, the all-purpose, 1600-HSP RS-3 diesel locomotive had the stamina and strength for freight and passenger service yet was agile enough for yard work. With its rugged, dependable design, it's no wonder that many of these versatile RS-3 locomotives are still working today on short lines, tourist lines, and hauling freight. Now in N scale, Bachmann's DCC-equipped model adds digital control and versatility to your stable of locomotives.

Features include:

- DCC-equipped for speed, direction, and lighting
- dual-mode NMRA-compliant decoder
- eight-wheel drive

- precision can motor
- dual, precision-balanced brass flywheels
- die-cast chassis
- finescale handrails
- blackened nickel silver wheels
- detailed exhaust stack and fan
- machined brass worm bearings
- prototype-specific headlights
- NMRA wheel profile
- E-Z Mate® Mark II couplers

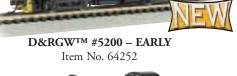


BOSTON & MAINE #1545 Item No. 64251

SOUTHERN #2137

Item No. 64254







PENNSYLVANIA #5604 Item No. 64255



WESTERN MARYLAND® #198

(speed lettering) Item No. 64253



NEW YORK CENTRAL® #8298 Item No. 64256

MDT PLYMOUTH

Performs best on 11.25" radius curves or greater.

Suggested price: \$50.00 each



BETHLEHEM STEEL (not shown) Item No. 60051



SANTA FE #32 Item No. 60052



BURLINGTON #9280 Item No. 60066



INDUSTRIAL - YELLOW Item No. 60089



INDUSTRIAL - RED Item No. 60090

PCC STREETCAR

Performs best on 11.25" radius curves or greater.

Suggested price: \$50.00 each







CINCINNATI Item No. 62991

ST. LOUIS RAILWAYS

Item No. 62994

KANSAS CITY Item No. 62992

TORONTO TRANSIT Item No. 62993





LOS ANGELES (not shown) Item No. 62996



PHILADELPHIA - SEPTA (not shown; red, white & blue) Item No. 62997

BRILL TROLLEY

Performs best on 11.25" radius curves or greater.

Suggested price: \$50.00 each





NEW YORK 3RD AVENUE Item No. 61092





GREEN Item No. 61093



YELLOW #36 Item No. 61098

ROLLING STOCK

85' BUDD AMTRAK PASSENGER CAR with LIGHTED INTERIOR

Suggested price: \$47.00 each



AMFLEET I PHASE II CAFÉ Item No. 14160



AMFLEET I PHASE IV B COACH Item No. 14164



Amira .

AMFLEET I PHASE III CAFÉ Item No. 14161



AMFLEET I ACELA® REGIONAL CAFÉ Item No. 14163

85' FULL-DOME PASSENGER CAR

Suggested price: \$20.00 each




SANTA FE Item No. 74352



AMTRAK Item No. 74355

JACKSON SHARP OPEN-SIDED EXCURSION CARS

Suggested price: \$32.00 each



PAINTED, UNLETTERED GREEN & RED Item No. 19396



PAINTED, UNLETTERED BURGUNDY & BLACK Item No. 19397



PAINTED, UNLETTERED RED & BROWN Item No. 19399



PAINTED, UNLETTERED YELLOW & SILVER Item No. 19398

ACF 50'6" OUTSIDE BRACED SLIDING DOOR BOX CAR

Suggested price: \$20.00 each

Features include:

- operating sliding doors
- 100-ton roller-bearing trucks
- metal wheels
- prototypical graphics



- detailed underframe
- optional tack boards included
- E-Z Mate® Mark II couplers





RAIL BOX Item No. 19651



McCLOUD RIVER Item No. 19652



MIDDLETOWN & NEW JERSEY Item No. 19653



PROVIDENCE & WORCESTER Item No. 19654



CHATTAHOOCHEE Item No. 19655



BURLINGTON NORTHERN Item No. 19656

AAR 40' STEEL BOX CAR



BODY-MOUNTED *E-Z MATE*° MARK II COUPLERS



CHICAGO & ILLINOIS MIDLAND Item No. 17051



NEW HAVEN Item No. 17054



PRR MERCHANDISE SERVICE Item No. 17052



TORONTO, HAMILTON & BUFFALO Item No. 17055



UP - AUTOMATED RAILWAY Item No. 17053



BANGOR & AROOSTOOK Item No. 17056

ROLLING STOCK

40' BOX CAR

Suggested price: \$14.50 each



RUTLAND Item No. 70079



ALTON & SOUTHERN Item No. 70084





WESTERN MARYLAND® Item No. 70087



DENVER & RIO GRANDE WESTERNTM Item No. 70089

50' PLUG-DOOR BOX CAR

Suggested price: \$14.50 each



CHESSIE® SYSTEM Item No. 71059




MILWAUKEE ROAD Item No. 71067



FRISCO Item No. 71075



ERIE LACKAWANNA Item No. 71078



WESTERN MARYLAND® Item No. 71087

50' STEEL REEFER



UNION PACIFIC® Item No. 70951



SANTA FE Item No. 70952



CANADIAN NATIONAL Item No. 70963

ACF 36'6" 10,000-GALLON SINGLE-DOME TANK CAR

Suggested price: \$19.00 each

Features include:

- separate handrails and ladders
- detailed brake rigging, air cylinders, and brake wheel
- body-mounted *E-Z Mate®* Mark II couplers



BODY-MOUNTED E-Z MATE® MARK II COUPLERS



OWENWOOD MOTOR OIL Item No. 17851



SPARTON OIL COMPANY Item No. 17852



FRONTENAC Item No. 17853



TEXACO Item No. 17854



PHILLIPS 66 Item No. 17855



C. F. SIMONIN'S SONS Item No. 17856

40' SINGLE-DOME TANK CAR



Item No. 73481





QUAKER STATE Item No. 73487





TAGOLENE Item No. 73493



Item No. 73486

ROLLING STOCK

HI-CUBE BOX CAR

Suggested price: \$14.50 each



UNION PACIFIC® Item No. 71251



BURLINGTON Item No. 71266



DENVER & RIO GRANDE WESTERN™ Item No. 71289

40' STOCK CAR

Suggested price: \$14.50 each



BALTIMORE & OHIO® Item No. 71562



NORTHERN PACIFIC (Pig Palace) Item No. 71584

56' CENTER-FLOW COVERED HOPPER





NEW YORK CENTRAL® Item No. 70570



LEHIGH VALLEY Item No. 70577



ERIE LACKAWANNA Item No. 70578

CANADIAN 4-BAY CYLINDRICAL GRAIN HOPPER

Suggested price: \$18.50 each

Features include:

- blackened metal wheels
- E-Z Mate® Mark II magnetically operated knuckle couplers



CANADIAN NATIONAL - DEMONSTRATOR Item No. 19151



SASKATCHEWAN - WHEAT HERALD Item No. 19153



CANADIAN NATIONAL Item No. 19163



CANADA GRAIN Item No. 19181



HERITAGE FUND Item No. 19189





SANTA FE Item No. 19152



GOVERNMENT OF CANADA - RED
Item No. 19154



CP RAIL Item No. 19177



GOVERNMENT OF CANADA Item No. 19184



BODY-MOUNTED E-Z MATE® MARK II COUPLERS

ROLLING STOCK

FLAT CAR with LOAD





MAINE CENTRAL with CONTAINER LOAD Item No. 18951



MAINE CENTRAL with CRATED LOAD Item No. 18952



MAINE CENTRAL with PIPE LOAD Item No. 18953



MAINE CENTRAL with STEEL LOAD Item No. 18954



PENNSYLVANIA RAILROAD with CONTAINER LOAD Item No. 18956



PENNSYLVANIA RAILROAD with CRATED LOAD Item No. 18957



PENNSYLVANIA RAILROAD with PIPE LOAD Item No. 18958



PENNSYLVANIA RAILROAD with STEEL LOAD Item No. 18959



SANTA FE with CONTAINER LOAD Item No. 18961



SANTA FE with CRATED LOAD Item No. 18962



SANTA FE with PIPE LOAD Item No. 18963



SANTA FE with STEEL LOAD Item No. 18964



SEABOARD® with CONTAINER LOAD Item No. 18966



SEABOARD® with CRATED LOAD Item No. 18967



SEABOARD® with PIPE LOAD Item No. 18968

FLAT CAR with LOAD (continued)

Suggested price: \$18.00 each



SEABOARD® with STEEL LOAD Item No. 18969



UNION PACIFIC® with CONTAINER LOAD
Item No. 18971



UNION PACIFIC® with CRATED LOAD Item No. 18972



UNION PACIFIC® with PIPE LOAD Item No. 18973



UNION PACIFIC® with STEEL LOAD Item No. 18974



WESTERN MARYLAND® with CONTAINER LOAD Item No. 18976



WESTERN MARYLAND® with CRATED LOAD Item No. 18977



WESTERN MARYLAND® with PIPE LOAD Item No. 18978



WESTERN MARYLAND® with STEEL LOAD Item No. 18979

ACF 40' LOG CAR (diecast)

Suggested price: \$25.00 each



1906 - 1935 VERSION Item No. 18351



1935 - 1960 VERSION Item No. 18352



40' QUAD HOPPER



READING Item No. 73360



CSX® Item No. 73368



NORFOLK & WESTERN Item No. 73392

ROLLING STOCK

52' CENTER-DEPRESSED FLAT CAR





with MISSILE Item No. 71391 • Suggested price: \$22.00



with BOILER
Item No. 71395 • Suggested price: \$20.00



OLIVE DRAB MILITARY with MISSILE Item No. 71396 • Suggested price: \$22.00



DESERT MILITARY with MISSILE Item No. 71397 • Suggested price: \$22.00



with TRANSFORMER Item No. 71398 • Suggested price: \$18.00



with NO LOAD
Item No. 71399 • Suggested price: \$16.50

TRI-LEVEL

Suggested price: \$24.00



89' TRI-LEVEL with AUTOS SANTA FEItem No. 46502



Have a question? You can "Ask the Bach-Man" on our message board at www.bachmanntrains.com!

CRANE & BOOM





250-TON CRANE & BOOM UNION PACIFIC® Item No. 46611



250-TON CRANE & BOOM SANTA FE Item No. 46612



250-TON CRANE & BOOM PAINTED, UNLETTERED Item No. 46698

NORTHEAST STEEL CABOOSE

Suggested price: \$21.00 each



BODY-MOUNTED E-Z MATE® MARK II COUPLERS



READING Item No. 16851



LEHIGH VALLEY Item No. 16852



WESTERN MARYLAND® (speed lettering) Item No. 16853



MAINE CENTRAL Item No. 16854



NORFOLK & WESTERN Item No. 16855



PAINTED, UNLETTERED - CABOOSE RED
Item No. 16856

36' WIDE-VISION CABOOSE



UNION PACIFIC®
Item No. 70751



BURLINGTON NORTHERN Item No. 70753



SANTA FE Item No. 70752



CSX® Item No. 70768





NORFOLK & WESTERN Item No. 70792


PLASTICVILLE® U.S.A. BUILT-UPS







Instant buildings for your railroad! The already-assembled models shown on these pages will add interest and realism to any N scale layout.



AUTO BODY SHOP Item No. 45708 • Suggested price: \$16.50



DRIVE-IN BURGER STANDItem No. 45709 • Suggested price: \$16.50



DRIVE-IN BANKItem No. 45804 • Suggested price: \$16.50



SCHOOL HOUSE with PLAYGROUND EQUIPMENT
Item No. 45807 • Suggested price: \$16.50



FARM HOUSE Item No. 45812 • Suggested price: \$16.50



TWO-STORY HOUSE Item No. 45813 • Suggested price: \$16.50



NEW ENGLAND RANCH HOUSE Item No. 45814 • Suggested price: \$16.50



FACTORY Item No. 45902 • Suggested price: \$18.00



CAR SHOWROOM Item No. 45903 • Suggested price: \$18.00



GAS STATIONItem No. 45904 • Suggested price: \$18.00



PLATFORM STATIONItem No. 45906 • Suggested price: \$18.00



FREIGHT STATIONItem No. 45907 • Suggested price: \$18.00




PASSENGER STATIONItem No. 45908 • Suggested price: \$18.00



CONTEMPORARY HOUSE Item No. 45909 • Suggested price: \$18.00



WATER TANKItem No. 45810 • Suggested price: \$16.50



COUNTRY CHURCHItem No. 45815 • Suggested price: \$16.50



COALING STATIONItem No. 45811 • Suggested price: \$16.50



ELECTRIC DIESEL HORN in OIL TANK Item No. 46901 • Suggested price: \$37.00



STEAM WHISTLE in FREIGHT STATION Item No. 46902 • Suggested price: \$40.00



BLINKING OIL TANK Item No. 46903 • Suggested price: \$23.00



BLINKING BRIDGEItem No. 46904 • Suggested price: \$21.00



BRIDGEItem No. 46905 • Suggested price: \$18.00

ACCESSORIES

SCALE



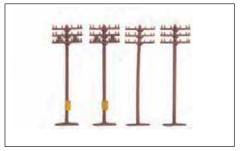
FIGURE SET
Item No. 42502 • Suggested price: \$9.00



CROSSING GATES and SIGNALS (12 pieces)
Item No. 42504 • Suggested price: \$9.00




ANIMAL SETItem No. 42505 • Suggested price: \$9.00



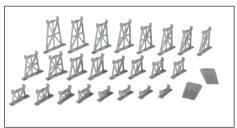
TELEPHONE POLES(12 pieces)
Item No. 42506 • Suggested price: \$9.00



RAILROAD and STREET SIGNS (24 pieces)
Item No. 42513 • Suggested price: \$9.00



ROAD CROSSINGItem No. 42522 • Suggested price: \$9.00



26-PIECE GRADUATED TRESTLE SET(not compatible with E-Z Track®)
Item No. 42523 • Suggested price: \$19.25



DUAL CROSSING GATESItem No. 46720 • Suggested price: \$12.00



Have a question? You can "Ask the Bach-Man" on our message board at www.bachmanntrains.com!

QUARTER SECTION 11.25" RADIUS CURVED TRACK

Item No. 44831 Suggested price: \$8.25 (6/card)



HALF SECTION 11.25" RADIUS CURVED TRACK

Item No. 44821 Suggested price: \$12.50 (6/card)



11.25" RADIUS CURVED TRACK

Item No. 44801 Suggested price: \$12.50 (6/card)



6 pieces of track make up one half (180°) of an 11.25" radius

circle.

11.25" RADIUS TERMINAL RERAILER with WIRE

Item No. 44802 Suggested price: \$6.50 (1/card)



QUARTER SECTION 12.50" RADIUS CURVED TRACK

Item No. 44832 Suggested price: \$9.00 (6/card)



HALF SECTION 12.50" RADIUS CURVED TRACK

Item No. 44822 Suggested price: \$13.00 (6/card)



12.50" RADIUS CURVED TRACK

Item No. 44852 Suggested price: \$16.00 (6/card)



HALF SECTION 14" RADIUS CURVED TRACK

Item No. 44823 Suggested price: \$13.00 (6/card)



14" RADIUS CURVED TRACK

Item No. 44853 Suggested price: \$18.00 (6/card)



QUARTER SECTION 17.50" RADIUS CURVED TRACK

Item No. 44835 Suggested price: \$12.00 (6/card)



HALF SECTION 17.50" RADIUS CURVED TRACK

Item No. 44825 Suggested price: \$13.00 (6/card)



17.50" RADIUS CURVED TRACK

Item No. 44855 Suggested price: \$14.50 (6/card)



QUARTER SECTION 19" RADIUS CURVED TRACK

Item No. 44836 Suggested price: \$8.00 (6/card)



HALF SECTION 19" RADIUS CURVED TRACK

Item No. 44856 Suggested price: \$12.00 (6/card)



19" RADIUS CURVED TRACK

Item No. 44804 Suggested price: \$18.50 (6/card)



6 pieces of track make up one quarter (90°) of a 19" radius circle.

5" STRAIGHT TRACK Item No. 44811 Suggested price: \$12.50 (6/card)



10" STRAIGHT TRACK Item No. 44815 Suggested price: \$21.50 (6/card)



10" STRAIGHT TERMINAL RERAILER with WIRE

Item No. 44820 Suggested price: \$9.25



10" STRAIGHT with UNDER-TRACK **TERMINAL**

Item No. 44897 Suggested price: \$10.00 (1/card)



ASSORTED SECTIONS STRAIGHT TRACK

(two each 4.50", 2.25", and 1.125" per card)
Item No. 44829 Suggested price: \$23.00



ASSORTED SHORT **CONNECTOR SECTIONS**

(two each .75", .875", 1.25", and 1.5" per card) Item No. 44899 Suggested price: \$10.00



30 DEGREE CROSSING

Item No. 44840 Suggested price: \$20.00 (1/card)



45 DEGREE CROSSING

Item No. 44843 Suggested price: \$20.00 (1/card)



60 DEGREE CROSSING

Item No. 44842 Suggested price: \$20.00 (1/card)



90 DEGREE CROSSING

Item No. 44841 Suggested price: \$20.00 (1/card)



All analog turnouts (non-DCC) require AC accessory power supply for operation. The Power Pack and Speed Controller included in our N/HO/On30 train sets (also available separately as Item No. 44212) is equipped with AC accessory terminals.

#4 TURNOUT – LEFT Item No. 44863 Suggested price: \$44.00 (1/card)



#6 TURNOUT – RIGHT Item No. 44860 Suggested price: \$52.00 (1/card)

#4 TURNOUT - RIGHT Item No. 44864 Suggested price: \$44.00 (1/card)



REMOTE TURNOUT - LEFT Item No. 44861 Suggested price: \$26.00 (1/card)



#6 SINGLE CROSSOVER TURNOUT - LEFT



REMOTE TURNOUT - RIGHT Item No. 44862 Suggested price: \$26.00 (1/card)



#6 TURNOUT - LEFT Item No. 44859 Suggested price: \$52.00 (1/card)

#6 WYE TURNOUT Item No. 44869 Suggested price: \$56.00 (1/card)



Item No. 44875 Suggested price: \$99.00 (1/card)



#6 SINGLE CROSSOVER TURNOUT - RIGHT Item No. 44876 Suggested price: \$99.00 (1/card)



HAYES BUMPERS Item No. 44891 Suggested price: \$16.00 (2/card)



BULK NICKEL SILVER/GRAY ROADBED E-Z TRACK® (BY THE CARTON)

Item No. 44880
I1,25" RADIUS CURVED TRACK - BULK (50 pieces per carton)

Item No. 44881
Item No. 44882
I0" STRAIGHT TRACK - BULK (50 pieces per carton)

Item No. 44884
I9" RADIUS CURVED TRACK - BULK (50 pieces per carton)

Item No. 44887
J0" STRAIGHT TRACK - BULK (50 pieces per carton)

Item No. 44887
J0" STRAIGHT TRACK - BULK (25 pieces per carton)

Suggested price: \$96.00 \$96.00 \$150.00 \$100.00 \$335.00

E-Z TRACK® CROSSING GATE

Item No. 44879 • Suggested price: \$36.00





16-PIECE *E-Z TRACK*° **GRADUATED PIER SET** Item No. 44871 • Suggested price: \$22.00



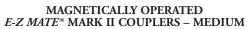
8-PIECE *E-Z TRACK*® **TALL PIER SET** Item No. 44872 • Suggested price: \$18.00

MAGNETICALLY OPERATED E-Z MATE® MARK II COUPLERS with METAL COIL SPRINGS



MAGNETICALLY OPERATED E-Z MATE® MARK II COUPLERS – LONG

(12 coupler pairs per card) Item No. 78501 • Suggested price: \$25.00



(12 coupler pairs per card) Item No. 78502 • Suggested price: \$25.00

MAGNETICALLY OPERATED E-Z MATE® MARK II COUPLERS – SHORT

(12 coupler pairs per card)
Item No. 78503 • Suggested price: \$25.00









MAGNET with BRAKEMAN FIGURE Item No. 78998 • Suggested price: \$5.00



FRICTION BEARING FREIGHT TRUCKS

(without wheels)
12 truck pairs per card
Item No. 42534 • Suggested price: \$42.00



ROLLER BEARING FREIGHT TRUCKS

(without wheels)

12 truck pairs per card Item No. 42535 • Suggested price: \$42.00

NICKEL SILVER E-Z TRACK® **AUTO-REVERSING SYSTEM** (not shown)



Item No. 44847 • Suggested price: \$160.00

Featuring our electronic auto-reversing E-Z Track®, this track set is the perfect solution for point-to-point passenger and freight transit on your layout. A stop time of 5 to 7 seconds allows plenty of time to drop off your cargo or passengers, and a variable speed controller lets you determine the speed of travel. Add-on sections are also available (Item Nos. 44848 & 44849). Then, sit back and enjoy the ride while your town or city comes to life.

The Nickel Silver E-Z Track® Auto-Reversing Track System includes:

- 4 pieces of 5" straight auto-reversing E-Z Track®
- 4 pieces of 11.25" radius curved auto-reversing E-Z Track®
- 2 pieces of 5" straight E-Z Track®
- 2 Hayes bumpers
- power pack and variable speed controller
- illustrated instructions

ELECTRONIC AUTO-REVERSING NICKEL SILVER E-Z TRACK®

You can expand your point-to-point rail system with Electronic Auto-Reversing Nickel Silver E-Z Track®. Available in 5" straight sections or 11.25" radius curved sections, this electronically equipped track is specifically designed for the open-end track configuration of our auto-reversing track system, allowing you to go virtually anywhere in your layout.



AUTO-REVERSING 5" STRAIGHT

(6 per card; not shown) Item No. 44848 • Suggested price: \$37.50



AUTO-REVERSING 11.25" RADIUS CURVED

(6 per card; not shown) Item No. 44849 • Suggested price: \$37.50

Note: this track will not operate as reversing track unless it is used in conjunction with our auto-reversing track system, Item No. 44847

WORLD'S GREATEST HOBBY® FIRST RAILROAD TRACK PACK

Item No. 44896 • Suggested price: \$195.00


It's never been easier to get started in model railroading! Our World's Greatest Hobby® First Railroad Track Pack contains all the track you need to build a 56" x 28" N scale track layout (shown below). Also included is a copy of the DVD, Building Your First Model Railroad. Hosted by actor and model railroad enthusiast Michael Gross, this video features the construction of an HO scale model railroad with hints and tips that apply to every scale. Get on track for fun with the World's Greatest Hobby!







PLASTICVILLE® U.S.A. **BUILT-UPS**



Since 1947, hobbyists and collectors have made *Plasticville** U.S.A. products their structures of choice. Now, in addition to our traditional, easy-to-assemble kits, Bachmann is pleased to offer these pre-assembled Plasticville® U.S.A. buildings.

Plasticville® pieces add character and dimension to your O scale layout. Many buildings and accessories have been added to the Plasticville® line throughout its history, and many are still produced from their original molds. As a fun challenge to collectors, you can collect hundreds of product, color, and packaging variations that have occurred over the years (you can even join the independent Plasticville Collectors Association at plasticvilleusa.org). Whether you're new in town or an established civic leader, Bachmann builds Plasticville® U.S.A. for you. City growth is limited only by your imagination!



TOWN HALL Item No. 45303 • Suggested price: \$56.00





HOBO JUNGLE Item No. 45306 • Suggested price: \$49.00



COALING STATION Item No. 45301 • Suggested price: \$50.00



SPLIT-LEVEL HOUSE Item No. 45302 • Suggested price: \$49.00




SCHOOL HOUSE with PLAYGROUND EQUIPMENT Item No. 45304 • Suggested price: \$49.00




LOADING PLATFORM & CROSSING SHANTY Item No. 45307 • Suggested price: \$49.00





COUNTRY CHURCHItem No. 45308 • Suggested price: \$50.00



SIGNAL BRIDGE Item No. 45309 • Suggested price: \$50.00



TRAILER PARK
with TWO TRAILERS
& FLAG POLE with FLAG
Item No. 45310 • Suggested price: \$52.00




BANK Item No. 45311 • Suggested price: \$48.00



HOSPITAL with FURNITURE
Item No. 45312 • Suggested price: \$52.00



CAPE COD HOUSES
(2 per box)
Item No. 45313 • Suggested price: \$49.00



ROADSIDE STANDItem No. 45314 • Suggested price: \$42.00



APARTMENT BUILDINGItem No. 45315 • Suggested price: \$42.00



HOUSE UNDER CONSTRUCTION Item No. 45316 • Suggested price: \$42.00



COVERED BRIDGEItem No. 45317 • Suggested price: \$42.00



UNION STATIONItem No. 45318 • Suggested price: \$42.00



TURNPIKE INTERCHANGE
Item No. 45601 • Suggested price: \$30.00



WINDMILL with FARM MACHINERY Item No. 45603 • Suggested price: \$24.00



DAIRY BARNItem No. 45602 • Suggested price: \$24.00



FARM OUTBUILDINGS with ANIMALS Item No. 45604 • Suggested price: \$19.50



DINERItem No. 45605 • Suggested price: \$24.00



FROSTY BARItem No. 45606 • Suggested price: \$19.50




SPLIT-LEVEL HOUSEItem No. 45607 • Suggested price: \$30.00



CAPE COD HOUSES(2 per box)
Item No. 45608 • Suggested price: \$24.00



POLICE STATION with POLICE CAR Item No. 45609 • Suggested price: \$24.00



FIRE HOUSE with PUMPER TRUCK, LADDER TRUCK & FIRE CHIEF CAR Item No. 45610 • Suggested price: \$30.00



SCHOOL HOUSE with PLAYGROUND EQUIPMENT Item No. 45611 • Suggested price: \$26.50



TRAILER PARK with 3 TRAILERS & FLAG POLE with FLAG Item No. 45612 • Suggested price: \$24.00





TOWN HALL Item No. 45614 • Suggested price: \$30.00



GREENHOUSE with FLOWERSItem No. 45615 • Suggested price: \$26.50



(new colors; white & blue)

Item No. 45616 • Suggested price: \$24.00



ROADSIDE STANDItem No. 45621 • Suggested price: \$24.00




TWO-STORY HOUSEItem No. 45622 • Suggested price: \$26.50



SIGNAL BRIDGE Item No. 45623 • Suggested price: \$24.00



TRESTLE BRIDGEItem No. 45975 • Suggested price: \$24.00




UNION STATION Item No. 45976 • Suggested price: \$24.00



LOADING PLATFORM & CROSSING SHANTY Item No. 45977 • Suggested price: \$26.50



WATER TOWERItem No. 45978 • Suggested price: \$19.50




COALING STATIONItem No. 45979 • Suggested price: \$26.50




CATHEDRAL Item No. 45981 • Suggested price: \$24.00




APARTMENT BUILDING
Item No. 45980 • Suggested price: \$26.50



LOG CABIN with RUSTIC FENCE Item No. 45982 • Suggested price: \$24.00





HOBO JUNGLE (2 shacks, box car, outhouse) Item No. 45983 • Suggested price: \$24.00




RUSTIC FENCEItem No. 45984 • Suggested price: \$18.50



AIRPORT TERMINALItem No. 45985 • Suggested price: \$26.50



AIRPORT HANGAR with AIRPLANES Item No. 45986 • Suggested price: \$26.50



COVERED BRIDGE Item No. 45992 • Suggested price: \$26.50

Thomas' Christmas Delivery



with international-style hook and loop couplers

Item No. 90087 • Suggested price: \$525.00

Wearing a familiar cap and armed with his trusty snowplow, Thomas hauls two festively decorated cars to bring BIG holiday cheer to one and all. The *Thomas' Christmas Delivery* ready-to-run electric train set includes Thomas the Tank EngineTM (with hat, snowplow and moving eyes), open wagon with presents, coach, 5'4" x 4'3" oval of track (14 pieces), wall pack and speed controller, illustrated instruction manual, and DVD-format video instructions.



Thomas' Eyes Move Side to Side

Move Side to Side





SETS ARE READY TO RUN AND PROTECTED BY BACHMANN'S EXCLUSIVE LIFETIME LIMITED WARRANTY.







Thomas with Annie & Clarabel

with international-style book and loop couplers

Item No. 90068 • Suggested price: \$465.00

Thomas and his loyal coaches Annie and Clarabel are carrying a number of very important passengers and you're invited to join in their adventures! A great way to begin your Large Scale *Thomas & Friends*™ collection, this ready-to-run electric train set



comes complete with Thomas the Tank Engine[™] (with moving eyes), Annie coach, Clarabel coach, 5'4" x 4'3" oval of track (14 pieces), wall pack and speed controller, illustrated instruction manual, and DVD-format video instructions.

Percy and the Troublesome Trucks


with international-style hook and loop couplers

Item No. 90069 • Suggested price: \$465.00

The Troublesome Trucks are needed for a hauling job, and Percy is there to make sure the work gets done without the trucks causing too much mischief! This ready-to-run electric train set comes complete with Percy the Small Engine (with moving eyes), Troublesome Truck #1, Troublesome Truck #2, a 5'4" x 4'3" oval of track (14 pieces), wall pack and speed controller, illustrated instruction manual, and DVD-format video instructions.



Percy' Eyes Move Side to Side



LARGE SCALE THOMAS & FRIENDS™ SEPARATE-SALE LOCOMOTIVES

The locomotives in this section are equipped with moving eyes and international-style hook and loop couplers. Performs best on 4' diameter curves or greater.




THOMAS the TANK ENGINE[™]
(with moving eyes)
Item No. 91401 • Suggested price: \$260.00



PERCY the SMALL ENGINE
(with moving eyes)
Item No. 91402 • Suggested price: \$260.00

SET IS READY TO RUN AND PROTECTED BY BACHMANN'S EXCLUSIVE LIFETIME LIMITED WARRANTY.





LARGE SCALE THOMAS & FRIENDS™ SEPARATE-SALE ROLLING STOCK

The rolling stock in this section is equipped with international-style hook and loop couplers. Performs best on 4' diameter curves or greater.



ANNIE COACH
Item No. 97001 • Suggested price: \$88.00



CLARABEL COACH
Item No. 97002 • Suggested price: \$88.00



EMILY'S COACH
Item No. 97003 • Suggested price: \$95.00



EMILY'S BRAKE COACH Item No. 97004 • Suggested price: \$95.00



TROUBLESOME TRUCK #1
Item No. 98001 • Suggested price: \$88.00



TROUBLESOME TRUCK #2
Item No. 98002 • Suggested price: \$88.00



COAL WAGON with LOAD Item No. 98003 • Suggested price: \$82.00

LARGE SCALE THOMAS & FRIENDS™ SEPARATE-SALE ROLLING STOCK (continued)



SODOR FUEL TANKItem No. 98004 • Suggested price: \$82.00



CARGO CAR Item No. 98006 • Suggested price: \$82.00



(not shown)
Item No. 98008 • Suggested price: \$82.00



S.C. RUFFEY
Item No. 98010 • Suggested price: \$82.00
(HO model shown for illustrative purposes.)



TIDMOUTH MILK TANK
Item No. 98005 • Suggested price: \$82.00



OIL TANK Item No. 98007 • Suggested price: \$82.00



TAR TANK
Item No. 98009 • Suggested price: \$82.00



THOMAS SNOWPLOW
Item No. 92101 • Suggested price: \$25.00

Ringling Bros. and Barnum & Bailey



Item No. 90083 • Suggested price: \$575.00

While many circuses were able to expand in the 1900s because of the efficiency of rail transportation, it was only the merger of Ringling Brothers and Barnum & Bailey in 1919 that created a colossal train of over 90 cars! The world-famous Ringling Bros. and Barnum & Bailey® Circus has joined with Bachmann to let you experience all the excitement of The Greatest Show On Earth® as it travels by rail. This ready-to-run electric train set comes complete with a 4-6-0 steam locomotive (with operating headlight, smoke, and speed-synchronized sound), coal tender, performers' car, elephant stock car, flat car with lion in cage wagon and tiger in cage wagon, 8'2" x 4'3" oval of track (20 pieces), power pack and speed controller, illustrated "Bach-Man" instruction manual, and DVD-format video instructions.



© Feld Entertainment. RINGLING BROS. AND BARNUM & BAILEY and THE GREATEST SHOW ON EARTH are trademarks of and are used under license from Ringling Bros.-Barnum & Bailey Combined Shows, Inc. All rights reserved. www.Ringling.com

Durango & Silverton - Freight

Item No. 90057 • Suggested price: \$425.00

After founding the town of Durango, Colorado in 1880, the Denver & Rio Grande Railway began construction of a rail line the following year that connected their new community to nearby Silverton. Designed primarily to haul gold and silver from the San Juan Mountains, it is estimated that more than \$300 million in precious metals have traveled the line throughout its history.

This *Durango & Silverton Freight* set comes complete with a 4-6-0 steam locomotive (with operating headlight.

with a 4-6-0 steam locomotive (with operating headlight, smoke, and speed-synchronized sound), coal tender, box car, bobber caboose, 5'4" x 4'3" oval of track (14 pieces), power pack and speed controller, illustrated "Bach-Man" instruction manual, and DVD-format video instructions.



ALL SETS ARE READY TO RUN AND PROTECTED BY BACHMANN'S EXCLUSIVE LIFETIME LIMITED WARRANTY. Note: Sound system and passenger car lights (if applicable) require one 9V battery each for operation. Batteries are not included.

Large SCALE







Includes one each lion and tiger as shown in cages on flat car.





Large

SCALE

Silverado

Item No. 90050 • Suggested price: \$500.00

In the years following the Civil War, the wild west offered hope to a recovering nation. The Comstock Lode promised much-needed wealth to help fund the reconstruction of the Union, but a railroad was needed to carry passengers and freight from remote silver mines to the boomtowns that sprang up around them. The Virginia & Truckee Railroad Company answered the call with trains like our Silverado. This readyto-run electric train set comes complete with a 4-6-0 steam locomotive (with operating headlight, smoke, and speed-synchronized sound), tender with wood load, combine with operating door and lighted interior, observation car with lighted interior and drumhead, 8'2" x 4'3" oval of track (20 pieces), power pack and speed controller, illustrated instruction manual, and DVDformat video instructions.



White Pass & Yukon

Item No. 90059 • Suggested price: \$575.00

Born out of the Klondike Gold Rush of the late 19th century, the White Pass & Yukon line has ably handled freight and passenger traffic for more than 100 years. Today, the WP&Y thrives as a heritage railway, allowing tourists close-up views of spectacular Alaskan scenery. This ready-to-run electric train set comes complete with an Anniversary Edition 4-6-0 steam locomotive (with operating headlight, smoke, speed-synchronized sound, metal wheels, siderods, and detail parts), coal tender, coach and observation car with metal wheels, 32 running feet of track that can build up to a giant 12' x 6' oval, engineer and fireman figures, power pack and speed controller, and illustrated instruction manual.




ALL SETS ARE READY TO RUN AND PROTECTED BY BACHMANN'S EXCLUSIVE LIFETIME LIMITED WARRANTY. Note: Sound system and passenger car lights (if applicable) require one 9V battery each for operation. Batteries are not included.

Large

SCALE





The Plainsman

Item No. 90078 • Suggested price: \$425.00

Crossing the plains of the American West was a formidable task in the early days of the nation. Making the journey faster and less dangerous, pioneer wagon trains gave way to the Iron Horse in the 1860s. Our *Plainsman* set represents one of these early travelers of the West and features a Union Pacific® 4-6-0 steam locomotive (with operating headlight, smoke, and speed-synchronized sound), coal tender, stock car, bobber caboose, 5'4" x 4'3" oval of track (14 pieces), engineer and fireman figures, power pack and speed controller, illustrated "Bach-Man" instruction manual, and DVD-format video instructions.



Pennsylvanian

Item No. 90082 • Suggested price: \$500.00

Recognized as "the Standard Railroad of America," the Pennsylvania Railroad earned the distinction of being the largest railroad in the world for much of its 122-year history. Modeled after a typical passenger train of the early twentieth century, the mighty Pennsylvanian serves passengers north, south, east, and west of your imagination. This ready-to-run electric train set comes complete with a PRR green 4-6-0 steam locomotive (with operating headlight, smoke, and speed-synchronized sound), coal tender, Tuscan red coach with lighted interior, observation car with lighted interior and drumhead, 8'2" x 4'3" oval of track (20 pieces), power pack and speed controller, illustrated "Bach-Man" instruction manual, and DVDformat video instructions.



ALL SETS ARE READY TO RUN AND PROTECTED BY BACHMANN'S EXCLUSIVE LIFETIME LIMITED WARRANTY. Note: Sound system and passenger car lights (if applicable) require one 9V battery each for operation. Batteries are not included.





Large

SCALE

instructions.

Tweetsie Railroad

Item No. 90033 • Suggested price: \$525.00


Originally carrying passengers through the Blue Ridge mountains from Johnson City, Tennessee to Boone, North Carolina was the East Tennessee & Western North Carolina Railroad (ET&WNC). Operating today and listed on the National Register of Historic Places, you'll understand this train's nickname when you hear the "Tweetsie's" whistle echoing across the valleys of the Blue Ridge. This Tweetsie Railroad train set comes complete with a 4-6-0 steam locomotive (with operating headlight, smoke, and speed-synchronized sound), coal tender, flat car with logs, box car, combine with operating door and lighted interior, and engineer and fireman figures. Also included are an 8'2" x 4'3" oval of track (20 pieces), power pack and speed controller, illustrated "Bach-Man" instruction manual, and DVD-format video





ALL SETS ARE READY TO RUN AND PROTECTED BY BACHMANN'S EXCLUSIVE LIFETIME LIMITED WARRANTY. Note: Sound system and passenger car lights (if applicable) require one 9V battery each for operation. Batteries are not included.





Beginning construction in the mountains of post-Civil War Tennessee, the East Tennessee and Western North Carolina Railroad Company was known locally as the "Eat Taters and Wear No Clothes" railroad. Narrow gauge operations began in 1881, and after nearly 60 years of operation, developing interstate highway systems and the torrential rains of 1940 worked to bring about the railroad's demise. Following a series of purchases and acquisitions (singing cowboy Gene Autry once owned an ET&WNC

locomotive), the railroad was resurrected in 1956, going on to become one of North Carolina's favorite travel attractions. Our Mountaineer passenger set comes complete with a 4-6-0 steam locomotive (with operating headlight, smoke, and speedsynchronized sound), coal tender, coach with lighted interior, and observation car with lighted interior. The set also includes an 8'2" x 4'3" oval of track (20 pieces), power pack and speed controller, illustrated "Bach-Man" instruction manual, and DVD-format video instructions.

White Christmas® Express

Item No. 90076 • Suggested price: \$510.00

Create a festive scene under your tree with this colorful Yuletide set. With a full head of steam in the boiler, your passengers will be transported on a magical holiday adventure aboard the White Christmas® Express. The White Christmas® Express comes complete with a 4-6-0 steam locomotive (with operating headlight, smoke, and speed-synchronized sound), tender with wood load, combine with operating door and lighted interior, coach car with lighted interior, 8'2" x 4'3" oval of track (20 pieces), power pack and speed controller, illustrated "Bach-Man" instruction manual, and DVD-format video instructions.



Night Before Christmas[™]

Item No. 90037 • Suggested price: \$450.00

Perhaps there is no other gift more fun to find under the Christmas tree than a brand new train. Delivering its promise of magic and delight is the *Night Before Christmas* train set. The *Night Before Christmas* comes complete with a 4-6-0 steam locomotive (with operating headlight, smoke, and speed-synchronized sound), tender with coal load, gondola, bobber caboose, and Santa figure. Also included are a 5'4" x 4'3" oval of track (14 pieces), power pack and speed controller, illustrated "Bach-Man" instruction manual, and DVD-format video instructions.



Large

SCALE



1:20.3 Baldwin Industrial 2-6-0 Mogul Steam Locomotive with Tender

Performs best on 4' diameter curves or greater.

Suggested price: \$325.00 each

Modeled after a standard Baldwin steamer, these locomotives were used for a variety of applications throughout the first half of the 20th century. Ideal for indoor and outdoor railroads, the 2-6-0 Mogul returns to the *Big Haulers*® lineup loaded with many finely detailed prototypical features.

Features include:

- updated lead truck
- polarity switch for operation according to NMRA standards or large scale model railroading practices
- smoke and speed-synchronized sound
- operating front and rear LED lights
- die-cast locomotive chassis, side rods, and valve guides
- metal handrail, grab iron details, and smoke box supports
- metal wheels
- detailed builder's plate
- all-wheel tender pickup
- precision can motor
- separate piping detail
- detailed cab interior with working firebox door



MIDWEST QUARRY & MINING CO. #3
Item No. 91552



COLORADO MINING CO. #2
Item No. 91554



YELLOW PINE LUMBER CO. #19
Item No. 91556



PAINTED, UNLETTERED - BLACK with WHITE PINSTRIPES Item No. 91599



1:20.3 2-4-2 Steam Locomotive

Performs best on 4' diameter curves or greater.

Suggested price: \$360.00 each

Baldwin built the 2-4-2 for domestic use as well as export around the world. The "Lyn" model, named after the Lyn River in Britain, was the only American-manufactured locomotive used by the Southern Railway in England. The 2-4-2 returns to Bachmann's *Big Haulers*® lineup, ready to be equipped with your choice of DCC decoder.

Features include:

- ready for decoder installation of your choice
- metal gearbox
- metal bearings
- all-metal wheels



LYN - SOUTHERN Item No. 91196



PAINTED, UNLETTERED - BLACK Item No. 91197



PAINTED, UNLETTERED - GREEN & BLACK with WHITE PINSTRIPES

Item No. 91199





The "Annie" Is Now Even Better with Metal Gears and an Updated Lead Truck! Anniversary Edition 4-6-0 Steam Locomotive

Performs best on 4' diameter curves or greater.

Suggested price: 425.00 each

With its operating headlight, smoke, and speed-synchronized sound, the 4-6-0 has long served as the backbone of our Large Scale line, providing motive power to Bachmann *Big Haulers*® sets for over two decades. With more than 1 million sold, the 4-6-0 has helped bring the hobby of model railroading to people around the

world. Nicknamed the "Annie" by posters on the "Ask the Bach-Man" message board at www.bachmanntrains.com, we're happy to offer this improved anniversary edition of the 4-6-0 Steam Locomotive with new metal gears and an updated lead truck. Combining these new features with metal siderods, separate piping, and all metal handrails, this 4-6-0 is a locomotive that Mr. Baldwin & Company would be proud to call their own.





DENVER & RIO GRANDE WESTERN™ #178

(Bumble Bee) Item No. 91602



RIO GRANDE SOUTHERN™ #25 Item No. 91603



Anniversary Edition 4-6-0 Steam Locomotive (continued)



SOUTH PACIFIC COAST #22



DENVER & RIO GRANDETM #10



ET & WNC #11 Item No. 91606



PAINTED, UNLETTERED - BLACK Item No. 91607

STREETCARS

Performs best on 4' diameter curves or greater.



OPEN STREETCAR - UNITED TRACTION #2259

(maroon & beige)

With motorman and conductor figures, interior lighting, diode directional headlights, and flip-over seats.

Item No. 93937 • Suggested price: \$180.00



CLOSED STREETCAR - UNITED TRACTION

With motorman and conductor figures, interior lighting, and diode directional headlights. Item No. 93939 • Suggested price: \$180.00



OPEN STREETCAR - UNITED TRACTION #504

(yellow)

With motorman and conductor figures, interior lighting, diode directional headlights, and flip-over seats. Item No. 93938 • Suggested price: \$180.00



CHRISTMAS STREETCAR with SANTA

With Santa Claus motorman and elf conductor figures, interior lighting, and diode directional headlights. Item No. 93941 • Suggested price: \$215.00

HAND CARS

These single, self-propelled cars feature skew-wound motors and all-gear drive. Each car and trailer can be uncoupled if desired. Performs best on 4' diameter curves or greater.



CHRISTMAS HAND CAR

Complete with Santa, two elves, presents, and a candy-stripe crossbuck. Item No. 96241 • Suggested price: \$160.00



HAND CAR with TRAILER - GRAY

Complete with three crew figures and an assortment of separately molded "track gang" tools. Item No. 96201 • Suggested price: \$140.00



HAND CAR with TRAILER - YELLOW

Complete with three crew figures and an assortment of separately molded "track gang" tools.

Item No. 96202 • Suggested price: \$140.00

PASSENGER CARS AND ROLLING STOCK

JACKSON SHARP PASSENGER CARS with TRACK-POWERED LIGHTING

Ride in style! These classic passenger cars feature track-powered interior lighting (except Baggage Car as per prototype) and metal handrails.



COACH "LAKE CHILKOOT"

White Pass & Yukon Item No. 89396 • Suggested price: \$120.00



White Pass & Yukon Item No. 89394 • Suggested price: \$130.00



East Tennessee & Western North Carolina Item No. 89291 • Suggested price: \$120.00



FULL BAGGAGE

East Tennessee & Western North Carolina Item No. 89293 • Suggested price: \$120.00

GONDOLA

Suggested price: \$87.00 each



NEW YORK CENTRAL® Item No. 93705



VICTOR GOLD MINING Item No. 93747



DENVER & RIO GRANDE WESTERNTM Item No. 93718

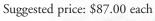


PAINTED, UNLETTERED - BLACK Item No. 93770

ROLLING STOCK

SCALE

HOPPER





SOUTHERN Item No. 98204



with Vulcan trucks
Item No. 98230



PEABODY Item No. 98229



PAINTED, UNLETTERED - RED Item No. 98270

STOCK CAR

Suggested price: \$87.00 each



UNION PACIFIC® Item No. 98101



DENVER & RIO GRANDE WESTERN™ Item No. 98118



RIO GRANDE SOUTHERN Item No. 98142



PENNSYLVANIA Item No. 98114



EAST TENNESSEE & WESTERN NORTH CAROLINA Item No. 98120



All Bachmann Large Scale rolling stock is equipped with metal wheels

ROLLING STOCK

REEFER



SANTA FE Item No. 93202



BERKSHIRE HAM & BACON Item No. 93268

BOX CAR

Suggested price: \$87.00 each



DENVER & RIO GRANDE WESTERNTM



EAST TENNESSEE & WESTERN NORTH CAROLINA Item No. 93320



EAST BROAD TOP Item No. 93330





COLORADO & SOUTHERN Item No. 93324



PENNSYLVANIA RAILROAD (Union Line) Item No. 93368

ROLLING STOCK

TANK CAR

Suggested price: \$94.00 each



WHITE PASS Item No. 93419



TIDEWATER Item No. 93433



GRAMPS Item No. 93445



TEXACO Item No. 93432



QUAKER STATE Item No. 93436



PAINTED, UNLETTERED - BLACK Item No. 93470



All Bachmann Large Scale rolling stock is equipped with metal wheels

1:20.3 LARGE SCALE LOG SKIDDERS



LOG SKIDDER (non-operating) Item No. 92699 • Suggested price: \$66.00



NON-OPERATING LOG SKIDDER and CRATE on 20' LOG CAR Item No. 95699 • Suggested price: \$125.00

LOG CARS

Suggested price: \$87.00 each



FLAT CAR with LOGS (painted, unlettered) Item No. 98470



SKELETON LOG CAR with LOGS Item No. 98490

1:20.3 SCALE 20' FLAT CAR

Suggested price: \$87.00 each





FLORENCE & CRIPPLE CREEK Item No. 95644

ROLLING STOCK

SCALE

1:20.3 SCALE 20' BOX CAR

Suggested price: \$87.00 each



ELY THOMAS LUMBER CO. Item No. 95327



LITTLE RIVER LOGGING CO. Item No. 95355



PAINTED, UNLETTERED - OXIDE RED Item No. 95370

1:20.3 SCALE 20' GONDOLA

Suggested price: \$87.00



VICTOR GOLD MINING Item No. 95747

WOOD ORE CAR

Suggested price: \$87.00



PENNSYLVANIA Item No. 98514

1:20.3 SCALE ORE CARS

Suggested price: \$60.00 each

These side-dump cars feature metal underframes and are packed one to a box.



SIDE-DUMP CAR - BROWN Item No. 92502

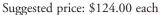



SIDE-DUMP CAR - BLACK Item No. 92503



V-DUMP CAR Item No. 92504

EIGHT-WHEEL CABOOSE with CENTER CUPOLA & INTERIOR





GREAT NORTHERN Item No. 93811





PAINTED, UNLETTERED - OXIDE RED Item No. 93870



BOBBER CABOOSE



DENVER & RIO GRANDE Item No. 93106



EAST BROAD TOP Item No. 93130




ET & WNC Item No. 93120

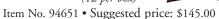



DENVER & RIO GRANDE WESTERN™ Item No. 93148

BRASS TRACK (for indoor and outdoor use)

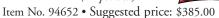
Plastic ties made with ultraviolet stabilizer to preserve them in heat and sunlight.







3' STRAIGHT (12 per box)





4' DIAMETER CURVE

(12 per box)

Item No. 94653 • Suggested price: \$145.00



5' DIAMETER CURVE



Item No. 94654 • Suggested price: \$195.00



8' DIAMETER CURVI

(16 per box)

Item No. 94655 • Suggested price: \$300.00





STAINLESS STEEL HEX SCREWS

(25 per bag) Item No. 94656 • Suggested price: \$8.00





BRASS RAIL JOINERS

(24 per bag)

Item No. 94657 • Suggested price: \$16.50


STEEL ALLOY TRACK (for indoor use only)



MANUAL TURNOUT - LEFT Item No. 94351 Suggested price: \$46.00



MANUAL TURNOUT - RIGHT Item No. 94352 Suggested price: \$46.00



90 DEGREE CROSSING Item No. 94358 • Suggested price: \$55.00

To build a "figure 8" using the 90 degree crossing shown above, the following track sections are required: 4 straight sections - Item No. 94511, and 18 curved sections - Item No. 94501.





Suggested price:



Suggested price:

Item No. 94501 Item No. 94511 **CURVED** (4 pieces per box) **STRAIGHT** (4 pieces per box) \$37.00 \$37.00

Item No. 94601 Item No. 94611

CURVED (50 pieces per carton) **STRAIGHT** (50 pieces per carton)

\$300.00 \$300.00

METAL WHEEL SETS

(4 per card)

Suggested price: \$25.00 each



LARGE 31.0 mm Item No. 92421



SMALL 24.5 mm Item No. 92422

LARGE SCALE E-Z RIDERSTM



with BALL-BEARING ROLLERS (full electrical pick-up; 4 per pack) Item No. 92423 Suggested price: \$73.00



without ball-bearing rollers (full electrical pick-up; 4 per pack) Item No. 92424 Suggested price: \$37.00



A-FRAME BRIDGE Item No. 96229 • Suggested price: \$43.00

TEN-PIECE TRESTLE SET

Item No. 96221 • Suggested price: \$30.00



OPERATING CROSSING GATE

Item No. 96214 • Suggested price: \$57.00





KNUCKLE COUPLERS

ONE PAIR • Item No. 92419 • Suggested price: \$8.00 **SIX PAIRS •** Item No. 92420 • Suggested price: \$27.50



BUMPERS
(2 per box)
Item No. 94690 • Suggested price: \$23.00

FIGURES AND ACCESSORIES

FIGURES

Suggested price: \$9.00 each



CONDUCTOR **SEATED FIGURE** STATION AGENT with HAT & COAT **FOREMAN BRAKEMAN with LANTERN** FIREMAN with SHOVEL

Item No. 92311 Item No. 92312 Item No. 92313 Item No. 92314 Item No. 92315 Item No. 92316



SEATED ENGINEER MOTORMAN with BLUE UNIFORM CONDUCTOR with BLUE UNIFORM POSEABLE MAN with BOWLER HAT POSEABLE MAN with CAP

Item No. 92331 Item No. 92332 Item No. 92333 Item No. 92341 Item No. 92342



WEATHERED LOGS

(6 per pack) Item No. 92201 • Suggested price: \$40.00




CHRISTMAS CROSS-BUCKS

(2 per card) Item No. 92202 • Suggested price: \$11.00



TRACK TOOLS Item No. 92411 • Suggested price: \$9.00



TELEPHONE POLES (12 per pack) Item No. 92200 • Suggested price: \$16.00



Suggested price: \$9.00 each

TWO CHICKEN CRATES SIX MILK CANS (two styles) TWO SMALL SHIPPING CRATES **FOUR BARRELS ONE TRUNK** ONE HAND TRUCK

Item No. 92412 Item No. 92413 Item No. 92415

Item No. 92416 Item No. 92417

Item No. 92418

RESIN BUILDINGS

FALSE-FRONT RESIN BUILDINGS

SceneScapes™ HO scale False-Front Resin Buildings have realistic details and colors to let you add space-saving buildings to your railroad.



(6%" W x 11/8" D x 41/2" H)
Item No. 35001 • Suggested price: \$60.00



(12" W x 3%" D x 6½" H)

Item No. 35003 • Suggested price: \$115.00
(Includes photo background of garage interior)



(7\%" W x 1\%" D x 3\%" H)

Item No. 35005 • Suggested price: \$65.00
(Includes photo background of shop interior)



(6¾" W x 1½" D x 5¾" H) Item No. 35002 • Suggested price: \$70.00



(61/8" W x 2" D x 71/8" H) Item No. 35004 • Suggested price: \$85.00



(10¾" W x 2¼" D x 5½" H)

Item No. 35006 • Suggested price: \$70.00
(Bay 2 and 4 metal roller doors supplied as separate parts)





HO FIGURE SETS

Suggested price: \$10.00 each



WAITING PASSENGERS Item No. 42330



SITTING FIGURES Item No. 42331



STANDING FIGURES Item No. 42332



TRAIN CREW Item No. 42333



WORK CREW Item No. 42334



OLD WEST FIGURES Item No. 42335



PEOPLE AT LEISURE Item No. 42339



TRAIN WORK CREW Item No. 42341



SITTING PASSENGERS Item No. 42342

GRASS MATS AND MINIATURE FIGURES

SCENESCAPES™ GRASS MATS

SceneScapes™ Grass Mats roll out to create an instant base for landscaping and scenery. Reusable and non-shedding with heavy-duty paper backing, these mats are for use with train layouts, model scenes, dioramas, and craft projects.





GRASS MAT - 100"x 50" (covers 4' x 8' sheet of plywood) Item No. 32901 Suggested price: \$24.00



GRASS MAT - 50"x 34" (covers 4' x 2.5' sheet of plywood) Item No. 32902 Suggested price: \$11.50

MINIATURE FIGURES



STROLLING PEOPLE
HO Scale • Item No. 33109
Suggested price: \$10.50

O Scale • Item No. 33159 Suggested price: \$15.00



STANDING PLATFORM PASSENGERS

HO Scale • Item No. 33110 Suggested price: \$10.50

O Scale • Item No. 33160 Suggested price: \$15.00



SEATED PLATFORM PASSENGERS

HO Scale • Item No. 33111 Suggested price: \$10.50

O Scale • Item No. 33161 Suggested price: \$15.00



BUSINESSMEN

HO Scale • Item No. 33112 Suggested price: \$10.50

O Scale • Item No. 33162 Suggested price: \$15.00



MECHANICS

HO Scale • Item No. 33113 Suggested price: \$10.50

O Scale • Item No. 33163 Suggested price: \$15.00



BUILDING SITE ACCESSORIES

HO Scale • Item No. 33114 Suggested price: \$10.50

O Scale • Item No. 33164 Suggested price: \$15.00

MINIATURE FIGURES

MINIATURE FIGURES (continued)



CITY PEOPLE

HO Scale • Item No. 33101 • Suggested price: \$10.50 O Scale • Item No. 33151 • Suggested price: \$15.00



COWS - BLACK & WHITE

HO Scale • Item No. 33103 • Suggested price: \$10.50 O Scale • Item No. 33153 • Suggested price: \$15.00



CONSTRUCTION WORKERS

HO Scale • Item No. 33105 • Suggested price: \$10.50 O Scale • Item No. 33155 • Suggested price: \$15.00



CATS with GARBAGE CAN

HO Scale • Item No. 33107 • Suggested price: \$10.50 O Scale • Item No. 33157 • Suggested price: \$15.00



COWS - BROWN & WHITE

HO Scale • Item No. 33102 • Suggested price: \$10.50
O Scale • Item No. 33152 • Suggested price: \$15.00



POLICE SQUAD

HO Scale • Item No. 33104 • Suggested price: \$10.50 O Scale • Item No. 33154 • Suggested price: \$15.00



MAINTENANCE WORKERS

HO Scale • Item No. 33106 • Suggested price: \$10.50 O Scale • Item No. 33156 • Suggested price: \$15.00



DOGS with FIRE HYDRANT

HO Scale • Item No. 33108 • Suggested price: \$10.50

O Scale • Item No. 33158 • Suggested price: \$15.00

TREES

SCENESCAPES™ TREES

Bring your urban or countryside railroad to life with realistic *SceneScapes*™ trees by Bachmann. Create your own grove or blanket a hillside in dense forest with deciduous and coniferous trees offered in a variety of sizes. Though suitable for all scales, the most common size/scale association is denoted in parentheses after each description (N, HO, or O). Please note the number of trees per box may vary from the photos as shown. The number of trees contained in each box is also indicated in parentheses.

- for use with all train layouts
- realistic colors
- size assortment for added realism



3"- 4" PINE TREES (N)(9 per box)
Item No. 32101
Suggested price: \$14.00

5"- 6" PINE TREES (HO)
(6 per box)
Item No. 32001
Suggested price: \$13.00

8"-10" PINE TREES (O)(3 per box)
Item No. 32201
Suggested price: \$19.00



3"- 4" SPRUCE TREES (N)(9 per box)
Item No. 32104
Suggested price: \$14.00

5"- 6" SPRUCE TREES (HO)(6 per box)
Item No. 32004
Suggested price: \$13.00

8"-10" SPRUCE TREES (O)(3 per box)
Item No. 32204
Suggested price: \$19.00



3"- 4" PINE TREES with SNOW (N)
(9 per box)
Item No. 32102
Suggested price: \$14.00

5"- 6" PINE TREES with SNOW (HO)
(6 per box)
Item No. 32002
Suggested price: \$13.00

8"-10" PINE TREES with SNOW (O)
(3 per box)
Item No. 32202
Suggested price: \$19.00



3"- 4" CEDAR TREES (N)(9 per box)
Item No. 32105
Suggested price: \$14.00

5"- 6" CEDAR TREES (HO)
(6 per box)
Item No. 32005
Suggested price: \$13.00

8"-10" CEDAR TREES (O)
(3 per box)
Item No. 32205
Suggested price: \$19.00



3"- 4" CONIFER TREES (N)
(9 per box)
Item No. 32103
Suggested price: \$14.00

5"- 6" CONIFER TREES (HO)
(6 per box)
Item No. 32003
Suggested price: \$13.00

8"-10" CONIFER TREES (O)
(3 per box)
Item No. 32203
Suggested price: \$19.00



2"- 3" DECIDUOUS TREES (N)

(4 per box)

Item No. 32106

Suggested price: \$14.00

3"- 4" DECIDUOUS TREES (HO)(3 per box)
Item No. 32006
Suggested price: \$14.00

5.5"- 6.5" DECIDUOUS TREES (O)(2 per box)
Item No. 32206
Suggested price: \$19.00



2"- 2.25" WALNUT TREES (N) (4 per box) Item No. 32107 Suggested price: \$14.00

2.5"- 3.5" WALNUT TREES (HO) (3 per box) Item No. 32007

Suggested price: \$14.00

5" WALNUT TREES (O)

(2 per box) Item No. 32207 Suggested price: \$21.00



2.5"- 2.75" ELM TREES (N) (4 per box) Item No. 32108 Suggested price: \$14.00

3"- 4" ELM TREES (HO)

(3 per box) Item No. 32008 Suggested price: \$14.00

5.5" ELM TREES (O)

(2 per box) Item No. 32208 Suggested price: \$21.00



2.5"- 2.75" SYCAMORE TREES (N)

(4 per box) Item No. 32109 Suggested price: \$14.00

3"- 4" SYCAMORE TREES (HO)

(3 per box) Item No. 32009 Suggested price: \$14.00

8" SYCAMORE TREES (O)

(2 per box) Item No. 32209 Suggested price: \$21.00



2.5"- 2.75" ASPEN TREES (N) (4 per box)

Item No. 32110 Suggested price: \$14.00

3"- 4" ASPEN TREES (HO)

(3 per box) Item No. 32010 Suggested price: \$14.00

8" ASPEN TREES (O)

(2 per box) Item No. 32210 Suggested price: \$21.00



2.5"- 2.75" MAPLE TREES (N)

(4 per box) Item No. 32111 Suggested price: \$14.00

3"- 4" MAPLE TREES (HO)

(3 per box) Item No. 32011 Suggested price: \$14.00

8" MAPLE TREES (O)

(2 per box) Item No. 32211 Suggested price: \$21.00



3"- 4" BLUE SPRUCE TREES (N)

(9 per box) Item No. 32112 Suggested price: \$14.00

5"- 6" BLUE SPRUCE TREES (HO)

(6 per box) Item No. 32012 Suggested price: \$13.00

8"-10" BLUE SPRUCE TREES (O)

(3 per box) Item No. 32212 Suggested price: \$19.00



2.25"- 2.5" OAK TREES (N)

(4 per box) Item No. 32113 Suggested price: \$14.00

3"- 3.5" OAK TREES (HO)

(3 per box) Item No. 32013 Suggested price: \$14.00

4.5"-5" OAK TREES (O)

(2 per box) Item No. 32213 Suggested price: \$21.00



2.25"- 2.5" WILLOW TREES (N)

(4 per box) Item No. 32114 Suggested price: \$14.00

3"- 3.5" WILLOW TREES (HO)

(3 per box) Item No. 32014 Suggested price: \$14.00

5"-5.5" WILLOW TREES (O)

(2 per box) Item No. 32214 Suggested price: \$21.00

BULK TREES

Item No. 32153 Item No. 32154 Item No. 32155 Item No. 32156 Item No. 32157 Item No. 32158 Item No. 32159 Item No. 32160

2"-4" PINE TREES with SNOW (N) (36 per bag)
4"-6" PINE TREES with SNOW (HO) (24 per bag)
2"-4" CONIFER TREES (N) (36 per bag)
4"-6" CONIFER TREES (HO) (24 per bag)

2"-4" SPRUCE TREES (N) (36 per bag) 4"-6" SPRUCE TREES (HO) (24 per bag) 2"-4" CEDAR TREES (N) (36 per bag) 4"-6" CEDAR TREES (HO) (24 per bag)

\$39.00 \$39.00 \$39.00 \$39.00 \$39.00 \$39.00 \$39.00

Suggested price:

\$39.00

LANDSCAPING

SCENESCAPES™ WIRE FOLIAGE BRANCHES (60 branches, 1" - 3" inches in length)

Suggested price: \$10.95 each



MEDIUM GREEN Item No. 32644



LIGHT GREEN Item No. 32645



Item No. 32646







SCENESCAPES™ FOLIAGE FIBER

(approximately one square foot)

Suggested price: \$4.95 each



LIGHT GREEN Item No. 32631



MEDIUM GREEN Item No. 32632



DARK GREEN Item No. 32633









SCENESCAPES™ FOLIAGE

(approximately 30 cubic inches)

Suggested price: \$4.95 each



LIGHT GREEN - MEDIUM Item No. 32602

EARLY FALL - MEDIUM Item No. 32611



MEDIUM GREEN - MEDIUM Item No. 32605



DARK GREEN - MEDIUM Item No. 32608



LATE FALL - MEDIUM Item No. 32614





SCENESCAPES™ TURF

(approximately 60 cubic inches)

Suggested price: \$8.95 each



CONIFER GREEN - MEDIUM Item No. 32852



SPRING GREEN - MEDIUM Item No. 32861



FOREST GREEN - MEDIUM Item No. 32855



LIGHT GREEN - MEDIUM Item No. 32864



GRASS GREEN - MEDIUM Item No. 32858







191

LANDSCAPING

SCENESCAPES™ GROUND COVER

(approximately 60 cubic inches)

Suggested price: \$8.95 each



SOIL - FINE Item No. 32801



EARTH - FINE Item No. 32802



EARTH - COARSE Item No. 32803



YELLOW STRAW - FINE Item No. 32806



YELLOW STRAW - COARSE Item No. 32807



MOSS GREEN - COARSE Item No. 32811









Item No. 32804



GOLDEN STRAW - FINE GOLDEN STRAW - COARSE Item No. 32805



BURNT GRASS - FINE Item No. 32808



BURNT GRASS - COARSE Item No. 32809



DARK GREEN - FINE Item No. 32812



DARK GREEN - COARSE Item No. 32813

SCENESCAPES™ TURF BLEND

(approximately 60 cubic inches)

MOSS GREEN - FINE Item No. 32810

Suggested price: \$8.95 each



GREEN - MEDIUM Item No. 32832





EARLY FALL - MEDIUM Item No. 32836



AUTUMN - MEDIUM Item No. 32834



LATE FALL - MEDIUM Item No. 32838







GRAVEL

SCENESCAPESTM GRAVEL

(approximately 350 grams)

Suggested price: \$4.95 each



LIGHT TAN - FINE Item No. 32701



Item No. 32702





LIGHT TAN - COARSE Item No. 32703



GRAY - FINE Item No. 32716



GRAY - MEDIUM Item No. 32717



GRAY - COARSE Item No. 32718



COAL BLACK - FINE Item No. 32719



COAL BLACK - MEDIUM Item No. 32720



COAL BLACK - COARSE Item No. 32721



GRAY BLEND - FINE Item No. 32722



GRAY BLEND - MEDIUM Item No. 32723



GRAY BLEND - COARSE Item No. 32724



DARK GRAY - FINE Item No. 32725



DARK GRAY - MEDIUM Item No. 32726



DARK GRAY - COARSE Item No. 32727



BEIGE MIX - FINE Item No. 32728



BEIGE MIX - MEDIUM Item No. 32729



BEIGE MIX - COARSE Item No. 32730



WHITE MIX - FINE Item No. 32731



WHITE MIX - MEDIUM Item No. 32732



WHITE MIX - COARSE Item No. 32733









E-Z LUBE® AND POWER PACKS

INDIVIDUALLY PACKAGED LUBRICANTS

Suggested price: \$16.00 each



CONDUCTIVE CONTACT LUBE (1 fl oz.) Item No. 99981



HEAVY GEAR OIL (1 fl oz.) Item No. 99983



GREASE (0.5 oz.) Item No. 99982



LIGHT GEAR OIL (1 fl oz.) Item No. 99984

Lubricants for Model Railroading Professionals

For the best care and maintenance of motive power, rolling stock, and track, Bachmann has a full line of premium-grade lubricants. Four *E-Z Lube*® products are offered:

- light gear oil
- heavy gear oil
- heavy duty grease
- conductive contact lubricant

Each of the lubricants has a specific purpose. The light gear oil is for use on all gears, bushings, shafts, and bolsters. It is non-shedding and will not "sling off." The heavy gear oil lubricates for extended periods of time and is formulated for use on motor bushings, bearings, valve gear, side rods, and draft gear boxes. For applications requiring heavier viscosity material, such as Large Scale trains, it's best to use the heavy duty grease. And for superior electric motor maintenance and track cleaning, your choice is the conductive contact lubricant.

With proper maintenance, you can extend the life and enjoyment of your railroad equipment for many, many years. We urge you to establish a sensible maintenance schedule and to use our *E-Z Lube*®

products for professional care.



SMOKE FLUID (4.5 fl oz.) Item No. 00251 Suggested price: \$12.95

POWER PACKS



POWER PACK and SPEED CONTROLLER (appropriate for N, HO, and On30 scale trains; DCC compatible)
Item No. 44212 • Suggested price: \$66.00



LARGE SCALE POWER PACK and SPEED CONTROLLER (appropriate for Large Scale trains; not DCC compatible)

Item No. 44213 • Suggested price: \$79.00


HO Scale • N Scale • On30 Scale • Large Scale



Now that's the way to run a railroad!®

Break the Silence on Your Railroad

Bachmann Trains offers an extensive line of DCC Sound-equipped *Spectrum*® locomotives. Working closely with SoundTraxx®, we're pleased to offer HO, On30, and Large Scale engines equipped with Tsunami® sound technology. Using sounds taken from real locomotives, modelers can add a new level of realism to their railroads with a broad palette of prototypical sound effects and DCC functions. Plus, the dual-mode decoders work on both DC and DCC layouts automatically. So break the silence on your railroad. See the product guide on the following page for the key to our SOUND ON BOARD™ locomotives.



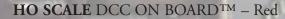
- additional sounds include dynamo, injectors, coupler clank, water stop, and more
- three whistles to choose from in each model
- whistle can be played in real time to create authentic whistle signals
- high-quality 16-bit digital sound
- advanced motor control features including Load Compensation and Silent Drive to provide smooth, quiet operation
- supports all recognized programming methods

Caechum

Since the introduction of our first *Spectrum*® locomotive in 1988, Bachmann has expanded the *Spectrum*® line to include motive power and rolling stock from many eras in N, HO, On30, and Large Scale. As always, the *Spectrum*® philosophy is to produce the highest-quality products at an affordable price. As we expand and vary the *Spectrum*® line, our models continue to change in order to feature the latest model railroading technology. Bachmann currently produces locomotives that are DCC ready, DCC equipped, and DCC sound equipped.

Our DCC ON BOARD™ motive power features dual-mode NMRA-compliant decoders for control of speed, direction and lighting. DCC SOUND ON BOARD™ motive power incorporates Soundtraxx® Tsunami® technology with a 16-bit processor that contains a unique suite of sounds including whistles, bells, chuffs, and much more. New for 2012 are two Sound-Ready DCC-equipped locomotives: the HO B&O EM-1 2-8-8-4 and On30 14-Ton Two-Truck Stearns-Heisler with plug-and-play sound capability. You can add full 16-bit Tsunami® SoundTraxx® sound to these locomotives with the purchase of the companion EM-1 or Stearns-Heisler Sound Module.

To help you distinguish among the various types of *Spectrum*[®] products, we have included color-coded sidebars in this section of the catalog. Below is a list of the product categories and their corresponding color codes.





HO SCALE DCC SOUND ON BOARD™ – Blue



N SCALE DCC ON BOARDTM - Black

Specialis DCC ON BOARD" Specialis

On30 SCALE DCC ON BOARDTM - Green

STATE DCC ON BOARD STATE

On30 SCALE DCC SOUND ON BOARDTM - Brown

SOUND ON BOARD W SOUND

LARGE SCALE DCC SOUND ON BOARDTM - Red

SPUND ON BOARD" (I) SPUND

Dynamis® Sound Commander

Suggested price: \$599.00



Experience the ultimate in digital sound and control with the *Dynamis*[®] Sound Commander set. Everything you need to get started in the world of digital command control is included. Locomotives, turnouts, and accessories can be controlled with the E-Z Command® Dynamis® system that allows the operator total freedom by integrating two-way wireless technology into an advanced digital command control system. Our exclusive *Dynamis*® DCC system lets you control the speed, direction, lighting, and sound functions of the decoder-equipped 2-8-0 steam locomotive featuring authentic sound effects uniquely appropriate to this model. Operator-controlled functions include whistle, bell, chuff, air pump, and more in high-quality 16-bit digital sound. A 56"x 38" oval of nickel silver E-Z Track® with a decoder-equipped turnout and siding will quickly have you performing switching operations like a pro. For DCC operation and Spectrum® quality, the Dynamis® Sound Commander set is sure to please the beginner and serious enthusiast alike.

Features include:

- Baldwin 2-8-0 locomotive with operating headlight and tender
- DCC-equipped for sound, speed, direction, and lighting
- three-dome tank car
- gondola
- box car
- quad hopper
- bobber caboose
- E-Z Command® Dynamis® wireless digital command control system
- 56" x 38" oval of nickel silver E-Z Track® with decoder-equipped turnout and siding. Track set includes 12 pieces curved track, 4 pieces straight track, 1 terminal rerailer, 1 decoder equipped nickel silver E-Z Track® turnout-left, under-track magnet with brakeman figure, and 1 Hayes bumper
- DVD-format and illustrated instruction manuals





Decoder features include:

- authentic sound effects uniquely appropriate to each model
- three whistles to choose from in each model
- · real-time whistle for creating authentic signals
- high-quality 16-bit digital sound
- advanced motor control features, including load compensation and silent drive to provide smooth, quiet operation
- supports all recognized programming methods











CHESAPEAKE & OHIO® Item No. 01401

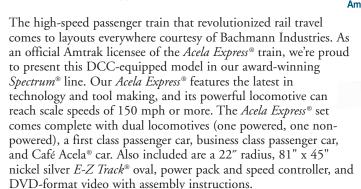


NEW HAVEN Item No. 01402



MAINE CENTRAL Item No. 01403

OCC ON BOARD



A typical Acela Express® consist includes: 2 Locomotives, 1 First Class, 1 Café Acela®, 1 End-Business and 3 Business Class Cars. For separate sale cars, see the listings below.



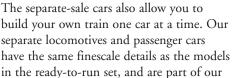


Acela Express[®] Locomotives and Passenger Cars

Performs best on 22" radius curves or greater.

Acela Express® locomotives and passenger cars are available individually. Modelers can accurately duplicate Amtrak's standard eight-car, high-speed commuter train by adding additional passenger cars to the Spectrum® Acela Express® train set.

separate locomotives and passenger cars in the ready-to-run set, and are part of our award-winning Spectrum® series.









DUAL LOCOMOTIVES #2001, 2018

(one powered, one non-powered; choice between rail and pantograph operation) Item No. 81945 • Suggested price: \$265.00



(with lighted interior)

Item No. 89941 • Suggested price: 64.00



FIRST CLASS

(with lighted interior) Item No. 89942 • Suggested price: \$64.00



END-BUSINESS CLASS

(with lighted interior)

Item No. 89944 • Suggested price: \$64.00





Locomotive features:

- DCC-equipped for speed, direction, and lighting
- interior selector switch for choice between rail and pantograph operation
- die-cast gear towers and chassis
- precision motor
- working directional headlights, ditch lights, and markers
- operating doors



Passenger Car features:

- tilting chassis to travel smoothly around curves at high speeds
- flush windows
- lighted interiors
- blackened RP25 wheels
- photo-etched, blackened brass inserts on air ducts
- finescale interior detail, including passenger seats and tables





HHP-8 #651 Item No. 83012

Acela® HHP-8

Performs best on 18" radius curves or greater.

Suggested price: \$240.00 each

Beginning regional service in 2002, high horsepower (HHP-8) locomotives were built to extend the range of Amtrak's fleet of highspeed passenger trains. Our HO scale model of this double-ended powerhouse is equipped with the same proven drive train found in our Acela® locomotive.

Features include:

- DCC-equipped for speed, direction, and lighting
- interior selector switch for choice between rail and pantograph operation
- die-cast gear towers and chassis
- precision motor
- · directional headlights, ditch lights, and markers
- operating doors





380-Ton Schnabel Transformer Car (North American Style)

Performs best on 22" radius curves or greater.

Suggested price: \$275.00 each

The Schnabel car's unique design allows it to carry extremely heavy or oversized loads, such as generators and transformers for power stations, by making the load an element of the car. The two tapered lifting arms that hold the load resemble a bird's beak, which gave the car its name—Schnabel is from the German for "carrying-beak-wagon" (Tragschnabelwagen). Schnabel is a funny name for a seriously powerful freight car.

Features include:

- 16 sets of 125-ton roller-bearing trucks
- prototypically correct 36" metal wheels
- RP25 wheel contours
- 8 span bolsters
- detailed transformer load
- molded hydraulic lines and pumps
- 27.5" long





BLUE & BLACK with GRAY LOAD and BLACK TRUCKS
Item No. 80501



GRAY & BLACK with OXIDE LOAD and BLACK TRUCKS
Item No. 80502



RED & BLACK with GRAY LOAD and SILVER TRUCKS $$\operatorname{Item}$\ No.\ 80503$



ALL PRODUCTS ON THESE PAGES EQUIPPED WITH BODY-MOUNTED E-Z MATE® MARK II COUPLERS

DCC ON BOARD 8

B&O EM-1 2-8-8-4 (Sound Ready)

Performs best on 22" radius curves or greater.

Suggested price: \$465.00 each

Built after World War II restrictions put a limit on new diesel locomotives, the EM-1 was the last steam locomotive class used by the B&O Railroad. This simple articulated engine provided tremendous power at high speeds, making it an ideal hauler of heavy loads through the mountains of West Virginia. The B&O president, Roy B. White, was so impressed after viewing the first one that he exclaimed, "Well, I must say, they have everything!" Bachmann follows in this tradition by presenting a feature-rich DCC-equipped B&O EM-1 2-8-8-4 model, ready for the addition of 16-bit Tsunami® plug-and-play prototypical sound. (Separate-sale Item No. 44951, EM-1 Plug-and-Play Sound Module, required for sound-on-board performance)





Features include:

- DCC-equipped for speed, direction, and lighting
- sound ready with factory-installed speaker
- brass flywheel
- soft white LED headlight and backup light
- metal wheels
- ball-and-socket driveshaft
- separately applied handrails and stanchions
- three-point contacts for electrical pickup in tender
- E-Z Mate® Mark II couplers



BALTIMORE & OHIO® #7600

(single headlight/large dome) Item No. 80401



BALTIMORE & OHIO® #7604

(large dome) Item No. 80403



BALTIMORE & OHIO® #7614

(dual headlight/small dome) Item No. 80402

(large dome) Item No. 80404



PAINTED, UNLETTERED - EARLY SAND DOME

(large) Item No. 80405



EM-1 PLUG-AND-PLAY SOUND MODULE

Item No. 44951 Suggested price: \$119.00

Provides prototypical 16-bit SoundTraxx®Tsunami® sound when plugged into decoder inside Bachmann HO B&O EM-1 2-8-8-4.



PAINTED, UNLETTERED - LATE SAND DOME

(small) Item No. 80406

C&O H-4 2-6-6-2 Articulated Locomotive with Vandy VC12 Tender

Performs best on 22" radius curves or greater.

Suggested price: \$425.00 each

The H-4 was the first engine in a series of over 200 locomotives employed by the C&O railroad which operated more 2-6-6-2 articulated locos than any other railroad in the world. These locomotives were often referred to as "vest pocket articulateds" because they were small yet very powerful.

Features include:

- DCC-equipped for speed, direction, and lighting
- dual-mode NMRA-compliant decoder with 8-pin plug
- · die-cast boiler
- precision motor
- two flywheels
- geared drive
- electrical pickup on drivers
- operating LED headlight
- · finescale metal detail parts, including metal cut levers and separately applied bell, whistle, domes and piping
- detailed cab interior with sliding windows
- RP25 wheel contours
- body-mounted NMRA coupler pockets
- E-Z Mate® Mark II couplers on front and rear

Tender features:

- C&O VC12 Vandy tender
- VC12 truck side frames
- · easy decoder access
- · detailed underframe with brake cylinder
- all-wheel electrical pickup
- hand-tooled coal load
- · detailed coal boards
- metal handrails and finescale rivet detail







PAINTED, UNLETTERED - BLACK Item No. 82621



CHESAPEAKE & OHIO® H-4 #1340

Item No. 82622



CHESAPEAKE & OHIO® H-4 #1397 Item No. 82623



CHESAPEAKE & OHIO® H-4 #1436

Item No. 82624



CHESAPEAKE & OHIO® H-4 #1439

Item No. 82625

USRA Light 2-10-2

Performs best on 22" radius curves or greater.

Suggested price: \$250.00 each



Also known as Santa Fe class locomotives, these brutes were typically employed in drag freight service. Used throughout the United States until the late 1950s, our models are representative of the 2-10-2 as it appeared in the middle- to late-steam era.

Features include:

- DCC-equipped for speed, direction, and lighting
- precision motor
- die-cast boiler
- die-cast frame
- die-cast cylinders
- Southern or Walschaerts valve gear per prototype
- tender style per prototype (with backup light)
- separately applied detail parts
- E-Z Mate® Mark II couplers





CHICAGO & ILLINOIS MIDLAND #603 Item No. 83303



SEABOARD® #2491 Item No. 83311





ALL PRODUCTS ON THESE PAGES EQUIPPED WITH BODY-MOUNTED E-Z MATE® MARK II COUPLERS KANSAS CITY SOUTHERN #220 Item No. 83312

KANSAS CITY SOUTHERN #223

(not shown) Item No. 83313

2-10-0 Russian Decapod

Performs best on 22" radius curves or greater.

Suggested price: \$375.00 each

With the advent of the Bolshevik Revolution in 1917, the Baldwin Locomotive Works was forced to stop shipment of more than one hundred 2-10-0 locomotives originally bound for Czarist Russia. These "orphan" locomotives later found homes with American railroad companies and helped relieve a scarcity of motive power following World War I. Faithful to detail, each roadname of this Spectrum® model has been customized per prototype.

Features include:

- DCC sound-equipped
- dual-mode NMRA-compliant decoder for DCC or DC operation
- operating headlight
- · completely hidden drivetrain
- cog V-belt flywheel drive
- precision motor
- precision balanced brass flywheel
- metal motor bearings
- separately applied stack, domes, and cab
- metal detail parts, including bell, whistle, pop valves, cut levers, handrails, and stanchions
- separate sanding lines
- highly detailed cab interior
- painted crew figures
- siderods blackened per prototype
- rust-colored, magnetically operated E-Z Mate® knuckle couplers in front and rear
- · die-cast, finescale driver spokes

Tender features:

- hand-tooled coal load
- detailed coal boards
- metal handrails
- detailed underframe
- all-wheel electrical pickup

Decoder features include:

- authentic sound effects uniquely appropriate to each model
- three whistles to choose from in each model
- · real-time whistle for creating authentic signals
- high-quality 16-bit digital sound
- advanced motor control features, including load compensation and silent drive to provide smooth, quiet operation
- supports all recognized programming methods





ALL PRODUCTS ON THESE PAGES **EQUIPPED WITH BODY-MOUNTED** *E-Z MATE*® MARK II COUPLERS



NASHVILLE, CHATTANOOGA & ST. LOUIS #952 with CAP STACK Item No. 84305



SUSQUEHANNA #2443 Item No. 84306



ERIE #2464 Item No. 84307



DCC ON BOARD 🚿

K4 4-6-2 Pacific

Performs best on 22" radius curves or greater.

Suggested price: \$225.00 each

Built by the Pennsylvania Railroad in the early 20th century, the K4 4-6-2 Pacifics went through numerous modifications and improvements during their many years of service. The *Spectrum*® Pre-War K4 model is based on a World War I-era prototype and features distinctive "chicken coop" slat pilots, while the Post-War version is equipped with modern pilots.



Features include:

- DCC-equipped for speed, direction, and lighting
- dual-mode NMRA-compliant decoder for DCC or DC operation
- operating headlight
- precision motor
- all-metal chassis
- blackened metal wheels and siderods
- RP25 wheel contours
- die-cast trailing truck
- painted engineer and fireman figures
- metal cut levers
- separately applied parts, including injectors, pump, and piping
- E-Z Mate® Mark II couplers front and rear

POST-WAR with MODERN PILOT

PENNSYLVANIA #3750

(not shown) Item No. 84101

PENNSYLVANIA #1361

Item No. 84102



PRE-WAR with SLAT PILOT

PENNSYLVANIA #5448 Item No. 84103







Baldwin Modern 4-4-0 Locomotive

Performs best on 15" radius curves or greater.

Suggested price: \$475.00 each

Because it was the most widely employed wheel arrangement in this country from the 1880s through the end of the steam era, the 4-4-0 became known as the "American." The original ornate locomotives gave way to Americans with cleaner lines, such as these Baldwin "modern" models. Bachmann has taken the modern 4-4-0 to the next level with features such as an NMRAcompliant 8-pin decoder and Soundtraxx® Tsunami[®] sound technology that lets you enjoy every authentic whistle, bell, chuff, clang, and more in realistic high-quality 16-bit sound.

Features include:

- DCC sound-equipped
- dual-mode NMRA-compliant decoder with 8-pin plug
- cog V-belt drive
- die-cast boiler, chassis, and frame
- operating headlight
- finescale metal detail parts including separately applied bell, whistle, domes, and piping
- detailed backhead
- painted engineer and fireman figures
- RP25 wheel contours
- E-Z Mate® Mark II couplers on front and rear





PAINTED, UNLETTERED (black with graphite smoke box and firebox) Item No. 80126



LOUISVILLE & NASHVILLE #144 Item No. 80127



SOUTHERN #3858 Item No. 80128



SEABOARD® #106 Item No. 80129

Decoder features include:

- authentic sound effects uniquely appropriate to each model
- three whistles to choose from in each model
- real-time whistle for creating authentic signals
- high-quality 16-bit digital sound
- advanced motor control features, including load compensation and silent drive to provide smooth, quiet operation
- supports all recognized programming methods



GREAT NORTHERN #124 Item No. 80130



BALTIMORE & OHIO® #1401 Item No. 80131

DCC ON BOARD

Baldwin Modern 4-4-0 Locomotive

Performs best on 15" radius curves or greater.

Suggested price: \$325.00 each

Because it was the most widely employed wheel arrangement in this country from the 1880s through the end of the steam era, the 4-4-0 became known as the "American." The original ornate locomotives gave way to Americans with cleaner lines, such as these Baldwin "modern" models. Bachmann has taken the modern 4-4-0 to the next level with features such as an NMRA-compliant 8-pin decoder.

Features include:

- DCC-equipped for speed, direction, and lighting
- dual-mode NMRA-compliant decoder with 8-pin plug
- cog V-belt drive
- die-cast boiler, chassis, and frame
- operating headlight
- finescale metal detail parts including separately applied bell, whistle, domes, and piping
- detailed backhead
- painted engineer and fireman figures
- RP25 wheel contours
- E-Z Mate® Mark II couplers on front and rear



PAINTED, UNLETTERED

(black with graphite smoke box and firebox)
Item No. 80101



LOUISVILLE & NASHVILLE #7 Item No. 80102



SOUTHERN #3856 Item No. 80103





BALTIMORE & OHIO® #1400Item No. 80106



ALL PRODUCTS ON THESE PAGES EQUIPPED WITH BODY-MOUNTED E-Z MATE® MARK II COUPLERS



GREAT NORTHERN #121 Item No. 80105



Richmond 4-4-0 American - Modern /

Performs best on 18" radius curves or greater.

Suggested price: \$475.00 each

Before competition with Baldwin and other larger manufacturers forced the hands of smaller locomotive builders to merge and form Alco, the Richmond Locomotive Works offered this "state-of-the-art" 4-4-0 beginning in the early 1900s. Employed in main line and short mixed passenger service until as late as the mid-20th century, this thoroughly modern American was equipped with cutting-edge technology, such as air brakes, knuckle couplers, and a tapered boiler for improved steam efficiency.

Features include:

- DCC sound-equipped
- dual-mode NMRA-compliant decoder with 8-pin plug for DCC or DC operation
- precision motor
- die-cast boiler, chassis, and frame
- cog V-belt drive
- · operating headlight
- all-metal Walschaerts valve gear
- finescale metal detail parts including separately applied bell, whistle, domes, and piping
- · detailed backhead
- painted crew figure
- RP25 wheel contours
- E-Z Mate® Mark II couplers on front and rear



Decoder features include:

- authentic sound effects uniquely appropriate to each model
- three whistles to choose from in each model
- real-time whistle for creating authentic signals
- high-quality 16-bit digital sound
- advanced motor control features, including load compensation and silent drive to provide smooth, quiet operation
- supports all recognized programming methods



SOUTHERN #3854 Item No. 85103





MAINE CENTRAL #83 Item No. 85104



MARYLAND & PENNSYLVANIA #6 with STEEL CAB Item No. 85105



ALL PRODUCTS ON THESE PAGES EQUIPPED WITH BODY-MOUNTED E-Z MATE® MARK II COUPLERS

Richmond 4-4-0 American - Modern

Performs best on 18" radius curves or greater.

Suggested price: \$325.00 each

Before competition with Baldwin and other larger manufacturers forced the hands of smaller locomotive builders to merge and form Alco, the Richmond Locomotive Works offered this "state-of-the-art" 4-4-0 beginning in the early 1900s. Employed in main line and short mixed passenger service until as late as the mid-20th century, this thoroughly modern American was equipped with cutting-edge technology, such as air brakes, knuckle couplers, and a tapered boiler for improved steam efficiency.

Features include:

- DCC-equipped for speed, direction, and lighting
- dual-mode NMRA-compliant decoder with 8-pin plug
- precision motor
- die-cast boiler, chassis, and frame
- cog V-belt drive
- operating headlight
- all-metal Walschaerts valve gear
- finescale metal detail parts including separately applied bell, whistle, domes, and piping
- detailed backhead
- painted crew figure
- RP25 wheel contours
- E-Z Mate® Mark II couplers on front and rear





MARYLAND & PENNSYLVANIA #4 with WOOD CAB Item No. 83403



MARYLAND & PENNSYLVANIA #5 with WOOD CAB Item No. 83404



MARYLAND & PENNSYLVANIA #6 with STEEL CAB Item No. 83405



SOUTHERN Item No. 83406



SEABOARD® Item No. 83408

70-Ton Three-Truck Climax Locomotive

Performs best on 15" radius curves or greater.

Suggested price: \$550.00 each



In 1897, the Climax Manufacturing Company built its first locomotive with three power trucks, which was designated as Class "C." The addition of the third truck allowed the locomotive to go longer distances between water stops and provided greater traction and a more stable engine. This HO version is packed with all the features you would find in larger-scale models plus Soundtraxx® Tsunami® sound technology that lets you enjoy every authentic whistle, bell, chuff, clang, and more in realistic high-quality 16-bit sound.

Features include:

- DCC sound-equipped
- dual-mode NMRA-compliant decoder with 8-pin plug
- die-cast construction
- precision can motor
- all-wheel electrical pickup
- three-gearbox power train for realistic operation
- scale-speed gearing
- · detailed cab interior
- LED headlight and backup light
- separately applied stack, domes, and cab
- separate detail parts, including bell, whistle, pop valves, and handrails
- Walschaerts valve gear
- prototype-specific pumps
- E-Z Mate® Mark II couplers



ALL PRODUCTS ON THESE PAGES EQUIPPED WITH BODY-MOUNTED E-Z MATE® MARK II COUPLERS



Decoder features include:

each model

authentic signals

quiet operation

• supports all recognized programming methods

authentic sound effects uniquely appropriate to each model
three whistles to choose from in

high-quality 16-bit digital soundadvanced motor control features,

including load compensation and

silent drive to provide smooth,

• real-time whistle for creating

PAINTED, UNLETTERED - BLACK Item No. 82926



PAINTED, UNLETTERED - BLACK with RED WINDOWS and WHITE STRIPES

Item No. 82927



MOORE-KEPPEL & CO. #6 Item No. 82928



CASS SCENIC RR #9 Item No. 82929



CLEAR LAKE LUMBER CO. #12 Item No. 82930



CLIMAX #3 (demonstrator)
Item No. 82931

DCC ON BOARD

70-Ton Three-Truck Climax Locomotive

Performs best on 15" radius curves or greater.

Suggested price: \$400.00 each

In 1897, the Climax Manufacturing Company built its first locomotive with three power trucks, which was designated as Class "C." The addition of a third truck allowed the locomotive to go longer distances between water stops and provided greater traction and a more stable engine. This HO version is packed with all the features you would find in larger-scale models.

Features include:

- DCC-equipped for speed, direction, and lighting
- dual-mode NMRA-compliant decoder with 8-pin plug
- die-cast construction
- precision can motor
- all-wheel electrical pickup
- three-gearbox power train for realistic operation
- scale-speed gearing
- detailed cab interior
- LED headlight and backup light
- separately applied stack, domes, and cab
- separate detail parts, including bell, whistle, pop valves, and handrails
- Walschaerts valve gear
- prototype-specific pumps
- E-Z Mate® Mark II couplers



CASS SCENIC RR #9 Item No. 82904



CLIMAX #3 (demonstrator) Item No. 82906



GOODYEAR LUMBER COMPANY #20 Item No. 82909



PAINTED, UNLETTERED - BLACK Item No. 82901



PAINTED, UNLETTERED - BLACK with RED WINDOWS and WHITE STRIPES

Item No. 82902



MOORE-KEPPEL & CO. #6 Item No. 82903



CLEAR LAKE LUMBER CO. #12 Item No. 82905





PAINTED, UNLETTERED - BLACK Item No. 81811



SANTA FE #101 Item No. 81812



UNION PACIFIC® #88 Item No. 81813



MIDWEST QUARRY & MINING CO. #2 Item No. 81814

0-6-0 Saddle Tank Switcher

Performs best on 15" radius curves or greater.

Suggested price: \$145.00 each

A classic Alco locomotive perfect for a variety of industrial and yard switching applications, this 0-6-0 tank locomotive with fuel bunker excels at low-speed operation.

Features include:

- DCC-equipped for speed, direction, and lighting
- dual-mode NMRA-compliant decoder
- precision motor
- operating headlight
- hidden drive train
- low-speed gear box
- precision balanced brass flywheel
- metal motor bearings
- detailed cab interior
- metal detail parts, including bell, whistle, handrails, and stanchions
- painted crew figures
- blackened main and side rods
- rust-colored, magnetically operated *E-Z Mate*® couplers, front and rear



COLORADO MINING CO. #2 Item No. 81815



EMC Gas Electric Doodlebug with Trailer Coach

Performs best on 22" radius curves or greater.

Suggested price: \$225.00 each

The EMC Gas Electric, or "Doodlebug," as it would come to be known, was first manufactured during the Great Depression and provided extremely economical passenger service. In fact, the Doodlebugs kept railroads in the passenger business through World War II and into the 1960s.

Features include:

- DCC-equipped for speed, direction, and lighting
- dual-mode NMRA-compliant decoder
- precision can motor
- flywheel drive
- die-cast gear tower with bronze bearings
- die-cast gear box
- directional headlight
- constant interior lighting
- one-piece die-cast chassis
- Brill trucks
- operating baggage door
- E-Z Mate® Mark II couplers



Trailing car features:

- 72' coach with all new tooling
- LED constant lighting (analog and DCC operation)
- die-cast four-wheel Pullman trucks with all-wheel electrical pickup
- blackened metal wheels with RP25 contours
- E-Z Mate® Mark II couplers





Item No. 81423









UNION PACIFIC® #9356 Item No. 83507



GE Dash 8-40CW

Performs best on 22" radius curves or greater.

Suggested price: \$180.00

This wide-cab style locomotive was originally offered by General Electric as an option for the Dash 8-40C, later becoming the standard for their series of contemporary freight locomotives. We're proud to honor General Electric's high standards with our HO Scale *Spectrum® Dash 8-40CW*.

Features include:

- DCC equipped for speed, direction, and lighting
- dual-mode NMRA-compliant decoder
- die-cast frame
- precision motor
- machined brass flywheels
- directional lighting
- finescale detail parts
- RP25 wheel contours

GE Center-Cab 45-Ton Switcher

Performs best on 9" radius curves or greater.

Suggested price: \$150.00 each



Slow and steady wins the race where switchers are concerned. And with a top speed of 20 miles per hour, the early-phase center-cab 45-Tonner couldn't be beat. Used primarily in private industry and military applications during the 1940s, many *GE* 45-Tonners remain in service today, thanks to a simple and effcient design. Following GE's lead in creating sturdy and reliable switchers, our models will remain in service on your railroad for many years to come.

Features include:

OCC ON BOARD

- DCC-equipped for speed, direction, and lighting
- dual-mode NMRA-compliant decoder
- precision motor
- low-speed gearing
- eight-wheel drive
- die-cast chassis, side rods, and counterweights
- LED headlights
- E-Z Mate® Mark II couplers
- RP25 wheel contours
- painted engineer figure
- designed for aftermarket sound installation



PAINTED, UNLETTERED - YELLOW with BLACK SAFETY STRIPES Item No. 85201



PAINTED, UNLETTERED - BLACK with YELLOW HANDRAILS Item No. 85202





ERIE LACKAWANNA #3610 Item No. 82720

EMD SD45

Performs best on 22" radius curves or greater.

Suggested price: \$130.00

During the 60s and 70s, the race was on among locomotive manufacturers to develop more powerful locomotives for longhaul freight service. Among EMD's entrants into the fray was the "special duty" SD45, a 3600-horsepower prime mover that went on to serve virtually every major railroad. With a V-20 engine and six-axle trucks for superior tractive effort, the SD45 embodied the latest and greatest technological advances of its day. Following EMD's lead in the pursuit of cutting-edge technology, we're proud to offer this Spectrum® locomotive.

- DCC-equipped for speed, direction, and lighting
- dual-mode NMRA-compliant decoder
- die-cast gear towers
- die-cast mainframe
- die-cast underframe
- precision balanced motor and flywheel assembly for quiet operation
- brass, machined flywheels
- RP25 wheel contours



PAINTED, UNLETTERED - RED with YELLOW HANDRAILS Item No. 85203



PAINTED, UNLETTERED - GREEN with YELLOW HANDRAILS Item No. 85204



U.S. ARMY Item No. 85206

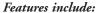


Peter Witt Streetcar

Performs best on 15" radius curves or greater.

Suggested price: \$175.00 each

While serving as Cleveland's Street Railway Commissioner, Peter Witt designed an all-steel, single-operator streetcar that distinguished itself from others of the era by its use of the center door as an exit only. Passengers could pay the waiting motorman as they boarded at the front and exit at the center of the car, an arrangement that reduced stop times, improved schedules, and increased efficiency. Though designed originally for Cleveland, the *Peter Witt Streetcar* went on to service in cities throughout the world from the 1930s until the early 1960s.



- DCC-equipped for speed, direction, and lighting
- dual-mode NMRA-compliant decoder with 8-pin plug for DCC or DC operation
- two-position switch (underside of car) for choice of overhead wire or track pickup
- all-wheel drive
- precision motor with two flywheels
- hidden drive train and electronics
- room for speaker
- die-cast frame and interior
- painted interior with seats
- photo-etched brass safety screen



















SAN FRANCISCO MUNICIPAL RAILWAY Item No. 84610

Single-Truck Birney Safety Streetcar

Performs best on 15" radius curves or greater.


Suggested price: \$190.00 each

These small, light, steel streetcars were designed for one-man operation, which made them a boon to labor-strapped cities during World War I and economical to operate during the Great Depression. Originally called "Safety Cars" to emphasize that they were safe to ride, even without a conductor, they are better known as "Birneys" after their co-designer, Charles O. Birney.


- DCC-equipped for speed, direction, and lighting
- designed for aftermarket sound system installation
- dual-mode NMRA-compliant decoder with 8-pin plug
- two-position switch (underside of car) for choice of overhead wire or track pickup
- precision can motor
- finescale gearing for slow-speed operation
- working trolley poles
- all-wheel drive
- detailed painted interior
- LED lighting







NEW YORK & QUEENS Item No. 80204



PHILADELPHIA Item No. 80201



SACRAMENTO Item No. 80203



THIRD AVENUE RAILWAY SYSTEM (NYC)
Item No. 80205



SPEEDER with WORK CRANE & CART

(couplers not included on front or rear) Item No. 16946

Performs best on 15" radius curves or greater.



BALLAST REGULATOR

(DCC ready) Item No. 16947

Performs best on 15" radius curves or greater.



BALLAST VEHICLE with CRANE

Item No. 16948

Maintenance of Way Vehicles

Suggested price: \$90.00 each

We're pleased to offer these selfpropelled *Maintenance of Way* vehicles. A perfect addition to any post-steam railroad, the vehicles are available in standard safety yellow and are easily customizable.

Features include:

- self-propelled
- precision motor
- die-cast gravel load (per prototype)
- RP25 wheel contours



ALL PRODUCTS ON THIS PAGE EQUIPPED WITH BODY-MOUNTED E-Z MATE® MARK II COUPLERS (unless otherwise noted)





Cityscenes[™] Building Kits

The Cityscenes™ line of Spectrum® building kits offers a dramatic skyline for your diesel- or steam-era railroad. Two skyscrapers, a hotel, department store, variety store, bank, and bus station are all richly detailed and accurately modeled for amazing realism. Now your railroad can reach to the sky with Bachmann's *Cityscenes*™.



AMBASSADOR HOTEL (10" W x 6 %" D x 10½" H)Item No. 88002 • Suggested price: \$105.00



METROPOLITAN BUILDING (6" W x 8" D x 17¾" H) Item No. 88003 • Suggested price: \$105.00



VARIETY STORE $(11\frac{5}{8}" W x 7\frac{1}{2}" D x 6\frac{8}{8}" H)$ Item No. 88004 • Suggested price: \$85.00



BUS STATION (111/8" W x 71/4" D x 3" H) Item No. 88005 • Suggested price: \$75.00



TRADE TOWER (5%" W x 7%" D x 21%" H)Item No. 88007 • Suggested price: \$125.00 Item No. 88008 • Suggested price: \$85.00



SAVINGS & LOAN (5¼" W x 81/8" D x 10" H)



DEPARTMENT STORE(81/8" W x 61/8" D x 71/2" H)

Item No. 88006 • Suggested price: \$95.00

Note: Building dimensions are given as Width x Depth x Height. Measurements do not include building base, signage, fire escapes, overhangs, or ornamentation (if included with buildings). Previous modeling experience recommended.

EMC Gas Electric Doodlebug with Trailer Coach

Performs best on 11.25" radius curves or greater.

Suggested price: \$250.00 each



Becoming popular during the Great Depression, this self-propelled passenger car with an extra baggage section was nicknamed the "Doodlebug." It provided extremely economical commuter and branchline service well into the 1960s.

EMC Gas Electric features include:

- DCC-equipped for speed, direction, and lighting
- dual-mode NMRA-compliant decoder
- precision can motor with flywheel drive
- die-cast gear box
- one-piece die-cast chassis
- die-cast gear tower with bronze bearings
- directional headlight
- constant interior lighting
- Brill trucks
- blackened metal NMRA wheel profile
- magnetically operating
 E-Z Mate[®] Mark II couplers

Trailer coach features include:

- 72' coach with finescale details and interior
- LED constant lighting (analog and DCC operation)
- die-cast four-wheel Pullman trucks with all-wheel electrical pickup



PAINTED, UNLETTERED - PULLMAN GREEN
Item No. 81465



BALTIMORE & OHIO® Item No. 81466



BOSTON & MAINE Item No. 81467



MARYLAND & PENNSYLVANIA Item No. 81468



Item No. 81469



USRA LIGHT 2-10-2

Performs best on 11.25" radius curves or greater.

Suggested price: \$315.00 each

Also known as Santa Fe class locomotives, these brutes were typically employed in drag freight service and used throughout the United States until the late 1950s. Our N scale models are representative of the 2-10-2 as it appeared in the middle- to late-steam era.

Features include:

- DCC-equipped for speed, direction, and lighting
- die-cast boiler
- die-cast frame
- die-cast cylinders
- operating valve gear
- two sets of traction tires
- tender style per prototype (with backup lights)
- separately applied detail parts
- magnetically operating E-Z Mate® Mark II couplers







PAINTED, UNLETTERED - BLACK Item No. 83351



CHICAGO & ILLINOIS MIDLAND #600 Item No. 83352



SOUTHERN #5210 Item No. 83353



Item No. 83354



CANADIAN NATIONAL #4201 Item No. 83355



SEABOARD® #2485 Item No. 83356



KANSAS CITY SOUTHERN #220 Item No. 83357



ALL PRODUCTS ON THESE PAGES **EQUIPPED WITH BODY-MOUNTED** E-Z MATE® MARK II COUPLERS

C&O H-4 2-6-6-2 Articulated Locomotive with Vandy VC12 Tender

Performs best on 11.25" radius curves or greater.

Suggested price: \$325.00 each

The H-4 was the first engine in a series of over 200 locomotives employed by the C&O railroad which operated more 2-6-6-2 articulated locos than any other railroad in the world.

Features include:

- DCC-equipped for speed, direction, and lighting
- dual-mode NMRA-compliant decoder with 6-pin plug
- precision motor
- 12 wheel locomotive electrical pickup
- LED headlight including DCC dimming feature
- accurate details for C&O H-4 prototype locomotives
- separate detail parts, including bell, whistle, pop valves, and handrails
- NMRA wheel profile

DCC ON BOARD

• die-cast lead and trailing trucks

Tender features:

- C&O VC12 Vandy tender
- operating backup light
- metal cut levers
- body mounted coupler pocket
- easy access to decoder
- all-wheel electrical pickup





PAINTED, UNLETTERED - BLACK Item No. 82671



CHESAPEAKE & OHIO® H-4 #1340

Item No. 82672



CHESAPEAKE & OHIO® H-4 #1397 Item No. 82673



CHESAPEAKE & OHIO® H-4 #1436

Item No. 82674



CHESAPEAKE & OHIO® H-4 #1439 Item No. 82675

Norfolk & Western Class J 4-8-4 Locomotive

Performs best on 11.25" radius curves or greater.

The Class J 4-8-4 was the last mainline steam locomotive to run in the United States. The popularity of our HO version of this model inspired us to offer this locomotive to N scale modelers.

Features include:

- DCC ready
- die-cast boiler, underframe, and tender frame
- precision motor
- separately applied detail parts and laser-cut exterior detailing
- die-cast finescale driver spokes
- dummy knuckle couplers, front and rear





NORFOLK & WESTERN CLASS J #611 (1950s - 60s) Item No. 82153 • Suggested price: \$185.00



RAILFAN #611 with AUXILIARY TENDER (1980s - 90s) Item No. 82154 • Suggested price: \$200.00

USRA 4-8-2 Light Mountain

Performs best on 11.25" radius curves or greater.

Suggested price: \$200.00 each

Inspired by our HO version of the model and equipped with many of the same details found on our award-winning N scale 2-8-0 Consolidation, we're moving mountains in N scale with this *Spectrum® USRA 4-8-2 Light Mountain*.

Features include:

- DCC ready
- precision motor
- metal motor and driver axle bearings
- operating headlight
- separately applied stack, domes, and cab
- completely hidden drive train
- gear drive
- traction tires
- metal tender wheels with pickup
- E-Z Mate® Mark II couplers
- detailed cab interior
- separate sanding lines
- separate detail parts, including bell, whistle, pop valves, and handrails
- builder's plate
- die-cast, finescale driver spokes



PAINTED, UNLETTERED - BLACK Item No. 81651



UNION PACIFIC® #7012 Item No. 81661



NASHVILLE, CHATTANOOGA & ST. LOUIS® #555



BODY-MOUNTED

E-Z MATE® MARK II COUPLERS

Baldwin 2-8-0 Consolidation

Performs best on 11.25" radius curves or greater.

Suggested price: \$225.00 each

In the tradition of our HO scale 2-8-0, this N scale Consolidation comes with many of the same details found on its award-winning predecessor in this DCC-equipped version.

- DCC-equipped for speed, direction, and lighting
- precision motor
- metal motor and driver axle bearings
- operating headlight
- separately applied stack, domes, and cab
- completely hidden drive train
- gear drive
- metal wheels under tender with pickup
- separate sanding lines
- separate detail parts, including bell, whistle, pop valves, and handrails
- builder's plate





UNION PACIFIC® #725 (black & silver) Item No. 84551



WESTERN MARYLAND® #754 "FIREBALL" Item No. 84552



SANTA FE #2514 Item No. 84553



CHESAPEAKE & OHIO® #705 Item No. 84554



F7 A & B Units (both powered)

Performs best on 11.25" radius curves or greater.

Suggested price: \$125.00 each

Built by General Motors in the early 1950s, the F7 is one of the most recognizable locomotives of the diesel age. During its peak of popularity, the F7 outsold all locomotives from all other builders combined! Often referred to as "covered wagons" or "bulldogs," this locomotive was used for all railroad operations, including first class passenger service. Run throughout North America, many F7s are still in use today.

- precision motor (both A & B units)
- pillow block bearings in gear towers
- operating headlight in A-unit
- teardrop windows
- die-cast chassis
- all-wheel pickup
- NMRA wheel profile



NEW YORK CENTRAL® #1723, #2448 Item No. 81261



PENNSYLVANIA #9652, #9667B Item No. 81262



SOUTHERN PACIFICTM #6443, #8292 "BLACK WIDOW"
Item No. 81263





UNION PACIFIC® #9218 Item No. 85053



NORFOLK SOUTHERN #8654 Item No. 85055



CSX[®] #**7592** Item No. 85059



CONRAIL #6025 Item No. 85072

GE Dash 8-40C

Performs best on 11.25" radius curves or greater.

Suggested price: \$150.00 each

Developed in the early 1980s, the *Dash 8-40C* embodied General Electric's desire to take the lead in modern locomotive design, with the first mass-produced, 4000-horsepower locomotive. The *Dash 8-40C* employed the day's state-of-theart computer and mechanical technology to earn its reputation for fast and reliable service on railroads throughout the United States. Incorporating today's cutting-edge model railroading technology, we're pleased to offer this premium *Spectrum*® locomotive.

Features include:

- DCC ready
- two piece die-cast main frame
- all-wheel pickup
- precision motor
- dual machined brass flywheels
- white LED lighting
- finescale detail parts
- NMRA wheel profile

Some HO scale versions of our N scale diesel locomotives are shown on these pages for illustration purposes.



GE 70-Ton Diesel



Performs best on 7" radius curves or greater.

Suggested price: \$130.00 each

Promoted as "middleweight power with a heavyweight punch," the GE 70-Ton Diesel was an economical and efficient choice for branchline, short line, and industrial switching duties. This champ now has all its power packed into an N scale version.

- DCC-equipped for speed, direction, and lighting
- dual-mode NMRA-compliant decoder
- 8-wheel drive
- precision can motor
- die-cast chassis
- front and rear metal cut levers
- NMRA wheel profile
- E-Z Mate® Mark II couplers



BODY-MOUNTED E-Z MATE®
MARK II COUPLERS



PAINTED, UNLETTERED - RED Item No. 82052



PAINTED, UNLETTERED - YELLOW & BLACK Item No. 82054



LOUISVILLE & NASHVILLE® #98 Item No. 82056



PAINTED, UNLETTERED - BLACK Item No. 82051



PAINTED, UNLETTERED - GREEN Item No. 82053



SOUTHERN PACIFIC™ #5101 Item No. 82055



BETHLEHEM STEEL Item No. 82057

GE 44-Ton Switcher

Performs best on 9" radius curves or greater.

Suggested price: \$120.00 each



Following in the footsteps of the HO engine that marked the beginning of our *Spectrum*® line more than 20 years ago, we're pleased to again raise the bar for N scale model railroading with this locomotive. Technology has finally caught up with our vision of what an N scale 44-Tonner should be, allowing us to bring you this exceptionally detailed DCC-equipped model.

Features include:

- DCC-equipped for speed, direction, and lighting
- dual-mode NMRA-compliant decoder
- eight-wheel drive
- precision motor
- LED headlights
- scale 33" wheels with NMRA wheel profile
- non-operating dummy knuckle couplers





BALTIMORE & OHIO® Item No. 81854



BOSTON & MAINE (Minuteman) Item No. 81857



U.S. ARMY Item No. 81859

Some HO scale versions of our N scale diesel locomotives are shown on this page for illustration purposes.



PAINTED, UNLETTERED - YELLOW Item No. 81851



PAINTED, UNLETTERED - RED & YELLOW Item No. 81852



PENNSYLVANIA Item No. 81853



NEW HAVEN Item No. 81855



DENVER & RIO GRANDE WESTERNTM Item No. 81858



Peter Witt Streetcar

Performs best on 9" radius curves or greater.

Suggested price: \$165.00 each

This distinctive streetcar with its innovative exit-only center door boasts superfine detailing with realistic LED headlights and backup lights.

- DCC-equipped for speed, direction, and lighting
- dual-mode NMRA-compliant decoder
- eight-wheel drive
- precision can motor
- LED headlights and backup lights
- hidden drive train and electronics
- photo-etched brass safety screen







TORONTO Item No. 84651



CHICAGO SURFACE LINES Item No. 84652



BROOKLYN & QUEENS TRANSIT Item No. 84653



BALTIMORE TRANSIT CO. Item No. 84654



LOS ANGELES RAILWAY Item No. 84655



ST. LOUIS RAILWAYS Item No. 84656

Chesapeake & Ohio® Vanderbilt Tender

Suggested price: \$42.00

Designed to carry a greater capacity than its typical contemporaries, the Vanderbilt tender was used by railroads across the country.

Features include:

- DCC ready
- backup light (where applicable)
- die-cast frame

- drawbar compatible with many popular brands
- NMRA wheel profile



NEW HAVEN Item No. 89454

USRA Short Tender

Suggested price: \$46.00 each

Features include:

- DCC ready
- die-cast frame
- drawbar compatible with many popular brands
- NMRA wheel profile



BALTIMORE & OHIO[®] Item No. 89552



UNION PACIFIC® Item No. 89553



SOUTHERN PACIFICTM Item No. 89554

USRA Medium Tender

Suggested price: \$46.00 each

- DCC ready
- die-cast frame
- drawbar compatible with many popular brands
- NMRA wheel profile



PAINTED, UNLETTERED Item No. 89751



BALTIMORE & OHIO® Item No. 89753



WESTERN MARYLAND (fireball) Item No. 89752



MAINE CENTRAL Item No. 89754

USRA Long Tender

Suggested price: \$42.00 each

Features include:

- DCC ready
- die-cast frame
- drawbar compatible with many popular brands
- NMRA wheel profile



USRA Slope Back Tender

Suggested price: \$46.00 each

Features include:

- die-cast frame
- drawbar compatible with many popular brands
- NMRA wheel profile



PAINTED, UNLETTERED Item No. 89651



NEW YORK CENTRAL® Item No. 89652



PENNSYLVANIA Item No. 89653



BALTIMORE & OHIO® Item No. 89654



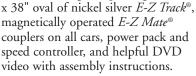
Have a question? You can "Ask the Bach-Man" on our message board at www.bachmanntrains.com!

Home for the Holidays

an E-Z Track® set with E-Z Mate® couplers

Item No. 25021 • Suggested price: \$375.00

Welcoming family and friends to share the holidays is one of life's most cherished pleasures. This festively decorated ready-to-run train set carries passengers ever closer to home as it travels around your Christmas tree or holiday layout. *Home for the Holidays* comes complete with a 2-6-0 steam locomotive with operating headlight and coal tender, three lighted passenger cars, 56"





Santa's Express

an E-Z Track® set with E-Z Mate® couplers

Item No. 25019 • Suggested price: \$375.00

The crisp sound of a distant train whistle can be heard drifting on the frosty winter winds. *Santa's Express* is making its trek from the North Pole with a delivery of holiday cheer for children everywhere! *Santa's Express* includes a 2-6-0 steam locomotive with operating headlight and coal tender, combine with lighted interior, coal hopper, gondola, 56" x 38" oval of nickel silver *E-Z Track**, magnetically operated *E-Z Mate** couplers on all cars, power pack and speed controller, and helpful DVD video with assembly instructions.









um











Rocky Mountain Express

an E-Z Track® set with E-Z Mate® couplers

Item No. 25020 • Suggested price: \$395.00

Incorporated in 1898, the Colorado and Southern would acquire several smaller railroads to operate in Colorado along four narrow gauge lines until highways were built that could access the rugged terrain. Our Rocky Mountain Express set recalls the C&S trains that climbed the scenic Colorado peaks as the essential haulers for

historic towns such as Black Hawk, Silver Plume, and Gunnison. This ready-to-run train set includes a 2-6-0 locomotive with operating headlight and coal tender, gondola, reefer, tank car, caboose, 56" x 38" oval of nickel silver E-Z Track®, magnetically operated E-Z Mate® couplers on all cars, power pack and speed controller, and helpful DVD video with assembly instructions.




Village Street Car Set -Christmas

with electronic auto-reversing nickel silver E-Z Track®

Item No. 25017 • Suggested price: \$225.00

Our Village Street Car Set features an electronic auto-reversing E-Z Track® system that's the perfect solution for point-to-point passenger transit on your layout. A stop time of five to seven seconds allows plenty of time for O scale shoppers and travelers to board, and a variable speed controller lets you determine the rate of travel. Then, sit back and enjoy the ride while your town or city comes to life!

- street car with headlights and lighted interior
- variable speed control
- 4 pieces of 18" radius curved, auto-reversing E-Z Track®
- 3 pieces of 9" straight, auto-reversing E-Z Track®
- 1 piece of straight E-Z Track® with attached station house
- 1 Hayes bumper
- illustrated instruction manual











ELECTRONIC AUTO-REVERSING NICKEL SILVER *E-Z TRACK*®

Suggested price: \$37.50 each

You can expand your auto-reversing train set or track system with Electronic Auto-Reversing Nickel Silver *E-Z Track®* sections. Available in 9-inch straight or 18-inch radius curved sections, this electronically equipped track is specifically designed for the open-end track configuration of our auto-reversing track system, allowing you to go virtually anywhere in your layout.



Note: this track will not operate as reversing track unless it is used in conjunction with train set numbers 00401, 00402, 25016, 25017, or with our autoreversing track system, Item No. 44547



AUTO-REVERSING 9" STRAIGHT (4 per card)
Item No. 44548

AUTO-REVERSING 18" RADIUS CURVED
(4 per card)
Item No. 44549

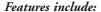
On30 — O SCALE NARROW GAUGE TRAINS THAT RUN ON HO TRACK

T-Boiler Two-Truck Shay

Performs best on 18" radius curves or greater.

Suggested price: \$499.00 each

Our *T-Boiler, Two-Truck Shay* steam locomotive is inspired by the 14-ton locomotives commonly used on late 19th to mid-20th century logging railroads. Showing "backwoods ingenuity," these Shays were often customized to meet the needs of individual railroads. Each version of our On30 Shay has many features unique per roadname.



- DCC sound-equipped
- die-cast construction
- metal valve gear
- precision motor
- operating headlight
- separate metal detail parts
- sheet metal, vertical wood, or raised wood panel cab per prototype
- *E-Z Mate*® Mark II couplers, front and rear





Decoder features include:

- authentic sound effects uniquely appropriate to each model
- three whistles to choose from in each model
- real-time whistle for creating authentic signals
- high-quality 16-bit digital sound
- advanced motor control features, including load compensation and silent drive to provide smooth, quiet operation
- supports all recognized programming methods



(black with white pinstripes)
Item No. 28502



ALL PRODUCTS ON THESE PAGES EQUIPPED WITH BODY-MOUNTED E-Z MATE® MARK II COUPLERS



PAINTED, UNLETTERED - TWO PANEL WOOD CAB (black)

Item No. 28503

T-Boiler Two-Truck Shay

Performs best on 18" radius curves or greater.

Suggested price: \$325.00 each

Our *T-Boiler, Two-Truck Shay* steam locomotive is inspired by the 14-ton locomotives commonly used on late 19th to mid-20th century logging railroads. Showing "backwoods ingenuity," these Shays were often customized to meet the needs of individual railroads. Each version of our On30 Shay has many features unique per roadname.

- DCC ready
- die-cast construction
- metal valve gear
- precision motor
- operating headlight
- separate metal detail parts
- sheet metal, vertical wood, or raised wood panel cab per prototype
- *E-Z Mate*® Mark II couplers, front and rear





MIDWEST QUARRY & MINING CO. Item No. 25661





DCC ON BOARD 8

14-Ton Two-Truck Stearns-Heisler

(Sound Ready)

Performs best on 15" radius curves or greater.

Suggested price: \$419.00 each

The Stearns-Heisler continues our collection of geared steam locomotives along with our On30 Shay and Climax. This 14-ton two-truck locomotive was an early Heisler, manufactured from the late 1890s. This is a DCC-equipped model with all the fine detailing you expect from our *Spectrum*® line, along with 16-bit *Tsunami*® plug-and-play sound capability. (Separate-sale Item No. 44953, Stearns-Heisler Plug-and-Play Sound Module, required for sound-on-board performance.)

Features include:

- DCC-equipped for speed, direction, and lighting control
- sound ready with factory-installed speaker
- dual-mode NMRA-compliant decoder
- die-cast construction
- all gear drive
- · enclosed gearbox
- metal driveshafts and heavy-duty universals
- prototypical powered trucks
- constant soft white LED lighting
- choice of three stacks included
- contoured wheel spokes per prototype
- blackened brass railings
- E-Z Mate® Mark II couplers







COLORADO MINING CO. #4
Item No. 28801



PAINTED, UNLETTERED - BLACK Item No. 28802



PAINTED, UNLETTERED -BLACK with WHITE PINSTRIPES and RUNNING BOARD STRIPES Item No. 28803



PAINTED, UNLETTERED -BLACK with RED WINDOWS, WHITE RUNNING BOARD STRIPES, and WHITE TIRES Item No. 28804



STEARNS-HEISLER PLUG-AND-PLAY SOUND MODULE

Item No. 44953 Suggested price: \$119.00

Provides prototypical 16-bit SoundTraxx® Tsunami® sound when plugged into decoder inside Bachmann On30 Stearns-Heisler.



GREENBRIER & BIG RUN #5
Item No. 28805



MIDWEST QUARRY & MINING CO. #4
Item No. 28806

2-6-6-2 Articulated Locomotive with Tender

Performs best on 18" radius curves or greater.

Suggested price: \$575.00 each

Our On30 2-6-6-2 is the first accurately scaled and detailed model of an articulated engine in this scale. It is based on a 30-inch Baldwin Locomotive Works design and includes many optional parts so you can customize the locomotive to suit your own layout.

Locomotive features include:

- DCC sound-equipped
- dual-mode NMRA-compliant decoder with 8-pin plug
- dual flywheel drive
- die-cast twin idler gear boxes
- operates on 18" radius curves
- detailed cab with sliding windows
- detailed backhead with seat boxes
- E-Z Mate® Mark II couplers

Tender features include:

- operating LED backup light
- easy access to decoder
- die-cast underframe
- accurate long wheel base per prototype







GREENBRIER & BIG RUN LUMBER CO. #42 Item No. 28703



POCAHONTAS LUMBER CO. #40 Item No. 28704



Decoder features include:

- authentic sound effects uniquely appropriate to each model
- three whistles to choose from in each model
 real-time whistle for creating
- real-time whistle for creating authentic signals
- high quality 16-bit digital sound
- advanced motor control features, including load compensation and silent drive to provide smooth, quiet operation
- supports all recognized programming methods



COLORADO MINING CO. #48 Item No. 28706

2-6-6-2 Articulated Locomotive with Tender

Performs best on 18" radius curves or greater.

Suggested price: \$425.00 each

Our On30 2-6-6-2 is the first accurately scaled and detailed model of an articulated engine in this scale. It is based on a 30-inch Baldwin Locomotive Works design and includes many optional parts so you can customize the locomotive to suit your own layout.

Locomotive features include:

- DCC-equipped for speed, direction and lighting
- dual-mode NMRA-compliant decoder with 8-pin plug
- dual flywheel drive
- die-cast twin idler gear boxes
- operates on 18" radius curves
- detailed cab with sliding windows
- detailed backhead with seat boxes
- E-Z Mate® Mark II couplers

Tender features include:

- operating LED backup light
- easy access to decoder
- die-cast underframe
- accurate long wheel base per prototype



GREENBRIER & BIG RUN LUMBER CO. #41 Item No. 28757



POCAHONTAS LUMBER CO. #42

Item No. 28760



MIDWEST QUARRY & MINING CO. #43 Item No. 28761



COLORADO MINING CO. #46

Item No. 28762



PAINTED, UNLETTERED - BLACK with RED & WHITE TRIM Item No. 28798



PAINTED, UNLETTERED - BLACK Item No. 28799



ALL PRODUCTS ON THESE PAGES EQUIPPED WITH BODY-MOUNTED E-Z MATE® MARK II COUPLERS

Baldwin Forney 2-4-4 Steam Locomotive

Performs best on 18" radius curves or greater.

Suggested price: \$500.00





INSIDE FRAME PAINTED, UNLETTERED Item No. 25499



Following stints with several prominent railroads and locomotive manufacturers, Matthias N. Forney went to work for the Illinois Central Railroad in 1861, where he designed and patented the first of the "Forney" type locomotives. Characterized by a trailing truck positioned under the coal bunker/water tank, Forney designs integrated the locomotive and fuel bunker on one frame, allowing for smooth operation in tight curves. Ideal for fast-paced railroad operation, Forneys were produced by many locomotive manufacturers to serve urban elevated railroads and narrow gauge short lines during the middle to late steam era. This Baldwin Forney 2-4-4 is an inside frame version.

Features include:

- DCC sound-equipped
- dual-mode NMRA-compliant decoder for DCC or DC operation
- die-cast frame and boiler
- vestibule cab with operating doors and interior detail
- · precision motor
- operating LED headlight
- separately applied detail parts

Decoder features include:

- authentic sound effects uniquely appropriate to each model
- three whistles to choose from in each model
- real-time whistle for creating authentic signals
- high-quality 16-bit digital sound
- advanced motor control features, including load compensation and silent drive to provide smooth, quiet operation
- supports all recognized programming methods

Baldwin Outside Frame 2-8-0 Consolidation

Performs best on 22" radius curves or greater.

Suggested price: \$300.00

Manufactured throughout the first half of the 20th century, this versatile 30-inch gauge locomotive was used domestically and abroad in freight, industrial, and passenger service. Our DCC-equipped 2-8-0 also includes wood load, coal load, oil bunker and two stack styles (onion and tapered).



- DCC-equipped for speed, direction, and lighting
- dual-mode NMRA-compliant decoder for DCC or DC operation
- precision motor

- die-cast chassis, boiler, and tender frame
- see-through clearance under boiler
- operating headlight
- separately applied detail parts



Baldwin Forney 2-4-4 Steam Locomotive

Performs best on 18" radius curves or greater.

Suggested price: \$325.00 each

Following stints with several prominent railroads and locomotive manufacturers, Matthias N. Forney went to work for the Illinois Central Railroad in 1861, where he designed and patented the first of the "Forney" type locomotives. Characterized by a trailing truck positioned under the coal bunker/water tank, Forney designs integrated the locomotive and fuel bunker on one frame, allowing for smooth operation in tight curves. Ideal for fast-paced railroad operation, Forneys were produced by many locomotive manufacturers to serve urban elevated railroads and narrow gauge short lines during the middle to late steam era. Two examples are our Baldwin Forney 2-4-4, offered in inside and outside frame versions.

- DCC-equipped for speed, direction, and lighting
- dual-mode NMRA-compliant decoder for DCC or DC operation
- die-cast frame and boiler
- vestibule cab with operating doors and interior detail
- precision motor
- operating LED headlight
- separately applied detail parts







INSIDE FRAME - SANDY RIVER & RANGELY LAKE Item No. 25477



OUTSIDE FRAME - PAINTED, UNLETTERED Item No. 25478



INSIDE FRAME - PAINTED, UNLETTERED Item No. 25479



COLORADO MINING CO. Item No. 25962



Baldwin 4-6-0 Steam Locomotive

Performs best on 18" radius curves or greater.

Suggested price: \$499.00 each

Along with its 4-4-0 cousin, the 4-6-0 configuration was one of the most common wheel arrangements offered by locomotive manufacturers. The combination of speed and traction made 4-6-0s suitable for both freight and passenger service, and nearly every railroad used them. Our On30 locomotives are based on stock models from Baldwin's narrow gauge catalog.

Features include:

- DCC sound-equipped
- dual-mode NMRA-compliant decoder with 8-pin plug
- flywheel drive
- idler gear box
- die-cast frame, boiler, and cab
- machined, blackened wheels
- wood cab and steel cab versions
- additional die-cast detail parts
- easy-to-install options, including three headlight/backup light styles (oil, acetylene, electric), three stack styles (cap, Rushton, tapered), and three fuel loads

(wood, coal, oil) included with each model

• E-Z Mate® Mark II couplers

Decoder features include:

- authentic sound effects uniquely appropriate to each model
- three whistles to choose from in each model
- real-time whistle for creating authentic signals
- high-quality 16-bit digital sound
- advanced motor control features, including load compensation and silent drive to provide smooth, quiet operation

• supports all recognized programming methods





PAINTED, UNLETTERED with STEEL CAB BLACK with RED WINDOWS & WHITE TRIM Item No. 28901



PAINTED, UNLETTERED with WOOD CAB and FLUTED DOMES - BLACK Item No. 28902



PAINTED, UNLETTERED with STEEL CAB - BLACK Item No. 28903



ET&WNC #12 with STEEL CAB BLACK with RED WINDOWS & WHITE PINSTIPES Item No. 28904



ET&WNC #14 with STEEL CAB GREEN with GOLD LINING & RED WINDOWS Item No. 28905



GREENBRIER & BIG RUN LUMBER CO. #32 with STEEL CAB Item No. 28906



ALL PRODUCTS ON THESE PAGES EQUIPPED WITH BODY-MOUNTED E-Z MATE® MARK II COUPLERS

SCALE

Baldwin 4-6-0 Steam Locomotive

ON BOARD

Performs best on 18" radius curves or greater.

Suggested price: \$399.00 each

Along with its 4-4-0 cousin, the 4-6-0 configuration was one of the most common wheel arrangements offered by locomotive manufacturers. The combination of speed and traction made 4-6-0s suitable for both freight and passenger service, and nearly every railroad used them. Our On30 locomotives are based on stock models from Baldwin's narrow gauge catalog.

Features include:

- DCC-equipped for speed, direction, and lighting
- dual-mode NMRA-compliant decoder with 8-pin plug
- flywheel drive
- idler gear box
- die-cast frame, boiler, and cab
- machined, blackened wheels
- wood cab and steel cab versions
- additional die-cast detail parts
- easy-to-install options, including three headlight/backup light styles (oil, acetylene, electric), three stack styles (cap, Rushton, tapered), and three fuel loads (wood, coal, oil) included with each model
- E-Z Mate® Mark II couplers





GREENBRIER & BIG RUN LUMBER CO. with STEEL CAB

Item No. 28657



ET&WNC #12 with STEEL CAB GREEN with GOLD LINING & RED WINDOWS Item No. 28670



ET&WNC #11 with STEEL CAB BLACK with RED WINDOWS Item No. 28671



PAINTED, UNLETTERED with WOOD CAB and FLUTED DOMES - BLACK Item No. 28697



PAINTED, UNLETTERED with STEEL CAB - BLACK Item No. 28696



PAINTED, UNLETTERED with STEEL CAB - BLACK with RED WINDOWS & WHITE TRIM Item No. 28698

Inside Frame 4-4-0 American Steam Locomotive Suggested price: \$375.00 each



Performs best on 18" radius curves or greater.

Not only was the 4-4-0 configuration the best-selling wheel arrangement of all steam locomotives, it was the longest running as well, first appearing in the late 1830s and seeing service until the end of the steam era. The 4-4-0 was a multipurpose locomotive that was stable, quick on rough track, and easy to maintain. As a result, more than 80,000 Americans were built for railroads of all gauges. Painted and striped "as delivered," our model is based on Baldwin designs for 30-inch railroads, with multiple-style accessory features that allow modelers to customize their locomotive.

Features include:

- DCC-equipped for speed, direction, and lighting
- dual-mode NMRA-compliant decoder with 8-pin plug for DCC or DC operation
- die-cast cab, boiler, frame, lead truck, drivers, and tender frame
- · completely hidden precision motor with flywheel and reduction gear box for scale speed operation
- room for speaker

S DCC ON BOARD

- · wood cab and steel cab versions
- wood load, coal load, and oil bunker, plus two stack styles (tapered and cap) included with all versions
- two easily interchangeable pilot styles (footboard and road), plus two lead truck styles (spoked and solid) included with all versions
- photo-etched brass fuel bunker extensions for larger loads
- E-Z Mate® Mark II couplers, front and rear



PAINTED, UNLETTERED - BLACK with RED CAB WINDOWS, GOLD PINSTRIPES & LINING (1890s Wood Cab & Oil Headlight) Item No. 28302



PAINTED, UNLETTERED - BLACK with GRAPHITE SMOKE & FIRE BOX, RED CAB WINDOWS, BRASS TRIM (1890s Wood Cab & Oil Headlight)

Item No. 28303



PAINTED, UNLETTERED - BLACK with RED CAB WINDOWS, WHITE TRIM

(1910 – 1920s Steel Cab & Electric Visor Headlight) Item No. 28305



PAINTED, UNLETTERED - BLACK with RED CAB WINDOWS, WHITE PINSTRIPES (1910 – 1920s Steel Cab & Electric Visor Headlight) Item No. 28306



Outside Frame Modern 4-4-0 Steam Locomotive



Performs best on 18" radius curves or greater.

Suggested price: \$375.00 each

The prototype that inspired our On30 locomotive was a later model 4-4-0 design built at the end of the steam era. Painted and striped "as delivered," modelers can customize their locomotive with their own lettering and multiple-style accessory features.

Features include:

- DCC-equipped for speed, direction, and lighting
- dual-mode NMRA-compliant decoder with 8-pin plug for DCC or DC operation
- flywheel drive
- idler gear box
- die-cast frame, boiler, and cab
- machined, blackened wheels
- additional die-cast detail parts
- three stack styles (cap, Rushton, tapered), and three fuel loads (wood, coal, oil) included with each model
- E-Z Mate® Mark II couplers



PAINTED, UNLETTERED - BLACK (1920s Steel Cab & Foot Board Pilot) Item No. 28321



PAINTED, UNLETTERED - BLACK with RED WINDOWS and WHITE STRIPES (1920s Wood Cab & Foot Board Pilot) Item No. 28322



PAINTED, UNLETTERED - RUSSIA IRON with RED WINDOWS & SILVER TRIM

(1920s Steel Cab & Road Pilot) Item No. 28323



PAINTED, UNLETTERED - BLACK with GRAPHITE SMOKE & FIRE BOX

(1930s – 1940s Wood Cab & Road Pilot) Item No. 28324



PAINTED, UNLETTERED - BLACK with RED WINDOWS & SILVER TRIM

(1930s – 1940s Steel Cab & Foot Board Pilot) Item No. 28325





PAINTED, UNLETTERED - BLACK with RED WINDOWS & WHITE PINSTRIPES (1930s – 1940s Steel Cab & Foot Board Pilot)

930s – 1940s Steel Cab & Foot Board Pilot, Item No. 28326

ALL PRODUCTS ON THESE PAGES EQUIPPED WITH BODY-MOUNTED E-Z MATE® MARK II COUPLERS

Porter 0-4-2 Steam Locomotive

((((SOUND))))

ALL PRODUCTS ON THESE PAGES

Performs best on 18" radius curves or greater.

Suggested price: \$300.00 each

The 0-4-2's larger fuel bunker and trailing truck allowed it to travel longer distances than its "little brother," the Porter 0-4-0. They were put to work on plantation, logging, and construction roads. Bachmann is pleased to offer this popular narrow gauge steam locomotive with many premium features, including an NMRA-compliant decoder and *Soundtraxx® Tsunami®* sound technology so you can enjoy every authentic whistle, bell, chuff, and much more in realistic high-quality 16-bit sound.

Features include: • DCC sound-equipped

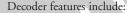
- dual-mode NMRA-compliant decoder
 precision can motor
- operating LED headlight
- die-cast boiler and frame
- completely hidden drive train
- choice of three smokestacks
- separate metal detail parts, including bell, whistle, and handrail
- separate Porter Company builder's plate
- detailed cab interior
- die-cast finescale drivers
- metal valve guides
- main axles with ball bearings
- E-Z Mate® Mark II couplers



PAINTED, UNLETTERED - BLACK with MAROON & GOLD Item No. 28202



TIOGA LUMBER CO. #3 Item No. 28204



- authentic sound effects uniquely appropriate to each model
- three whistles to choose from in each model
- real-time whistle for creating authentic signals
- high-quality 16-bit digital sound
- advanced motor control features, including load compensation and silent drive to provide smooth, quiet operation
- supports all recognized programming methods



PAINTED, UNLETTERED - MAROON Item No. 28201



PAINTED, UNLETTERED - BLACK with WHITE PINSTRIPES Item No. 28203



CLEAR LAKE LUMBER CO. #2 Item No. 28205

Porter 0-4-2 Steam Locomotive

ON BOARD

Performs best on 18" radius curves or greater.

Suggested price: \$165.00 each

The 0-4-2's larger fuel bunker and trailing truck allowed it to travel longer distances than its "little brother," the Porter 0-4-0. They were put to work on plantation, logging, and construction roads. Bachmann is pleased to offer this popular narrow gauge steam locomotive with many premium features, including an NMRA-compliant decoder.

- DCC-equipped for speed, direction, and lighting
- dual-mode NMRA-compliant decoder
- precision can motor
- operating LED headlight
- die-cast boiler and frame
- completely hidden drive train
- choice of three smokestacks
- separate metal detail parts, including bell, whistle, and handrail
- separate Porter Company builder's plate
- detailed cab interior
- die-cast finescale drivers
- metal valve guides
- main axles with ball bearings
- E-Z Mate® Mark II couplers



PAINTED, UNLETTERED - MAROON Item No. 28260



GREENBRIER & BIG RUN LUMBER CO. Item No. 28257



TIOGA LUMBER CO. #2
Item No. 28259



PAINTED, UNLETTERED – BLACK with MAROON & GOLD Item No. 28261





PAINTED, UNLETTERED - BLACK Item No. 28299

Porter 0-4-0 **Steam Locomotive**

Performs best on 18" radius curves or greater.

Suggested price: \$300.00 each



With a simple, compact design perfectly suited for sharp curves and rough track, the prototype of this 8-ton "teapot with character" hissed and puffed its way through the light branchlines and industrial railroads of the steam era. Bachmann is pleased to offer this popular narrow gauge steam locomotive with many premium features, including an NMRA-compliant decoder and Soundtraxx® Tsunami® sound technology that allows you to enjoy every authentic whistle, bell, chuff, and much more in realistic high-quality 16-bit sound.

Features include:

- DCC sound-equipped
- dual-mode NMRA-compliant decoder
- precision can motor
- constant lighting LED headlight
- operating cab windows
- die-cast boiler and frame
- completely hidden drive train
- choice of three smokestacks
- separate metal detail parts, including bell, whistle, and handrail
- separate Porter Company builder's plate
- detailed cab interior with coal bunker
- die-cast finescale drivers
- metal valve guides
- main axles with ball bearings
- E-Z Mate® Mark II couplers

Decoder features include:

- authentic sound effects uniquely appropriate to each model
- three whistles to choose from in each model
- real-time whistle for creating authentic signals
- high-quality 16-bit digital sound
- advanced motor control features, including load compensation and silent drive to provide smooth, quiet operation
- supports all recognized programming methods



PAINTED, UNLETTERED with VERTICAL CAB PANEL Item No. 28058



PAINTED, UNLETTERED with HORIZONTAL CAB PANEL Item No. 28059

Porter 0-4-0 Steam Locomotive

Performs best on 18" radius curves or greater.

Suggested price: \$165.00 each



With a simple, compact design perfectly suited for sharp curves and rough track, the prototype of this 8-ton "teapot with character" hissed and puffed its way through the light branchlines and industrial railroads of the steam era. Bachmann is pleased to offer this popular narrow gauge locomotive with many premium features, including an NMRA-compliant decoder.

- DCC-equipped for speed, direction, and lighting
- dual-mode NMRA-compliant decoder
- precision can motor
- constant lighting LED headlight
- operating cab windows
- die-cast boiler and frame
- completely hidden drive train
- choice of three smokestacks
- separate metal detail parts, including bell, whistle, and handrail

- separate Porter Company builder's plate
- detailed cab interior with coal bunker
- die-cast finescale drivers
- metal valve guides
- main axles with ball bearings
- *E-Z Mate*[®] Mark II couplers



PAINTED, UNLETTERED with VERTICAL CAB PANEL Item No. 28098



PAINTED, UNLETTERED with HORIZONTAL CAB PANEL Item No. 28099

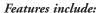
🎏 🦠 SOUND ON BOARD 💨 🔊

28-Ton Two-Truck Climax

Performs best on 18" radius curves or greater.

Suggested price: \$499.00 each

In the late 1800s, the Climax Locomotive Works paved the way for geared locomotive development with innovative designs and improvements to existing technology. One such offering was the 28-Ton Two-Truck Climax. With a horizontal boiler, this version of the Class B Climax offered more power and efficiency than its T-boiler predecessors. The successful 28-Tonner was produced until 1904 and continued in scattered service into the early 1950s.



- DCC sound-equipped
- dual-mode NMRA-compliant decoder for DCC or DC operation
- precision motor
- prototypical center gearbox distributes power to two truck gearboxes
- three cab styles per prototype (double-panel wood; single-panel wood; or steel cab with modern headlights, generator, and air pump)
- die-cast frame, cab, and boiler
- wood, coal, and oil load included with all roadnames

Decoder features include:

- authentic sound effects uniquely appropriate to each model
- three whistles to choose from in each model
- real-time whistle for creating authentic signals
- high quality 16-bit digital sound
- advanced motor control features, including load compensation and silent drive to provide smooth, quiet operation
- supports all recognized programming methods



ALL PRODUCTS ON THESE PAGES EQUIPPED WITH BODY-MOUNTED *E-Z MATE*® MARK II COUPLERS





PAINTED, UNLETTERED - SINGLE PANEL WOOD CAB (black with red & white trim)

k with red & white trii Item No. 28601



PAINTED, UNLETTERED - STEEL CAB (black with red & white trim)

Item No. 28602



PAINTED, UNLETTERED - TWO PANEL WOOD CAB
(black with white trim)
Item No. 28603





DENVER & RIO GRANDE WESTERN™ #136 Item No. 25242

Narrow Gauge 2-6-0 Steam Locomotive and Tender

Performs best on 18" radius curves or greater.

Suggested price: \$180.00 each

Features include:

- operating headlight
- completely hidden drive train
- see-through clearance under boiler
- precision motor (with hardened carbon brushes)
- numerous metal detail parts
- finescale pilot
- sprung center axle for superior tracking performance and electrical pickup
- short-coupled tender with coal load



PAINTED, UNLETTERED – BUMBLE BEE Item No. 25249





Closed Streetcar (with headlights and lighted interior)

Performs best on 15" radius curves or greater.

Suggested price: \$85.00 each





CHRISTMAS Item No. 25127



UNITED TRACTION Item No. 25128

Railbus & Trailer

Performs best on 18" radius curves or greater.

Suggested price: \$275.00 each



Standard gauge railbuses were produced by many manufacturers, but narrow gauge versions, though offered, were rarely seen. This inspired us to follow through on a 30-inch model that never made it past the drawing board. We're pleased to bring this design to life with models of "what might have been."

Features include:

- DCC-equipped for speed, direction, and lighting
- dual-mode NMRA-compliant decoder with 8-pin plug
- prototypical four-wheel drive
- hidden precision motor
- hidden flywheel
- scale-speed gearing
- paint schemes based on period styles
- removable roof
- full interior with seats, stove, operator's controls, gauges, gearshift, and pedals
- painted engineer figure
- LED interior lights and operating LED marker lights (railbus and trailer)
- designed for aftermarket sound installation
- E-Z Mate® Mark II couplers





GREENBRIER & BIG RUN LUMBER CO.

Item No. 28457



POCAHONTAS LUMBER CO. Item No. 28460



MIDWEST QUARRY & MINING CO. Item No. 28461



COLORADO MINING CO. Item No. 28462



LITTLE RIVER LOGGING CO.

Item No. 28463



PAINTED, UNLETTERED SILVER & BLACK Item No. 28499



BODY-MOUNTED E-Z MATE® MARK II COUPLERS



Two-Door Baggage Car (with lighted interior)

Suggested price: \$65.00 each



UNLETTERED - BURGUNDY & BLACK Item No. 26498



UNLETTERED - OLIVE Item No. 26499

Combine Car (with lighted interior)

Suggested price: \$65.00



UNLETTERED - BURGUNDY & BLACK Item No. 26198



Jackson & Sharp Coach (with lighted interior)

Suggested price: \$55.00 each

Features include:

- removable roof
- track powered lighting
- full, painted interior





UNLETTERED - BURGUNDY & BLACK Item No. 26398

Observation Car (with lighted interior)

Suggested price: \$65.00 each



UNLETTERED - BURGUNDY & BLACK Item No. 26298



UNLETTERED - OLIVE Item No. 26299

Billboard Reefer

Suggested price: \$69.00 each



DAIRYMEN'S LEAGUE

(O scale model shown for illustrative purposes) Item No. 27401



A. C. DOLE & SON DAIRY

(O scale model shown for illustrative purposes) Item No. 27402



(not shown) Item No. 27403



RIVERSIDE MILK DAIRY

(O scale model shown for illustrative purposes) Item No. 27404



Reefer

Suggested price: \$60.00



PENNSYLVANIA UNION LINE Item No. 27464

Stock Car

Suggested price: \$45.00





PAINTED, UNLETTERED Item No. 27599

Box Car

Suggested price: \$45.00 each



BACHMANN 175th ANNIVERSARY Item No. 27017



CHRISTMAS FRUITCAKE CAR Item No. 27044

2-Bay Steel Hopper (two per box)

Suggested price: \$105.00



PAINTED, UNLETTERED - OXIDE RED (two per box) Item No. 27999

Ventilated Box Car

Suggested price: \$60.00 each



DENVER & RIO GRANDE WESTERN™ Item No. 27618



CHESAPEAKE & DELAWARE Item No. 27635



LAWNDALE Item No. 27636



BIG SANDY & CUMBERLAND Item No. 27637



ATLANTIC & DANVILLE Item No. 27638



PAINTED, UNLETTERED Item No. 27699



ALL PRODUCTS ON THESE PAGES EQUIPPED WITH BODY-MOUNTED E-Z MATE® MARK II COUPLERS

Flat Car

Suggested price: \$40.00 each



DENVER & RIO GRANDE WESTERN™ Item No. 27318



BLACK - DATA ONLY Item No. 27398



COLORADO & SOUTHERN Item No. 27323



PAINTED, UNLETTERED Item No. 27399

Tank Car

Suggested price: \$48.00 each





PAINTED, UNLETTERED - OXIDE RED Item No. 27197

PAINTED, UNLETTERED - SILVER Item No. 27198



PAINTED, UNLETTERED - BLACK Item No. 27199

Gondola

Suggested price: \$40.00



DENVER & RIO GRANDE WESTERN™ Item No. 27218

High-Side Gondola (with coal load)

Suggested price: \$45.00 each



DENVER & RIO GRANDE WESTERN™ Item No. 27818



COLORADO & SOUTHERN Item No. 27823



PAINTED, UNLETTERED – BROWN Item No. 27899



Have a question? You can "Ask the Bach-Man" on our message board at www.bachmanntrains.com!



ALL PRODUCTS ON THESE PAGES EQUIPPED WITH BODY-MOUNTED E-Z MATE® MARK II COUPLERS

ROLLING STOCK

Logging and Mining Cars (three cars per box)

These cars feature die-cast frames and are packed three to a box.





SKELETON LOG CARS with RESIN LOGS (three cars per box) Item No. 27391 • Suggested price: \$115.00



WOOD SIDE-DUMP CARS (three cars per box) Item No. 29801 • Suggested price: \$95.00



V-DUMP CARS (three cars per box) Item No. 29802 • Suggested price: \$95.00

Pulpwood Car (with cast resin load)

Suggested price: \$70.00 each





GREENBRIER & BIG RUN LUMBER CO. Item No. 26857



LITTLE RIVER LOGGING CO. Item No. 26863



CAROLINA PULPWOOD & PAPER CO. Item No. 26878



Camp Cars

Suggested price: \$60.00 each

A successful logging operation needs its crew and equipment to be in top condition, and our camp cars deliver the supplies and services to keep your backwoods line running smoothly. All feature metal wheels and arch bar trucks.





SAW FILER'S CAR
Item No. 26994

MAINTENANCE-OF-WAY CAR Item No. 26995

DINING CAR Item No. 26996





COMMISSARY CAR Item No. 26997

BUNK CAR Item No. 26998

Caboose (with lighted interior)

Suggested price: \$60.00 each



BODY-MOUNTED E-Z MATE® MARK II COUPLERS





MIDWEST QUARRY & MINING COMPANY #7 Item No. 27761



COLORADO MINING #3 Item No. 27762

Wood Side-Door Caboose (with lighted interior)

Suggested price: \$80.00 each





SANDY RIVER & RANGELEY LAKE Item No. 26777



PAINTED, UNLETTERED - CABOOSE RED Item No. 26796



PAINTED, UNLETTERED - OXIDE BROWN Item No. 26797



PAINTED, UNLETTERED - OXIDE RED Item No. 26798



PAINTED, UNLETTERED - YELLOW & BLACK Item No. 26799



Complete Trucks with Wheels



ARCH BAR FREIGHT TRUCKS Item No. 29901 Suggested price: \$17.00 per pair



DIE-CAST PASSENGER TRUCKS Item No. 29902 Suggested price: \$17.00 per pair



LONG WHEELBASE ARCH BAR FREIGHT TRUCKS Item No. 29903 Suggested price: \$20.00 per pair



LOW FRAME 4'1"

ARCH BAR FREIGHT TRUCKS

Item No. 29904

Suggested price: \$20.00 per pair



VULCAN FREIGHT TRUCKSItem No. 29905
Suggested price: \$17.00 per pair

Accessories



FREIGHT CAR UNDERFRAME - BLACK (3 per pack)
Item No. 29906 • Suggested price: \$25.00



FREIGHT CAR UNDERFRAME - OXIDE RED (3 per pack)
Item No. 29907 • Suggested price: \$25.00



(non-operating; 1 per box)
Item No. 27301 • Suggested price: \$38.00



2-6-0 PILOTS with OPERATING MAGNETIC COUPLERS

(2 per pack)
Item No. 29908 • Suggested price: \$16.00



RESIN PULPWOOD LOAD(1 per pack)
Item No. 29910 • Suggested price: \$39.00

1:20.3 55-Ton Three-Truck Shay

Performs best on 8' diameter curves or greater.

Suggested price: \$1500.00 each

Inspired by a classic Lima steel cab design (circa 1908 – 1915), this Shay was created through extensive research and our continued commitment to 1:20.3 finescale railroading.

Features include:

- DCC sound-equipped
- die-cast construction, including die-cast gear boxes
- all-wheel drive
- steel cab with detailed interior
- numerous detail parts
- operating headlight and backup light
- operating smoke unit
- three-position polarity switch for conformance to NMRA standards or large scale model railroading practices, and a center/off position





LITTLE RIVER LUMBER CO. #2147 Item No. 82697



WEST SIDE LUMBER CO. #4
Item No. 82698

Decoder features include:

- authentic sound effects uniquely appropriate to each model
- three whistles to choose from in each model
- real-time whistle for creating authentic signals
- high-quality 16-bit digital sound
- advanced motor control features, including load compensation and silent drive to provide smooth, quiet operation
- supports all recognized programming methods



PAINTED, UNLETTERED - BLACK with RED & WHITE TRIM Item No. 82699

SCALE

1:20.3 Scale 55-Ton Three-Truck Shay

Performs best on 8' diameter curves or greater.

Suggested price: \$1300.00 each

Inspired by a classic Lima steel cab design (circa 1908 - 1915), this Shay was created through extensive research and our continued commitment to 1:20.3 finescale railroading.

Features include:

- DCC ready
- die-cast construction, including die-cast gear boxes
- · all-wheel drive
- steel cab with detailed interior
- numerous detail parts
- operating headlight and backup light
- operating smoke unit
- three-position polarity switch for conformance to NMRA standards or large scale model railroading practices, and a center/off position



Suggested price: \$330.00

We're happy to offer new technology for an old favorite in the *Spectrum*® line with backward-compatible *Shay Power Trucks*. Die-cast power blocks and improved pickup make this a "must have" item for Large Scale Shay modelers and kitbashers.



SHAY POWER TRUCKS – 1 PAIR (with die-cast power blocks) Item No. 88999



OREGON LUMBER COMPANY #110 Item No. 82494



MEADOW RIVER LUMBER COMPANY #7 Item No. 82496



PAINTED, UNLETTERED – BLACK with RED & WHITE TRIM Item No. 82498



PAINTED, UNLETTERED – BLACK Item No. 82499

1:20.3 Two-Truck Climax Locomotive

Performs best on 4' diameter curves or greater.

Suggested price: \$1500.00 each



The Class "B" two-truck locomotive, introduced by Climax in 1893, featured a horizontal boiler with slanted cylinders. The new design was an instant success and quickly became Climax's most popular model, remaining so throughout the company's history. Bachmann is proud to present this Climax model with *Sounndtraxx*® *Tsunami*® sound technology that allows you to enjoy every authentic whistle, bell, chuff, and much more in realistic high-quality 16-bit sound.

Features include:

- DCC sound-equipped
- nonproprietary plug-and-play electronics interface to accommodate the control system of your choice, including DC, NMRA DCC, and radio control/battery operation
- choose track or battery power pickup, operation according to NMRA or Large Scale railroading practices, motor power on/off, and DCC or DC operation of cab lights, firebox flicker, and ash pan glow with a center "off" position
- switch behind the smoke box door with center "off" position to choose either DCC or DC operation of the smoke unit
- optical sensors in the locomotive that give you the option of adjusting the timing and count of steam chuffs
- realistic firebox flicker and ash pan glow
- electrical pickup on all wheels
- precision-balanced can motor

- super-detailed power trucks with accurate sideframes, brake beams, brake hangers, brake shoes, and distinctive Climax spoked drivers
- die-cast metal I beam frames and motor mounts
- prototypically correct operating Johnson bar and inside Stephenson valve gear
- constant lighting of the LED headlight and cab light
- numerous prototype details including blackened metal handrails and coupler lift bars; air pump; accurately scaled sand lines and additional piping; brass bell, pop valves, and whistle; electric generator; and scale rivet detail
- choice of three smokestack styles
- locomotive cab with operating doors, windows and roof hatch, authentically detailed with globe valves, water sight glass, gauges, throttle, air brake stand, reversing (Johnson) bar, and piping
- choice of coal or oil fuel load



Item No. 86093

Decoder features include:

- authentic sound effects uniquely appropriate to each model
- three whistles to choose from in each model
- real-time whistle for creating authentic signals
- high-quality 16-bit digital sound
- advanced motor control features, including load compensation and silent drive to provide smooth, quiet operation
- supports all recognized programming methods



ELK RIVER COAL & LUMBER CO. #4 Item No. 86094

1:20.3 Two-Truck Climax Locomotive (continued)






CLIMAX #3 (demonstrator)
Item No. 86095



BAYSIDE LUMBER CO. #4
Item No. 86096





PAINTED, UNLETTERED – BLACK with RED WINDOWS, WHITE PINSTRIPING, & WHITE RUNNING BOARDS Item No. 86098

1:20.3 Two-Truck Climax Locomotive

Performs best on 4' diameter curves or greater.

Suggested price: \$1350.00 each

The Class "B" two-truck locomotive, introduced by Climax in 1893, featured a horizontal boiler with slanted cylinders. The new design was an instant success and quickly became Climax's most popular model, remaining so throughout the company's history.

Features include:

- ready for decoder installation of your choice
- nonproprietary plug-and-play electronics interface to accommodate the control system of your choice, including DC, NMRA DCC, and radio control/battery operation
- choose track or battery power pickup, operation according to NMRA or Large Scale railroading practices, motor power on/off, and DCC or DC operation of cab lights, firebox flicker, and ash pan glow with a center "off" position
- switch behind the smoke box door with center "off" position to choose either DCC or DC operation of the smoke unit
- optical sensors in the locomotive that give you the option of adjusting the timing and count of steam chuffs
- realistic firebox flicker and ash pan glow
- electrical pickup on all wheels
- precision-balanced can motor

- super-detailed power trucks with accurate sideframes, brake beams, brake hangers, brake shoes, and distinctive Climax spoked drivers
- die-cast metal I beam frames and motor mounts
- prototypically correct operating Johnson bar and inside Stephenson valve gear
- constant lighting of the LED headlight and cab light
- numerous prototype details including blackened metal handrails and coupler lift bars; air pump; accurately scaled sand lines and additional piping; brass bell, pop valves, and whistle; electric generator; and scale rivet detail
- choice of three smokestack styles
- locomotive cab with operating doors, windows and roof hatch, authentically detailed with globe valves, water sight glass, gauges, throttle, air brake stand, reversing (Johnson) bar, and piping
- choice of coal or oil fuel load



CLEAR LAKE LUMBER CO. #6
Item No. 85093



ELK RIVER COAL & LUMBER CO. #3
Item No. 85094

1:20.3 Two-Truck Climax Locomotive (continued)







BAYSIDE LUMBER CO. #3 Item No. 85096



PAINTED, UNLETTERED – BLACK with WHITE RUNNING BOARD STRIPING Item No. 85097



1:20.3 Baldwin 2-6-6-2 Articulated Saddle Tank Locomotive


Performs best on 8' diameter curves or greater.

Suggested price: \$1425.00 each

The 1920s marked the end of a logging push in the northwestern United States, where lumber companies needed more powerful engines to efficiently handle greater load capacities and quicker turnaround times demanded by the ever-increasing distances from the logging camps to the sawmills. In 1928, Biles Coleman Lumber Company approached the Baldwin Locomotive Works with a request for a narrow gauge 2-6-6-2 capable of handling operations on a recently developed twenty mile logging line. Baldwin responded with a scaled down version of an existing standard gauge design, which was promptly approved by Biles Coleman. Unfortunately, the Great Depression intervened and Biles-Coleman never placed an order with Baldwin. After more than 80 years, we're finishing the job with this exquisite model.

Features include:

- nonproprietary plug-and-play electronics interface to accommodate the control system of your choice, including DC, NMRA DCC, and radio control/battery operation
- two custom wound motors with flywheels
- two idler gear boxes
- prototypical equalized chassis under both power assemblies
- all-wheel driver pickup
- die-cast scale knuckle couplers, front and rear
- constant lighting of LED headlight, cab light, and rear light
- easy access to four switches in boiler to choose track or battery power pickup, operation according to NMRA or large scale model railroading practices, motor power on/off with or without lights, and center "off" position for DCC or DC operation of cab light and firebox flicker
- switch behind smokebox door with center "off" position for DCC or DC operation of smoke unit
- die-cast offset shank couplers also included for use with other popular brands of narrow gauge couplers



1:20.3 Baldwin 2-6-6-2 Articulated Saddle Tank Locomotive (continued)





WVP&P.CO

OREGON LUMBER CO. Item No. 82896



PAINTED, UNLETTERED - BLACK Item No. 82898



PAINTED, UNLETTERED - BLACK with RED WINDOWS & WHITE STRIPES $$\operatorname{Item}$ No. 82899

1:20.3 Large Scale K-27 Steam Locomotive

Performs best on 8' diameter curves or greater.

Suggested price: \$1650.00 each

As the 19th century came to a close, the older, smaller engines of the Denver & Rio Grande's narrow gauge railroad struggled to haul freight and passenger traffic over the line's steep grades and tight curves. After soliciting design specifications from several builders for a locomotive able to handle at least twice the tonnage of the engines previously in use, the railroad selected Baldwin Design Specification W4213, later known as the K-27. A total of fifteen K-27s were ordered and assigned road numbers 450 to 464, with numerous modifications made throughout the course of their many years of operation. Honoring Baldwin's innovative design, we're proud to present these *Spectrum*® K-27 locomotives, each with details, paint scheme, cab, and tender shell specific to an individual road number at a certain time in its service career.

Features include:

- fully equalized locomotive suspension as on the prototype, including individually sprung drivers, trailing truck, and floating gear box
- nonproprietary plug-and-play electronics interface to accommodate DC, NMRA DCC, and remote control/battery operation
- motor with ball bearings and brass machined flywheel
- complete die-cast frame and chassis with numerous die-cast parts throughout
- heavy-duty plugs and wiring
- optical sensors in cylinders for sound synchronization

- constant lighting for LED front and rear headlights and marker lights
- three-position switches with center "off" position for DCC or DC operation of smoke unit, cab light, and firebox
- all-wheel driver and tender pickup
- three switches in tender to choose track or battery power pickup, operation according to NMRA or Large Scale model railroading practices, and motor power on/off with or without lights
- room available for aftermarket sound installation
- complete brake rigging and shoes
- prototypical detailing throughout
- body-mounted die-cast scale knuckle couplers (longer coupler shanks included for use on tight radii); offset shank couplers also included



RIO GRANDETM #463 - FLYING GRANDE VERSION (1940s - 1950s)

Item No. 83095



RIO GRANDE SOUTHERN #455 - SUNRISE HERALD Item No. 83096

1:20.3 Large Scale K-27 Steam Locomotive (continued)



DENVER & RIO GRANDE WESTERN™ #455 Item No. 83097



PAINTED, UNLETTERED - BLACK with GREEN BOILER $$\operatorname{Item}$$ No. 83098



PAINTED, UNLETTERED - BLACK Item No. 83099



1:20.3 Baldwin 2-4-4 Forney Locomotive

Performs best on 8' diameter curves or greater.

Suggested price: \$1250.00 each

Matthias Forney's locomotive was designed to power elevated and surface commuter railroads in America's rapidly growing cities. It was very successful in this role but its success seemed short-lived due to the electrification of these rail lines. The unique design of Forney's locomotive enabled it to live on and made it an ideal form of motive power on railroads hauling stone in quarries, pulling log trains, and harvesting rubber on plantations as far away as Brazil. Bachmann continues this tradition by bringing you a revolutionary design from the past and updating it with exciting new engineering features from the present.

Features include:

- nonproprietary plug-and-play electronics interface to accommodate the control system of your choice, including DC, NMRA DCC, and radio control/battery operation
- custom wound motor with flywheel
- heavy-duty driver and trailing truck electrical pickup
- exclusive truck locking mechanisms for multiple radii curve operation
- LED headlight and cab lighting
- highly detailed cab interiors featuring sliding windows and operating doors
- die-cast scale knuckle couplers front and rear

- switch behind smokebox door with center "off" position for DCC or DC operation of smoke unit
- moveable ash pan grates with authentic ash pan "glow"
- glowing firebox (load compensated)
- blackened die-cast metal running gear featuring optical sensors for aftermarket sound synchronization
- hand-tooled coal load
- brass bell with bell chord
- numerous die-cast detail parts including pop valves, whistle, and piping
- easy access to electronics in coal bunker



OUTSIDE FRAME SANDY RIVER & RANGELEY LAKE #12 Item No. 80996



INSIDE FRAME SANDY RIVER & RANGELEY LAKE #11 Item No. 80997

1:20.3 Baldwin 2-4-4 Forney Locomotive (continued)



OUTSIDE FRAME
PAINTED, UNLETTERED - BLACK
Item No. 80998



INSIDE FRAME
PAINTED, UNLETTERED - BLACK
Item No. 80999



1:20.3 Scale Narrow Gauge 4-4-0 American Steam Locomotive

Performs best on 8' diameter curves or greater.

Suggested price: \$995.00 each

The 1876 Centennial Exhibition, which marked the 100th anniversary of our Nation's birth, was a showcase of the American spirit in industry and culture. Several locomotive manufacturers supplied motive power for the Exhibition's 3.5 mile passenger railroad, but a Baldwin 4-4-0 was the standout performer.

The Baldwin 4-4-0 went on to play a key role in the development and growth of U.S. narrow gauge railroads, and then served lines throughout the world. This style of locomotive was used more than any other in nearly every variety of service throughout the United States.



- LED headlight
- polarity selector switch for operation according to NMRA standards or large scale model railroading practice
- smoke generator with on-off switch
- load-synchronized LEDs in firebox and ashpan for realistic fire glow
- precision can motor
- metal frame
- complete backhead detail

- fully operational Stephenson valve gear with operating piston valves, Johnson bar and linkage
- numerous separate detail parts
- metal handrails and piping
- prototypical, sprung axle bearings
- chemically blackened, machined metal wheels
- scale coupler pockets





PAINTED, UNLETTERED – LAKE & RUSSIA IRON



1:20.3 Scale Narrow Gauge 0-4-0 Side Tank Porter

Performs best on 4' diameter curves or greater.

Suggested price: \$325.00 each

Representing a stock model right off the pages of an H.K. Porter catalog, this side tank locomotive was commonly used in a variety of switching and industrial applications. Our 1:20.3 0-4-0 Side Tank Porter offers your railroad a tank configuration option to meet the needs of your growing industry.

Features include:

- DCC ready
- operating headlight
- smoke generator with on/off switch
- prototypical cab style
- full backhead detail
- heavy-duty can motor
- hidden gear box
- metal connecting rods and main rods
- three-position polarity switch for conformance to NMRA standards or large scale model railroading practices, and a center/off position



COLORADO MINING COMPANY

Item No. 82596



MIDWEST QUARRY & MINING CO. Item No. 82597



PAINTED, UNLETTERED – BLACK with RED & WHITE TRIM Item No. 82598



PAINTED, UNLETTERED – BLACK Item No. 82599



1:20.3 Scale Narrow Gauge Rail Truck

Performs best on 4' diameter curves or greater.

Suggested price: \$400.00 each

Along with the financial devastation of the Great Depression, the Rio Grande Southern faced natural disaster as well when a mudslide cut the railroad into two pieces. A divided line severely reduced rail traffic, and the struggle to remain financially solvent in the face of these difficulties inspired the RGS to develop Motor Car #1, a cost-effective solution to severely reduced passenger and freight traffic. Based on the replica of Rio Grande Southern Motor #1 that resides in Colorado's Ridgeway Railroad Museum, our large scale *Rail Truck* brings whimsy and realism to narrow gauge modeling.

Features include:

- DCC ready
- powered by realistic drive-shaft
- die-cast frame, bed, and hood
- LED headlights and rear marker light
- full interior with seats and instrument panel



PAINTED, UNLETTERED – BLACK Item No. 82396



PAINTED, UNLETTERED – GREEN & BLACK Item No. 82398



RIO GRANDE SOUTHERN #1 Item No. 82399




PAINTED, UNLETTERED – RED & BLACK Item No. 82394



PAINTED, UNLETTERED – SILVER & BLACK Item No. 82395



PAINTED, UNLETTERED – YELLOW & BLACK Item No. 82397



1:20.3 Narrow Gauge Rolling Stock

Low-Side Gondola (with opening side doors)

Performs best on 8' diameter curves or greater.

Suggested price: \$180.00 each



PACIFIC COAST Item No. 88296



FLORENCE & CRIPPLE CREEK Item No. 88297



PAINTED, UNLETTERED - OXIDE RED Item No. 88298



PAINTED, UNLETTERED - BROWN Item No. 88299

Flat Car

Performs best on 8' diameter curves or greater.

Suggested price: \$120.00



PAINTED, UNLETTERED - BLACK Item No. 88399

Box Car

Performs best on 8' diameter curves or greater.

Suggested price: \$225.00 each



SOUTHERN PACIFIC™ Item No. 88096



PACIFIC COAST Item No. 88098

Box Car with Murphy Roof

Performs best on 8' diameter curves or greater.

Suggested price: \$230.00 each





COLORADO & SOUTHERN Item No. 88695



DENVER & RIO GRANDE WESTERN™ Item No. 88696



FLORENCE & CRIPPLE CREEK Item No. 88697



PAINTED, DATA ONLY - OXIDE RED Item No. 88698



PAINTED, DATA ONLY - OXIDE BROWN Item No. 88699

Frameless Tank Car

Performs best on 8' diameter curves or greater.

Suggested price: \$265.00 each









PAINTED, UNLETTERED - SILVER Item No. 88498



PAINTED, UNLETTERED - OXIDE RED Item No. 88499



Have a question? You can "Ask the Bach-Man" on our message board at www.bachmanntrains.com!



Framed Tank Car

Performs best on 8' diameter curves or greater.

Suggested price: \$240.00 each



WHITE PASS & YUKON #59 Item No. 88195



UTLX #13168 Item No. 88196



PAINTED, UNLETTERED - BLACK Item No. 88197



PAINTED, UNLETTERED - SILVER Item No. 88198



PAINTED, UNLETTERED - OXIDE RED Item No. 88199



Long Caboose

Performs best on 8' diameter curves or greater.

Suggested price: \$325.00 each

We believe every train needs a caboose, and the remarkable detailing of our 1:20.3 Long Caboose makes it the perfect complement to any narrow gauge consist.

Features include:

- · designed to operate on DC, DCC, or battery power layouts
- 8-pin socket for standard DCC decoder
- operating cupola windows (cupola style per prototype)
- removable roof
- lighted and detailed interior with bunks, seats, stove, piping, and simulated kerosene lamps
- blackened brass ladders
- die-cast caboose trucks with operating leaf springs
- metal wheels
- die-cast scale knuckle couplers (body-mounted coupler pockets for wide radius use only)
- offset shank couplers also included for use with other popular brands of narrow gauge couplers (1:22.5)
- two underside switches to choose battery, DC, or DCC operation and activation of table lights, marker lights, or both with center "off" position



DENVER & RIO GRANDE WESTERN™ #0505 Item No. 88795




with SINGLE WINDOW CUPOLA
Item No. 88796



PAINTED, UNLETTERED OXIDE BROWN Item No. 88798



RIO GRANDE™
"FLYING GRANDE"
Item No. 88797



PAINTED, UNLETTERED OXIDE RED Item No. 88799

ACCESSORIES

1:20.3 Scale Accessories



STRAIGHT SHANK COUPLERS
(3 pairs per card)
Item No. 88011 • Suggested price: \$30.00



OFFSET SHANK COUPLERS
(3 pairs per card)
Item No. 88012 • Suggested price: \$30.00



COUPLER POCKETS with SCREWS
(4 pairs per card)
Item No. 88013 • Suggested price: \$8.00



K-27 SNOW PLOW with COUPLER & MOUNTING BRACKET Item No. 88014 • Suggested price: \$28.00



K-27 SWITCHER PILOT Item No. 88015 • Suggested price: \$23.00



K-27 ROAD PILOT Item No. 88016 • Suggested price: \$23.00



K-27 DOGHOUSE with INTERIOR Item No. 88017 • Suggested price: \$26.00



1:20.3 FINESCALE 32.5mm WHEEL SETS(4 per card)
Item No. 88071 • \$32.00



(2 per card) Item No. 88072 • \$79.00

Shay Power Trucks with Die-Cast Power Blocks

Suggested price: \$330.00

We're happy to offer new technology for an old favorite in the *Spectrum*[®] line with backward-compatible *Shay Power Trucks*. Die-cast power blocks and improved pickup make this a "must have" item for Large Scale Shay modelers and kitbashers.



SHAY POWER TRUCKS – 1 PAIR (with die-cast power blocks) Item No. 88999

NATIONAL SALES OFFICE

1400 East Erie Avenue Philadelphia, PA 19124 USA Telephone: 215-533-1600 Fax: 215-744-4699 www.bachmanntrains.com

UNITED KINGDOM

Bachmann Europe PLC.
Moat Way, Barwell
Leicestershire LE9 8EY
United Kingdom
Telephone: 44-1455-841756
Fax: 44-1455-841787
www.bachmann.co.uk



Bachmann Europe PLC.
Niederlassung Deutschland
Am Umspannwerk 5
D-90518 Altdorf Bei Nürnberg
Germany
Telephone: 49-9187-9722-0

Fax: 49-9187-9722-22 www.liliput.de



We strive to provide accurate information, but production issues sometimes occur that may alter the features of a particular item. Therefore, final product or pricing may vary from the information presented on these pages.

Thousands of Parts, in All Scales, Now Available Online

To order Bachmann parts from our Online Parts Catalog, visit the Parts & Service section of www.bachmanntrains.com and click on the "Order Parts" image. You can also contact the Parts Team at parts@bachmanntrains.com or call 1-800-356-3910 (within the United States) for more information.

If your Bachmann train product should need service, please contact our service department.

SERVICE DEPARTMENT

Bachmann Industries, Inc. 1400 East Erie Avenue Philadelphia, Pennsylvania 19124

1-800-356-3910 service@bachmanntrains.com



Have a question? You can "Ask the Bach-Man" on our message board at www.bachmanntrains.com!